

The Free Internet Journal for Organic Chemistry

Review

Archive for Organic Chemistry

Arkivoc 2020, part vii, 158-179

Transition metal-guanidine complexes as catalysts in organic reactions. Recent developments

Iratxe Barbolla, Nuria Sotomayor*, and Esther Lete*

Departamento de Química Orgánica II, Facultad de Ciencia y Tecnología, Universidad del País Vasco / Euskal Herriko Unibertsitatea UPV/EHU, Apdo. 644, 48080 Bilbao, Spain Email: esther.lete@ehu.es

Dedicated to Professor Jan Bergman on the occasion of his 80th birthday

Received 06-05-2020

Accepted 07-17-2020

Published on line 07-28-2020

Abstract

Guanidines have received great attention due to their application as superbasic proton sponges and organocatalysts, as well as excellent N-donor ligands able to coordinate with different metals. The introduction of different substituents can modulate the basicity/nucleophilicity of the guanidines, their coordination ability, and thus, the electronic and steric properties of their metal complexes, regulating their catalytic activity. This review presents recent developments on guanidine-based ligand families [monoguanidine, bis(guanidine) and hybrid guanidine ligands], highlighting their potential in transition metal-catalyzed reactions.

acyclic, cyclic, bicyclic, bis(guanidines), hybrid guanidines

Keywords: Guanidine, metal-catalyzed reactions, asymmetric catalysis, transition metals

Table of Contents

- 1. Introduction
- 2. Monoguanidines as Ligands in Metal-catalyzed Reactions
- 3. Bis- and Tetra(guanidines) as Ligands in Metal-catalyzed Reactions
- 4. Guanidine Hybrid Ligands in Metal-catalyzed Reactions
- 5. Other Applications
- 6. Conclusions

1. Introduction

The design of ideal catalysts able to promote efficiently a desired transformation is one of the primary goals in synthetic chemistry. In this context, guanidines have attracted much attention as, in addition to their wellknown applicability as superbasic proton sponges,² they have shown remarkable applications as organocatalysts³⁻⁵ and as ligands in transition metal coordination chemistry.⁶ In fact, guanidines have been found to be excellent N-donor ligands due to the ability to delocalize a positive charge over the guanidine moiety, behavior that leads to strongly basic and highly nucleophilic compounds with an enhanced capability to coordinate to metal ions. Consequently, guanidine-type ligands have been employed for the preparation of highly active homogeneous catalysts in combination with transition metals, which may be able to promote different types of organic reactions. The introduction of different substituents can modulate the basicity/nucleophilicity of the guanidines, their coordination ability, and thus, the electronic and steric properties of their metal complexes, thus regulating their catalytic activity. In this way, it is possible to control the chemo-, regio-, and enantio-selectivities of a given reaction. Excellent recent reviews have been published covering the role of guanidine metal complexes in bioinorganic chemistry and on the use of guanidine ligands in metal catalyzed reactions. Herein we focus on recent key contributions on the application of the complexes of different types of guanidines [monoguanidines, bis(guanidines), hybrid guanidines] with transition metals as catalysts in chemical synthesis.

2. Monoguanidines as Ligands in Metal-catalyzed Reactions

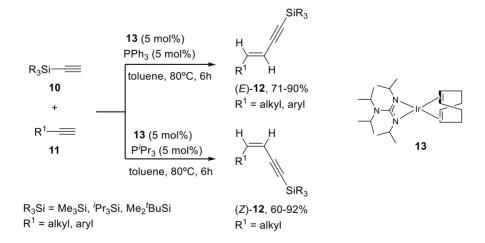
The synthesis and chemistry of monoguanidines has been widely studied. A simple structure would be 1,1,3,3-tetramethylguanidine 1 (TMG) (Figure 1), but also a variety of acyclic 2 (Barton's bases), cyclic 3 or bicyclic analogues 5-6, such as 1,3,4,6,7,8-hexahydro-2*H*-pyrimido[1,2-*a*]pyrimidine (hpp), also known as triazabicyclodecene (TBD) 6a have been widely studied. For example, as part of our program to develop new synthetic methods for heterocyclic systems, ⁹⁻¹² we have prepared several cyclic guanidines, 2-aminoimidazoles of general structure 4, ¹³ whose framework can be found in biologically active natural products. ¹⁴

Page 159 [©]AUTHOR(S)

NH
$$R^{3}$$
 NR^{3} R^{2} R^{1} NR^{3} R^{2} R^{1} NR^{3} R^{2} R^{1} NR^{3} R^{2} R^{1} R^{2} R^{1} R^{2} R^{1} R^{2} R^{3} R^{3} R^{1} R^{2} R^{3} R^{3} R^{1} R^{2} R^{3} R^{3} R^{1} R^{2} R^{3} R^{3} R^{2} R^{3} R^{3} R^{4} R^{2} R^{3} R^{4} R^{2} R^{3} R^{4} R^{2} R^{3} R^{4} R^{4} R^{2} R^{4} R^{4}

Figure 1. Acyclic, cyclic/bicyclic monoguandines and their complexes with transition metals.

Monoguanidines can present various coordination modes with the metal center, so their complexes with transition metals (e.g. copper or palladium) can present different geometries and properties (Figure 1, complexes 7-9). Nevertheless, the use of guanidine metal complexes as catalysts in organic synthesis is limited to a few examples until now. Among them palladium-catalyzed cross-coupling reactions (Heck^{15,16} and Suzuki^{17,18} reactions) or ruthenium-catalyzed isomerization of allylic alcohols¹⁹ are excellent examples of monoguanidine-transition metal complexes-catalyzed reactions, as has been recently covered in a recent review.⁸ Besides, tetra-substituted guanidinate anions, formed by deprotonation of neutral guanidine with a free N-H, are bidentate ligands with stronger coordination ability than neutral guanidines. Thus, guanidinate complexes of the platinum group metals have also interesting applications in catalysis.²⁰ Another interesting cross coupling reaction is the selective cross-dimerization between trialkylsilylacetylenes 10 and terminal alkylor arylacetylenes 11 using iridium(I)-guanidinate complex 13 as catalyst. It is noteworthy that when using alkyl acetylenes 11 the *E/Z* selectivity of the obtained enynes 12 could be controlled by changing phosphine (Scheme 1).²¹



Scheme 1. Cross-dimerization between silylacetylenes and acetylenes catalyzed by an Ir(I) complex.

In a related example, a cobalt-catalyzed trimerization of internal alkynes to yield polysubstituted arenes has been successfully achieved using a cobalt complex of 1,2,3-tris(2,6-diisopropylphenyl)guanidine, also using low

catalyst loadings (4 mol%). On the other hand, dinuclear palladium catalysts with potential for metal-metal redox cooperation have also been evaluated for some important redox transformations. Thus, Ritter has reported a chemo- and regioselective α -hydroxylation reaction of carbonyl compounds with molecular oxygen or air as oxidant, using paddlewheel dinuclear Pd(II) complex **16** with bicyclic guanidine triazabicyclodecene (TBD) **6a** (Scheme 2). This complex acts in a similar way as oxygenase enzymes transferring oxygen to the substrate. For example, α -methyl- β -tetralone **14k** was transformed into the corresponding α -hydroxy- α -methyl- β -tetralone **15k** under one atmosphere of O₂ using the complex **16** (5 mol %) in a good yield. The procedure has a wide scope and it has been applied to the regioselective synthesis of a variety of tertiary alcohols **15a-I**. The hydroxylation reaction always takes place on the more substituted carbon atom, even in substrates with more acidic methylene protons, such as **14i-j**.

Scheme 2. α -Hydroxylation of carbonyl compounds catalyzed by a dinuclear Pd(II) complex.

The potential of monoguanidines in metal-mediated reactions is also illustrated in the transition metal-catalyzed Huisgen 1,3-dipolar cycloaddition between azides and alkynes (AAC). Half-sandwich electron-deficient N,N',N''-triarylguanidinatoruthenium(II) complexes **20** were prepared by reaction of the corresponding triaryl guanidine[(ArNH)₂C=NAr] and [(η^6 -p-cymene)Ru(μ -Cl)Cl]₂. These complexes were able to catalyze the Cu(I) catalyzed click reaction of an aryl azide **17** and phenylacetylene **18** affording a 2.7 :1 mixture of 1,4- and 1,5-disubstituted triazoles **19a/19b**, from which the major isomer **19a** could be isolated in a 62% yield. The presence of AgOAc was required for the reaction to take place (Scheme 3).

Page 161 [©]AUTHOR(S)

Scheme 3. Azide-alkyne 1,3-dipolar cycloaddition catalyzed by half sandwich Ru(II) complexes.

Guanidine-functionalized magnetic nanoparticles anchored to Fe(II)- or Cu(II)-phthalocyanine complexes **25** have shown to be efficient catalysts in another click reaction, the condensation of acetophenone **21**, aromatic aldehydes **22** and nitriles **23** to give the corresponding β -ketoamides **24** (Scheme 4).²⁸ The procedure requires low loading of the catalysts, which can be reused at least six times without losing their catalytic activity.

Scheme 4. Click reaction of acetophenone, aromatic aldehydes and nitriles catalyzed by guanidine-functionalized magnetic nanoparticles.

In the context of polymer chemistry, copper complexes with chelating N-donor ligands are the most important atom transfer radical polymerization (ATRP) catalysts, $^{29-31}$ and many examples of radical polymerization reactions using different types of monoguanidines as ligands for Cu(I) have been reported. Recently, the simple guanidine 1 (TMG) has been used for the ATRP of methyl methacrylate (MMA) 26 in the presence of Cu(0) wire and CuBr₂ using ethyl 2-bromo-2-phenylacetate as initiator (Scheme 5). Here TMG plays a dual function, ligand and reducing agent. Polymethymethacrylate (PMMA) 27 was synthesized with molecular weight up to 100.000 and low polydispersity (Mw/Mn < 1.3), using low concentrations of CuBr₂ (100 ppm). The procedure could be successfully applied to different methacrylic monomers.

Scheme 5. ATR polymerization of methacrylates catalyzed by a Cu(I) complex.

Page 162 [©]AUTHOR(S)

As shown, monoguanidines are well-known and versatile ligands. However, little is known about the suitability of chiral metal complexes of guanidine as asymmetric catalysts. Recently, the enantioselective alkynylation of racemic cyclic allylic bromides **28** has been accomplished with terminal alkynes **29** using a chiral guanidinium complex derived from **31** as catalyst under biphasic conditions. The authors proposed that a copper complex bearing a single guanidine ligand should be involved on the enantio-determining step, based on an observed linear correlation between the enantiopurity of the catalyst and reaction product. The alkynylation of the cyclic allylic bromides **28** underwent an anti-S_N2' pathway catalyzed by a nucleophilic cuprate species, as demonstrated both experimental and computationally (Scheme 6a).³⁴ Additionally, the same chiral guanidine-Cu(I) complex was efficiently employed as catalyst in the S_N2' borylation process of racemic cyclic allylic bromides **32** with bis(pinocalato)diboron **33**, which afforded enantioenriched secondary and tertiary cyclic allyl boronates **34** (Scheme 6b).³⁵

a)
$$R^1$$
 R^2 R

Scheme 6. Enantioselective alkynylation and borylation of racemic allylic bromides catalyzed by a chiral Cu(I)-guanidine complex.

2. Bis- and Tetra(guanidines) as Ligands in Metal-catalyzed Reactions

Large libraries of bis(guanidines) have been generated using modular synthesis as a strategy to introduce different spacers between the two guanidine units. In this context, Harmjanz and coworkers³⁶ reported the preparation of 1,3-bis(N,N,N',N'-tetramethylguanidino)propane **35** (TMG₂p), which represented the first bidentate peralkylated guanidine ligand that consisted of two tetramethylguanidine units bridged with an alkyl linker. It was thought that the steric demands of the two tetramethylguanidine residues, the flexible trimethylene bridge backbone and the strong basicity of guanidine moieties could make TMG₂p ligand a versatile tool in metal complex chemistry. Therefore, the complexation chemistry of the ligand was examined towards the preparation of [TMG₂p MX_n] type coordination compounds **39** with copper and iron salts in different oxidation states through the diimine nitrogens of the ligand (Figure 2). Among the wide variety of

Page 163 [©]AUTHOR(S)

peralkylguanidine ligands with different bridging moieties, the use of 1,2-bis(tetramethylguanidino)benzene **36** (TMG₂p) and 2,6-bis(tetramethylguanidino)methylpyridine **37** (TMG₂py) for the synthesis of late- and post-transition-metal complexes, such as platinum, zinc or magnesium, (Figure 2) has been widely studied. More recently, chiral Zn(II) chloride bis(guanidine) complexes **40** derived from both enantiomeric forms of TMG substituted *trans*-1,2-diaminocyclohexane derivatives **38** have been reported(Figure 2). 39

Figure 2. Bis(guanidines) and their complexes with transition-metals.

On the other hand, Sundermeyer and coworkers⁴⁰ reported on the synthesis of 1,8-bis(tetramethylguanidino)naphthalene (TMG₂n), an extremely basic guanidine derivative and kinetically active proton sponge. In fact, it presents two basic nitrogen centers in the molecule with the adequate orientation to uptake a proton, which constitutes the general backbone of all proton sponges. Besides, 1,8- TMG₂n exhibits a rich coordination chemistry through the lone pairs at the imine-nitrogen atoms. Thus, the first transition metal complexes of TMG₂n with palladium and platinum salts were prepared in 2008 by Himmel.⁴¹ Additionally, preliminary catalytic studies revealed that Heck reaction between styrene and phenyl iodide could be efficiently catalyzed by [(TMG₂n)PdCl₂] complex, yielding almost quantitatively *trans*-stilbene using very low catalytic loading (0.2 mol%). Furthermore, platinum complexes with TMG₂n, were found to be highly active catalyst for hydrosilylation reaction between Et₃SiH and trimethyl(vinyl)silane.⁴¹

More recently, oxidation reactions of organic compounds with dioxygen using molecular copper complexes have also been investigated. In particular, hydroxylation reactions of aliphatic substrates that mimic the activity of enzymes as peptidylglycine monooxygenase (PHM), whose activity depends the cooperative effect between two copper atoms. Thus, it has been shown that metal cooperativity in nuclear copper—bis(guanidine) complexes allowed aliphatic C-H bond cleavage by oxygen. To demonstrate the use of these cooperative effects in organic reactions, this strategy has been applied to the aldol reaction of acetone **41** to give 4-hydroxy-4-methylpentan-2-one **42** catalyzed by a dinuclear copper complex **43** (Scheme 7). DFT calculations suggest that the reaction takes place via a Proton-Coupled Electron-Transfer (PCET) process induced by in the cooperative effects between the two copper atoms of the complex. Only one of the copper atom can bind and activate dioxygen, while the other one stabilizes the product of PCET by copper—ligand charge transfer.⁴²

Page 164 [©]AUTHOR(S)

2 43 [(TMG₂pyCu)₂](PF₆)₂ OH
$$Me_2N$$
 $N=N$ $N=$

Scheme 7. Aldol reaction catalyzed by a dinuclear Cu(I) complex.

A related class of widely studied guanidine-type ligands is represented by bis(imidazolin-2-imine) ligands, which exhibit pronounced electron-donating capacity due to the particularly effectiveness of the imidazolium ring to stabilize a positive charge, thus showing great tendency to stabilize catalytically active complexes. The coordination chemistry of the bis(imidazolin-2-imine) ligands depends on the steric and electronic properties of the ligands, which can be easily changed by introducing different 2-iminoimidazolines or by using different bridging moieties. Therefore, 1,2-bis(imidazolin-2-imino)ethane ligands **44a-b** have found widespread use in organometallic and coordination chemistry (Figure 3). Due to the strong basic nature of the novel bis(imidazolin-2-imine) ligands, very stable half-sandwich 16-electron pentamethylcyclopentadienyl-ruthenium(II) complexes **45** have been formed. Although they are inert towards hard, π -basic ligands, they have showed high reactivity towards soft σ -donor/ π -acceptor ligands such as CO and isocyanides. Consequently, complexes **45** have resulted highly reactive in the activation of small molecules, such as N₂ and H₂, so they are also promising candidates for catalytic applications. Although complexes of ethylene-bridged bis(imidazolin-2-imine) ligands.

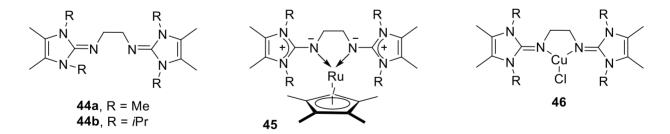


Figure 3. 1,2-Bis(imidazolin-2-imino)ethane ligands and their complexes with transition-metals.

In contrast, copper(I) halide complexes **46** are easily oxidized, which makes them useful for atom transfer radical polymerization (ATRP). Thus, **46** ($R = {}^{i}Pr$) complex showed a good catalytic activity in the ATRP polymerization of styrene **47**, using 1-phenylethyl chloride as an initiator in toluene under reflux (Scheme 8). Other examples of radical polymerization reactions using different types of bis(guanidines)⁴⁶ and tris(guanidines)⁴⁷ as ligands for Cu(I) have also been described.

Page 165 [©]AUTHOR(S)

Scheme 8. ATR polymerization of styrene catalyzed by Cu(I) complexes.

Besides, Tamm and coworkers⁴⁸ described a pyridine-bridged bis(imidazolin-2-imine) pincer ligand **49a** (R = i Pr) capable of forming highly reactive copper(I) complexes that allowed effective aerobic CO₂ fixation, C-Cl bond activation and Cu(I) disproportionation. The same group extended the study of the complexes of pincer ligand **49b** (R = t Bu) with "earlier" first row transition metals (manganese, iron, cobalt and nickel) **50**⁴⁹ and to different lanthanide metals (yttrium, erbium and lutetium) **51**, with a variety of geometries (tetrahedral, square planar, square pyramidal) (Figure 4).⁵⁰

Figure 4. Pyridine bis(imidazolin-2-imines) pincer ligands and their complexes with transition-metals and lanthanides.

N,*N*'-(1,2-phenylene)bis(1,3-dimethylimidazolidin-2-imine) ligands **52** have been found to be powerful hydrogen acceptors. In fact, the bidentate type hydrogen bonding interaction between two guanidinyl functions of the ligand and the OH group of a variety of hydrogen donor aromatics led to successful formation of the corresponding complexes **53** (Figure 5).⁵¹ Furthermore, the coordination to different metal ions has also been studied. Thus, the preparation of mononuclear Zn(II), Co(II) and Ni(II) complexes **54** has been achieved (Figure 5) from which CoCl₂-guanidine complex resulted suitable for paramagnetic NMR spectroscopic studies, such as ¹*J*_{C,H} correlation experiments.^{52,53}

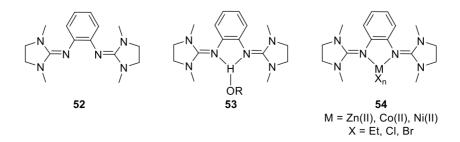


Figure 5. *N*,*N*'-(1,2-phenylene)bis(1,3-dimethylimidazolidin-2-imine) ligands and their complexes.

Page 166 [©]AUTHOR(S)

Regarding the use of bis(guanidine) ligands in asymmetric catalysis, a major breakthrough has been accomplished by Tan and coworkers, which implies the use of a chiral cation in combination with inorganic anionic metal salts to promote oxidation reactions (Scheme 9). Chiral dicationic bis(guanidinium) catalysts, such as 55, have been developed for this purpose. Chiral induction is accomplished by ion pairing interaction between the chiral cation and a reactive metal anionic species. Thus, the oxidation of alkenes 56 with potassium permanganate in the presence of the chiral dicationic ligand 55a gives hydroxyketones 57 with almost perfect control of the enantioselectivity (Scheme 9 a). The authors proposed that the potassium permanganate would coordinate dynamically to both faces of the alkene. However, the chiral catalyst accelerates the oxidation reaction by the selective formation of an intimate ion pair with the resulting enolate only in the matched transition state.

a)
$$R_{\text{ACOH, KMnO}_4}$$
 (1.5 eq) $R_{\text{CO}_2\text{tBu}}$ R_{CO_2

Scheme 9. Enantioselective oxidation reactions catalyzed by chiral bis(guanidinium) complexes.

In a further application, they have also shown the applicability of cationic bis(guanidinium) **55b** in combination with Na₂Mo₄ and using aqueous H₂O₂ as the terminal oxidant in the enantioselective oxidation of a wide variety of sulfides to sulfoxides (Scheme 9 b). In this case, the active catalytic species would be a dinuclear oxodiperoxomolybdosulfate [BG]²⁺ [(μ_2 -SO₄){Mo₂O₂(μ_2 -O₂)₂(O₂)₂]²⁻ion pair formed *in situ* from **55b**. This reactive catalytic species is stable and could be isolated and characterized by X-Ray crystallography, showing that the anionic metallic species is embedded in the chiral cavity of the guanidinium cation. The methodology has been applied for a gram-scale synthesis of armodafinil using only a 0.25 mol % of the guanidinium catalyst. More recently, catalyst **55c**, that contains the chiral cationic guanidinium and a tetraperoxyditungstate anion, has been applied for the highly selective epoxidation of allylic amines **60**, using aqueous hydrogen peroxide as the terminal oxidant under phase transfer conditions. The active species has also been studied by X-Ray diffraction and by IR and Raman spectroscopies, and the method applied for the synthesis of (-)-venlafaxine.

Guanidine ligands have also been applied in visible light photoredox catalysis, an area that has emerged as an excellent tool in synthetic organic chemistry, mainly using photocatalysts based on ruthenium (II) and iridium (III) complexes. However, over the last years, earth-abundant metal complexes have begun to play an

Page 167 [©]AUTHOR(S)

important role in photoredox reactions.⁵⁷ In this regard, Zysman-Colman has recently reported the first examples of photoactive cobalt(III) complexes with bicyclic guanidine ligands **62** for the photocatalytic trifluoromethylation of polycyclic aromatic hydrocarbons **63** (Scheme 10).⁵⁸ This highly regioselective reaction takes place at room temperature and pressure under nitrogen atmosphere using trifluoromethanesulfonyl chloride.

$$\begin{array}{c} \text{CF}_3\text{SO}_2\text{CI (2 equiv.)} \\ \textbf{62 (2 mol\%)} \\ \hline \\ \text{K}_2\text{HPO}_4 \text{ (3 equiv.), hv,} \\ \text{CH}_2\text{CI}_2, \text{N}_2, \text{rt, 20 h} \\ \end{array}$$

Scheme 10. Photocatalytic trifluoromethylation of polycyclic aromatic hydrocarbons catalyzed by Co(III) complexes.

The development of a structurally related class of potentially strong electron donors and N-bases by introduction of at least four guanidine groups on aromatic systems has also been reported. This way, binuclear metal complexes would be formed through the coordination of the tetraguanidine ligand to two metal centers. For example, Himmel found that 1,2,4,5-tetrakis(tetramethylguanidino)benzene (TTMGb)⁵⁹ was found to be a good chelating ligand for the construction of binuclear late transition-metal complexes with zinc, copper and platinum.^{60,61} More recently, it was demonstrated that copper(I) catalysts bearing the redox-active guanidine ligand TTMGb **65** [(CuBr2(TTMGb)] could also efficiently promote the oxidative C-C homo- and cross-coupling reactions of phenols **66** and **67** (Scheme 11).⁶² Structurally related ligands containing a tetraguanidine unit have also been described to form complexes with Co(II), Ni(II), Au(I) and mainly Cu(I).⁶³⁻⁶⁶

OH R1 + R2
$$R^3$$
 65 (4 mol%) O_2 , CH₂Cl₂, rt, 1 h O_2 R^3 O_3 O_4 O_4 O_5 O_5 O_7 O_8 $O_$

Scheme 11. Aerobic phenol homo- and cross-coupling reactions catalyzed by Cu(I) complexes.

Finally, one application of guanidine modified metal—organic frameworks (MOFs) in catalysis is described. MOFs are porous hybrid materials assembled by metal ions or clusters connected with organic functional groups (carboxylates, amines, etc.) that form infinite one-, two- or three-dimensional frameworks. In particular, the chromium terephthalate metal—organic framework, MIL-101 (MIL, Matérial Institut Lavoisier) is formed by trimeric chromium(III) octahedral clusters interconnected by 1,4-benzenedicarboxylates, which can be further functionalized.⁶⁷ Thus, iron-decorated, bis(guanidine) functionalized metal-organic frameworks (MOFs) have been developed as a non-heme iron-based enzyme mimic system for catalytic oxidation of

organic substrates. A modified MOF (MIL-101(Cr)-bis(guanidine)-Fe has been used as catalyst in different oxidation reactions: (1) epoxidation of alkenes, (2) oxidation of primary or secondary alcohols to aldehydes or ketenes, respectively, and (3) oxidation of alkyl arenes to the corresponding ketones. All the reactions were carried out at room temperature using H_2O_2 as an oxidant.⁶⁸

4. Guanidine Hybrid Ligands in Metal-catalyzed Reactions

So far, the selected examples of guanidine-type ligands show identical donor strengths and substituents with exactly the same steric demand. However, the construction of hybrid guanidine ligands by combination of a very strong N-donor guanidine moiety with a different weak donor function is also possible. This way, the ligand enables the creation of a catalytic system with a strong complexation of the transition metal and a flexible coordination sphere.

In this context, Herres-Pawlis and coworkers considered that the combination of the excellent donor properties of guanidines with additional coordination space for pre-coordination of substrates could improve the catalytic activity of the existing guanidine-based zinc complexes in lactide polymerization reaction.⁶⁹ Thus, they modified the symmetric bis(guanidine) ligands by substituting one bulky guanidine moiety by a pyridine or quinoline unit, leading to guanidine-pyridine and guanidine-quinoline hybrid ligands **69-72** shown in Figure 6. Copper complexes of the guanidine-pyridine hybrid ligand **71** (Figure 6) were shown to mediate in the solvent-free ATR polymerization of styrene,⁷⁰ while the corresponding Zn(II) complexes were proved to be active initiators in the ring-opening polymerization (ROP) of D,L-lactide **73**, allowing the formation of polylactides **74** with high molecular weight values (Scheme 12).⁷¹

Figure 6. Hybrid guanidine-pyridine and –quinoline ligands and their complexes with transition metals.

Scheme 12. ATR polymerization of D,L-lactide catalyzed by Zn(II) complexes.

Additionally, hybrid ligands **75-77** that combine a guanidine moiety and an amine group have also been synthetized and their complexes with transition metals synthetized and characterized (Figure 7). For example, the permethylated-amine-guanidine bidentate ligand **75**, based on a 1,3-propanediamine backbone, readily

Page 169 ©AUTHOR(S)

reacted with O_2 forming a bis(μ -oxo)dicopper(III) complex **78** capable of promoting an oxidative transformation, such as the hydroxylation of phenolates **79** to catecholates **80** in similar manner to tyrosinase (Scheme 13).⁷²

Figure 7. Hybrid guanidine-amine ligands and their complexes with transition metals.

Scheme 13. Hydroxylation of phenol derivatives catalyzed by copper complexes.

Later, the same group reported the synthesis of the heterobidentate nitrogen donor ligands **76** and **77** depicted in Figure 7,⁷³ whose catalytic complexes with copper halides were evaluated in atom transfer radical polymerization, showing a high potential activity due to the high polymerization rate, good solubility and an adequate control of radical polymerization.

Chiral metal complexes of guanidine hybrid ligands have been also used as asymmetric catalysts. In this context, Anders group reported the synthesis of chiral Zn(II) and Mo(0) guanidine complexes⁷⁴ and investigated the applicability of the neutral Zn(II) complex **81** as chiral catalyst in asymmetric Henry reaction between 2-methylpropanol **82** and nitromethane **83**. Thus, the corresponding β -nitroalcohol **84** was obtained in excellent yield, although with low enantioselectivity (Scheme 14).

$$O_{H} + CH_{3}NO_{2}$$
 $O_{H} + CH_{3}NO_{2}$
 $O_{H} + CH_{3}NO_{2}$

Scheme 14. Henry reaction catalyzed by Zn(II) complexes.

Tamm and coworkers synthesized two quinine-derived guanidine chiral ligands by connecting a quinuclidine core and an imidazolidin-2-imine moiety. This way, the first *N*,*N*-bidentate ligands bearing a configurationally stable N*-stereogenic center in their uncoordinated form were reported.⁷⁶ These ligands were able to form stable chelate complexes with Ru(II), Pd(II) and Ni(II), which could show potential utility in asymmetric transition metal catalysis. However, when Ru(II) complexes **85** and **86** were tested as catalyst in the enantioselective transfer hydrogenation of acetophenone **87**, using 2-propanol as organic hydrogen

donor, only low enantiomeric excesses of the tertiary alcohol **88** were obtained, which indicated that the chiral induction of the quinuclidine moiety is not effective (Scheme 15). However, bifunctional chiral guanidine ligands bearing a sulfonamide unit **89** were found to catalyze efficiently the enantioselective alkynylation of isatins **90** with terminal alkynes **91** in the presence of CuI and 2,4,6-collidine (Scheme 16).⁷⁷

Scheme 15. Reduction of acetophenone catalyzed by chiral Ru(II) complexes.

Scheme 16. Enantioselective alkynylation of isatins catalyzed by chiral Cu(I) complexes.

On the other hand, Liu's group has investigated the transition-metal-catalyzed enantioselective N-H insertion reaction of α -diazocarbonyl compounds, initially studying the insertion of N-sp³-hybridized N-H sources (primary and secondary anilines) using chiral palladium complexes with hybrid guanidines. Thus, various enantioenriched α -amino acid derivatives were readily achieved in good yields (24-99%) and excellent ee values (81-94% ee). More recently, they have moved to rhodium catalysis and have used the dirhodium(II) complex with a chiral guanidine **93** for the asymmetric carbene insertion into the N-H bond of N-sp²-hybridized benzophenone imine **94**. Thus, both aromatic and aliphatic substituted α -imino esters **96** have been obtained in high yields and enantioselectivities under mild conditions (Scheme 17a).

(a) NH
$$R^2$$
 R^3 $Rh_2(esp)_2$ (1 mol%) $Rh_2(esp)_2$ (2 mol%) R

Scheme 17. Enantioselective N-H and O-H insertion reaction of α -diazocarbonyl compounds catalyzed by chiral dirhodium (II) complexes.

The same group has applied this strategy to the enantioselective insertion of α -diazocarbonyl compounds into the O–H bond of aromatic carboxylic acids **98** for the synthesis of α -acyloxy esters and ketones **100** using the related dirhodium(II) complex with guanidine ligand **97** as catalyst (Scheme 17b).⁸⁰

5. Other Applications

Besides their role in metal catalyzed reactions, several other applications have been found for guanidine-type ligands in materials and medicinal chemistry areas. For example, the cobalt complexes of guanidine-pyridine hybrid ligands showed a potential application in detector or sensor technology. The inherent fluorescence of the hybrid ligands was totally quenched when cobalt atom was coordinated, because the change in oxidation state implies a change between diamagnetic and paramagnetic ground state. Be

Transition-metal complexes of a multidentate Schiff base ligand containing guanidine moiety have been investigated by their potential biological activities. Thus, the Cu(II) and Cu (III) complexes showed cytotoxicity against human hepatoma cell line (HepG2) and anti-bacterial and anti-fungal effects in several bacterial and parasitic organisms test (*Pseudomonas aeruginosa*, *Staphylococcus aureus*, *Candida albicans*, and *Aspergillus niger*). ⁸³ Cu(II) complexes with chlorhexidine ⁸⁴ have also shown *in vitro* antibacterial and antifungal activities, against *Escherichia coli*, *Staphylococcus aureus*, and *Candida albicans*.

Page 172 [©]AUTHOR(S)

6. Conclusions

In the last years, great progress has been achieved in synthesis of transition metal complexes with guanidines and their application in different types of catalyzed organic reactions, including polymerization reactions. However, most studies have focused on the preparation and characterization of the complexes, so the need to expand comprehension of structure—catalytic activity relationships remains. Nevertheless, guanidine complexes, known as efficient ligands for ATR polymerization redox reactions (e.g. oxidation, hydroxylation reactions), have begun to play an increasingly important role in carbon-carbon coupling reactions (Heck, Suzuki, cross-dimerization) or click chemistry (1,3-dipolar cycloaddition between azides and alkynes). It is worth mentioning their use in visible light photoredox catalyzed reactions utilizing earth-abundant transition metals as Co(III).

Although some successful results in asymmetric transformations (e.g. oxidation reactions, alkynylation of allylic bromides and isatins, N-H and O-H insertion reaction of α -diazocarbonyl compounds, epoxidation of allylic and homoallylic amines) have been achieved, the potential of chiral guanidine ligands as catalysts for transition metal-catalyzed enantioselective reactions has not been fully addressed. As the introduction of different substituents on the guanidine moiety can modulate the electronic and steric properties of their metal complexes, thus regulating their catalytic activity, we anticipate that new guanidine-based ligands will provide further opportunity for the development of various enantioselective reactions.

Acknowledgements

Ministerio de Economía y Competitividad (CTQ2016-74881-P) and Gobierno Vasco (IT1045-16) are gratefully acknowledged for their financial support. IB wishes to thank Gobierno Vasco for a grant. Technical and human support provided by Servicios Generales de Investigación SGIker (UPV/EHU, MINECO, GV/EJ, ERDF and ESF) is also acknowledged

References

- 1. Ishikawa, T. *Chem. Pharm. Bull.* **2010**, *58*, 1555-1564. https://doi.org/10.1248/cpb.58.1555
- 2. Ishikawa, T. Ed., Superbases for Organic Synthesis: Guanidines, Amidines, Phosphazenes and Related Organocatalysts; Wiley: Chippenham (England), 2009.
- 3. Selig, P. Ed., *Guanidines as Reagents and Catalysts I. Topics in Heterocyclic Chemistry;* Springer: Cham (Switzerland), 2017, Vol. 50.
 - https://doi.org/10.1007/978-3-319-53013-0
- 4. Selig, P. Ed., *Guanidines as Reagents and Catalysts II. Topics in Heterocyclic Chemistry*; Springer: Cham (Switzerland), 2017, Vol. 51.
 - https://doi.org/10.1007/978-3-319-53013-0
- Dong, S.; Feng, X.; Liu, X. Chem. Soc. Rev. 2018, 47, 8525-8540. https://doi.org/10.1039/C7CS00792B
- Coles, M. P. *Dalton Trans.* **2006**, 985-1001. https://doi.org/10.1039/b515490a

7. Stanek, J.; Rösener, T.; Metz, A.; Mannsperger, J.; Hoffmann, A.; Herres-Pawlis, S. *Top. Heterocycl. Chem.* **2017**, *51*, 95-164.

https://doi.org/10.1007/7081 2015 173

- Cui, X.-Y.; Tan, C.-H.; Leow, D. Org. Biomol. Chem. 2019, 17, 4689-4699. https://doi.org/10.1039/C80B02240B
- 9. Martínez Estíbalez, U.; Gómez Sanjuan, A.; García Calvo, O.; Aranzamendi, E.; Lete, E.; Sotomayor, N. *Eur. J. Org. Chem.* **2011**, 3610-3633.

https://doi.org/10.1002/ejoc.201100123

- 10. Gómez-SanJuan, A.; Sotomayor, N.; Lete, E. *Beilstein J. Org. Chem.* **2013**, *9*, 312-322. https://doi.org/10.3762/bjoc.9.36
- 11. Barbolla, I.; Sotomayor, N.; Lete, E. In *Targets in Heterocyclic Chemistry*; Attanasi, O. A.; Merino, P.; Spinelli, D. Eds.; Società Chimica Italiana: Roma (Italia), 2019; Vol. 23, pp. 340-362.
- 12. Carral-Menoyo, A.; Sotomayor, N.; Lete, E. *Catal. Sci. Technol.* **2020**, *10*, accepted, https://doi.org/10.1039/D0CY00789G
- 13. Gómez-SanJuan, A.; Botija, J. M.; Méndez, A.; Sotomayor, N.; Lete, E. *Arkivoc* **2014** (*ii*) 44-56. https://doi.org/10.1002/chin.201343252
- 14. Berlinck, R. G. S.;. Bertonha, A. F.; Takaki, M.; Rodriguez, J. P. G. *Nat. Prod. Rep.* **2017**, *34*, 1264-1301. https://doi.org/10.1039/C7NP00037E
- 15. Li, S.; Xie, H.; Zhang, S.; Lin, Y.; Xu, J.; Cao, J. *Synlett* **2005**, 1885–1888. https://doi.org/10.1055/s-2005-871581
- 16. Ma, X.; Zhou, Y.; Zhang, J.; Zhu, A.; Jiang, T.; Han, B. Green Chem. 2008, 10, 59-66.
- 17. Li, S.; Lin, Y.; Cao, J.; Zhang, S. *J. Org. Chem.* **2008**, *72*, 4067–4072. https://doi.org/10.1021/jo0626257
- 18. Yang, H.; Han, X.; Ma, Z.; Wang, R.; Liu, J.; Ji, X. *Green Chem.* **2010**, *12*, 441–451. https://doi.org/10.1039/b919175e
- 19. García-Álvarez, R.; Suárez, F. J.; Díez, J.; Crochet, P.; Cadierno, V.; Antiñolo, A.; Fernández-Galán, R.; Carrillo-Hermosilla, F. *Organometallics* **2012**, *31*, 8301-8311. https://doi.org/10.1021/om3009124
- 20. Francos, J.; Cadierno, V. *Dalton Trans.* **2019**, *48*, 9021-9036. https://doi.org/10.1039/C9DT01289C
- 21. Ogata, K.; Oka, O.; Toyota, A.; Suzuki, N.; Fukuzawa, S. *Synlett*, **2008**, 2663-2666. https://doi.org/10.1055/s-0028-1083514
- 22. Eichman, C. C.; Bragdon, J. P.; Stambuli, J. P. *Synlett* **2011**, 1109-1112. https://doi.org/10.1055/s-0030-1259931
- 23. Chuang, C. J.; Wang, W.; Lee, E.; Ritter, T. *J. Am. Chem. Soc.* **2011**, *133*, 1760-1762. https://doi.org/10.1021/ja108396k
- 24. Cotton, F. A.; Gu, J.; Murillo, C. A.; Timmons, D. J. *J. Am. Chem. Soc.* **1998**, *120*, 13280-13281. https://doi.org/10.1021/ja9832313
- 25. Kovaleva, E. G.; Lipscomb, J. D. *Nat. Chem. Biol.* **2008**, *4*, 186-193. https://doi.org/10.1038/nchembio.71
- 26. Rostovtsev, V. V.; Green, L. G.; Fokin, V. V.; Sharpless, K. B. *Angew. Chem. Int. Ed.* **2002**, *41*, 2596–2599. https://doi.org/10.1002/1521-3773(20020715)41:14<2596::AID-ANIE2596>3.0.CO;2-4
- 27. Kumar, R.; Ujjval, R.; Thirupathi, N. *Eur. J. Inorg. Chem.* **2019**, 3619-3628. https://doi.org/10.1002/ejic.201900616

28. Naeimi, H.; Rahmatinejad, S. J. Coord. Chem. 2018, 71, 4210-4227. https://doi.org/10.1080/00958972.2018.1542493

- 29. Matyjaszewski, K.; Xia, J. Chem. Rev. 2001, 101, 2921–2990. https://doi.org/10.1021/cr940534g
- 30. Kamigaito, M.; Ando, T.; Sawamoto, M. Chem. Rev., 2001, 101, 3689-3745. https://doi.org/10.1021/cr9901182
- 31. Pintauer, T.; Matyjaszewski, K. Coord. Chem. Rev. 2005, 249, 1155–1184. https://doi.org/10.1016/j.ccr.2004.11.010
- 32. Oakley, S. H.; Coles, M. P.; Hitchcock, P. B. Inorg. Chem. 2003, 42, 3154-3156. https://doi.org/10.1021/ic034213b
- 33. Santos, M. R. E.; Ferreira, S. M.; Mendonça, P. V.; De Bon, F.; Serra, A. C.; Coelho, J. F. J. Polym. Chem. **2019**, 10, 4944-4953.
- https://doi.org/10.1039/C9PY00925F 34. Cui, X.-Y.; Ge, Y.; Tan, S. M.; Jiang, H.; Tan, D.; Lu, Y.; Lee, R.; Tan, C.-H. J. Am. Chem. Soc. 2018, 140, 8448-8455.
 - https://doi.org/10.1021/jacs.7b12806
- 35. Ge, Y.; Cui, X.-Y.; Tan, S. M.; Jiang, H.; Ren, J.; Lee, N.; Lee, R.; Tan, C.-H. Angew. Chem. Int. Ed. 2019, 58, 2382-2386
 - https://doi.org/10.1002/anie.201813490
- 36. Polh, S.; Harmjanz, M.; Schneider, J.; Saak, W.; Henkel, G. J. Chem. Soc., Dalton Trans. 2000, 3473-3479. https://doi.org/10.1039/b002554m
- 37. Peters, A.; Wild, U.; Hübner, O.; Kaifer, E.; Himmel, H.-J. Chem. Eur. J. 2008, 14, 7813-7821. https://doi.org/10.1002/chem.200800244
- 38. Reinmuth, M.; Wild, U.; Rudolf, D.; Kaifer, E.; Enders, M.; Wadepohl, H.; Himmel, H.-J. Eur. J. Inorg. Chem. **2009**. 4795-4808.
 - https://doi.org/10.1002/ejic.200900591
- 39. Metz, A.; McKeown, P.; Esser, B.; Gohlke, C.; Kröckert, K.; Laurini, L.; Scheckenbach, M.; McCormick, S. N.; Oswald, M.; Hoffmann, A.; Jones, M. D.; Herres-Pawlis, S. Eur. J. Inorg. Chem. 2017, 5557–5570. https://doi.org/10.1002/ejic.201701147
- 40. Raab, V.; Kipke, J.; Gschwind, R. M.; Sundermeyer, J. Chem. Eur. J. 2002, 8, 1682-1693. https://doi.org/10.1002/1521-3765(20020402)8:7<1682::AID-CHEM1682>3.0.CO;2-R
- 41. Wild, U.; Hübner, O.; Maronna, A.; Enders, M.; Kaifer, E.; Wadepohl, H.; Himmel, H.-J. Eur. J. Inorg. Chem. **2008**, 4440-4447.
 - https://doi.org/10.1002/ejic.200800677
- 42. Schön, F.; Biebl, F.; Greb, L.; Leingang, S.; Grimm-Lebsanft, B.; Teubner, M.; Buchenau, S.; Kaifer, E.; Rübhausen, M. A.; Himmel, H.-J. Chem. Eur. J. 2019, 25, 11257-11268.
- 43. Petrovic, D.; Hill, L. M. R.; Jones, P. G.; Tolman, W. B.; Tamm, M. Dalton Trans. 2008, 887-894. https://doi.org/10.1039/B715590E
- 44. Petrovic, D.; Glöge, T.; Bannenberg, T.; Hrib, C. G.; Randoll, S.; Jones, P. G.; Tamm, M. Eur. J. Inorg. Chem. 2007, 3472-3475.
 - https://doi.org/10.1002/ejic.200700569
- 45. Petrovic, D.; Hrib, C. G.; Randoll, S.; Jones, P. G.; Tamm, M. Organometallics 2008, 27, 778-783. https://doi.org/10.1021/om700953u

46. Bienemann, O.; Froin, A.-K.; Vieira, I. S.; Wortmann, R.; Hoffmann, A.; Herres-Pawlis, S. *Z. Anorg. Allg. Chem.* **2012**, *638*, 1683–1690.

https://doi.org/10.1002/zaac.201200092

47. Brar, A. S.; Kaur, S. J. *Polym. Sci., Part A: Polym. Chem.* **2005**, *43*, 5906–592. https://doi.org/10.1002/pola.21076

48. Petrovic, D.; Bannenberg, T.; Randoll, S.; Jones, P. G.; Tamm, M. *Dalton Trans.* **2007**, 2812-2822. https://doi.org/10.1039/b703183a

49. Filimon, S.-A.; Petrovic, D.; Volbeda, J.; Bannenberg, T.; Jones, P. G.; Freiherr von Richthofen, C.-G.; Glaser, T.; Tamm, M. *Eur. J. Inorg. Chem.* **2014**, 5997-6012.

https://doi.org/10.1002/ejic.201402804

50. Panda, T. K.; Petrovic, D.; Bannenberg, T.; Hrib, C. G.; Jones, P. G.; Tamm, M. *Inorg. Chim. Acta* **2008**, *361*, 2236-2242.

https://doi.org/10.1016/j.ica.2007.11.027

51. Kawahata, M.; Yamaguchi, K.; Ishikawa, T. *Cryst. Growth Des.* **2005**, *5*, 373-377. https://doi.org/10.1021/cg049864c

52. Roquette, P.; König, C.; Hübner, O.; Wagner, A.; Kaifer, E.; Ender, M.; Himmel, H.-J. *Eur. J. Inorg. Chem.* **2010**. 4770-4782.

https://doi.org/10.1002/ejic.201000315

53. Reinmuth, M.; Neuhaüser, C.; Walter, P.; Enders, M.; Kaifer, E.; Himmel, H.-J. *Eur. J. Inorg. Chem.* **2011**, 83-90.

https://doi.org/10.1002/ejic.201000775

54. Wang, C.; Zong, L.; Tan, C.-H. *J. Am. Chem. Soc.* **2015**, *137*, 10677-10682. https://doi.org/10.1021/jacs.5b05792

55. Zong, L.; Wang, C.; Moeljadi, A. M. P.; Ye, X.; Ganguly, R.; Li, Y.; Hirao, H.; Tan, C.-H. *Nat. Commun.* **2016**, *7*, 13455–13461.

https://doi.org/10.1038/ncomms13455

56. Chin, K. F.; Ye, X.; Li, Y.; Lee, R.; Kabylda, A. M.; Leow, D.; Zhang, X.; Ang, E. C. X.; Tan, C.-H. *ACS Catal.* **2020**, *10*, 2684-2691.

https://doi.org/10.1021/acscatal.9b04862

57. Hockin, B. M.; Li, C.; Robertson, N.; Zysman-Colman, E. *Catal. Sci. Technol.* **2019**, *9*, 889–915. https://doi.org/10.1039/C8CY02336K

58. Pal, A. K.; Li, C.; Hanan, G. S.; Zysman-Colman, E. *Angew. Chem. Int. Ed.* **2018**, *57*, 8027–8031. https://doi.org/10.1002/anie.201802532

59. Peters, A.; Kaifer, E.; Himmel, H.-J. *Eur. J. Org. Chem.* **2008**, 5907-5914. https://doi.org/10.1002/ejoc.200800900

60. Peters, A.; Trumm, C.; Reinmuth, M.; Emeljanenko, D.; Kaifer, E.; Himmel, H.-J. *Eur. J. Inorg. Chem.* **2009**, 3791-3800.

https://doi.org/10.1002/ejic.200900399

61. Emeljanenko, D.; Peters, A.; Wagner, N.; Beck, J.; Kaifer, E.; Himmel, H.-J. Eur. J. Inorg. Chem. **2010**, 1839-1846.

https://doi.org/10.1002/ejic.201000007

62. Schön, F.; Kaifer, E.; Himmel, H.-J. *Chem. Eur. J.* **2019**, *25*, 8279-8288. https://doi.org/10.1002/chem.201900583

63. Vitske, V.; König, C.; Hübner, O.; Kaifer, E.; Himmel, H.-J. Eur. J. Inorg. Chem. 2010, 115-126.

https://doi.org/10.1002/ejic.200900724

64. Vitske, V.; Roquette, P.; Leingang, S.; Adam, C.; Kaifer, E.; Wadepohl, H.; Himmel, H.-J. *Eur. J. Inorg. Chem.* **2011**, 1593-1604.

https://doi.org/10.1002/ejic.201001202

65. Ziesak, A.; Wesp, T.; Hübner, O.; Kaifer, E.; Wadepohl, H.; Himmel, H.-J. *Dalton Trans.* **2015**, *44*, 19111-19125.

https://doi.org/10.1039/C5DT03270A

- 66. Emeljanenko, D.; Peters, A.; Vitske, V.; Kaifer, E.; Himmel, H.-J. *Eur. J. Inorg. Chem.* **2010**, 4783-4789. https://doi.org/10.1002/ejic.201000691
- 67. Bhattacharjee, S.; Chen, C.; Ahn, W.-S. *RSC Adv.* **2014**, *4*, 52500-52525. https://doi.org/10.1039/C4RA11259H
- 68. Shaabani, A.; Mohammadian, R.; Farhid, H.; Alavijeh, M. K.; Amini, M. M. *Catal. Lett.* **2019**, *149*, 1237-1249. https://doi.org/10.1007/s10562-019-02691-0
- 69. Börner, J.; Herres-Pawlis, S.; Flörke, U.; Huber, K. *Eur. J. Inorg. Chem.* **2007**, 5645-5651. https://doi.org/10.1002/ejic.200700894
- 70. Hoffmann, A.; Bienemann, O.; dos Santos-Vieira, I.; Herres-Pawlis, S. *Polymers* **2014**, *6*, 995-1007. https://doi.org/10.3390/polym6040995
- 71. Börner, J.; Flörke, U.; Huber, K.; Döring, A.; Kuckling, D.; Herres-Pawlis, S. *Chem. Eur. J.* **2009**, *15*, 2362-2376.

https://doi.org/10.1002/chem.200802128

72. Herres-Pawlis, S.; Verma, P.; Haase, R.; Kang, P.; Lyons, C. T.; Wasinger, E. C.; Flörke, U.; Henkel, G.; Stack, T. D. P. *J. Am. Chem. Soc.* **2009**, *131*, 1154-1169.

https://doi.org/10.1021/ja807809x

- 73. Bienemann, O.; Haase, R.; Jesser, A.; Beschnitt, T.; Döring, A.; Kuckling, D.; dos Santos-Vieira, I.; Flörke, U.; Herres-Pawlis, S. *Eur. J. Inorg. Chem.* **2011**, 2367-2379. https://doi.org/10.1002/ejic.201001197
- 74. Köhn, U.; Günther, W. G.; Görls, H.; Anders, E. *Tetrahedron: Asymmetry* **2004**, *15*, 1419-1426. https://doi.org/10.1016/j.tetasy.2004.03.016
- 75. Köhn, U.; Schulz, M.; Görls, H.; Anders, E. *Tetrahedron: Asymmetry* **2005**, *16*, 2125-2131. https://doi.org/10.1016/j.tetasy.2005.04.023
- 76. Filimon, S.-A.; Hrib, C. G.; Randoll, S.; Neda, I.; Jones, P. G.; Tamm, M. *Z. Anorg. Allg. Chem.* **2010**, *636*, 691-699.

https://doi.org/10.1002/zaac.200900485

- 77. Chen, Q.; Tang, Y.; Huang, T.; Liu, X.; Lin, L.; Feng, X. *Angew. Chem. Int. Ed.* **2016**, *55*, 5286-5289. https://doi.org/10.1002/anie.201600711
- 78. Zhu, Y.; Liu, X.; Dong, S.; Zhou, Y.; Li, W.; Lin, L. L.; Feng, X. *Angew. Chem. Int. Ed.* **2014**, *53*, 1636-1640. https://doi.org/10.1002/anie.201308501
- 79. Yang, J.; Ruan, P.; Yang, W.; Feng, X.; Liu, X. *Chem. Sci.* **2019**, *10*, 10305-10309. https://doi.org/10.1039/C9SC03354H
- 80. Tan, F.; Liu, X. H.; Hao, X. Y.; Tang, Y.; Lin, L. L.; Feng, X. M. *ACS Catal.* **2016**, *6*, 6930-6934. https://doi.org/10.1021/acscatal.6b02184
- 81. Hoffmann, A.; Börner, J.; Flörke, U.; Herres-Pawlis, S. *Inorg. Chim. Acta* **2009**, *362*, 1185-1193. https://doi.org/10.1016/j.ica.2008.06.002
- 82. De Santis, G.; Fabbrizzi, L.; Licchelli, M.; Mangano, C.; Sacchi, D. Inorg. Chem. 1995, 34, 3581-3591.

https://doi.org/10.1021/ic00118a003

83. El-Razek, S. E. A.; El-Gamasy, S. M.; Hassan, M.; Abdel-Aziz, M. S.; Nasr, S. M. *J. Mol. Struct.* **2020**, *1203*, 127381.

https://doi.org/10.1016/j.molstruc.2019.127381

84. Badea, M.; Olar, R.; Ilis, M.; Georgescu, R.; Calinescu, M. *J. Therm. Anal. Calorim.* **2013**, *111*, 1763-1770. https://doi.org/10.1007/s10973-012-2316-4

Authors' Biographies



Iratxe Barbolla recently obtained her Ph.D. from the University of the Basque Country (2020) working on the development of carbopalladation initiated cascade reactions for the synthesis of heterocyclic systems, under the supervision of Prof. Lete and Sotomayor. She has also started studying the application of guanidine-amine ligands on metal catalyzed reactions. During her Ph.D. work, in 2017, she did a three-month stay in the group of Prof. Laura Anderson at the University of Illinois at Chicago.



Nuria Sotomayor obtained her Ph.D. (1993) at the University of the Basque Country. After postdoctoral research at the University of Waterloo (Canada) with Prof. Victor Snieckus (1994-1995), she returned to the Organic Chemistry Dept. of the University of the Basque Country in Bilbao (1995), where she was promoted to Full Professor in 2010. Her current research interest is focused on the development of methodology based on organometallic chemistry and asymmetric catalysis, applied to the synthesis of heterocyclic systems, potentially active compounds, natural products or drugs.

Page 178 [©]AUTHOR(S)



Esther Lete studied chemistry at the University of the Basque Country (UPV/EHU), where she received her PhD in 1982. After a stay in University College London studying the chemistry and synthetic applications of carbanions, she took up a lectureship in organic chemistry at the University of the Basque Country and was promoted to Full Professor in 1997. Her research interests include organometallic chemistry and asymmetric catalysis with a focus on developing synthetic methodologies based on transition metal-catalyzed C-H activation, alkenylation, arylation or acylation reactions for the synthesis and functionalization of heterocyclic systems.

This paper is an open access article distributed under the terms of the Creative Commons Attribution (CC BY) license (http://creativecommons.org/licenses/by/4.0/)

Page 179 [©]AUTHOR(S)