

Efficient synthesis of novel 1-hydroxy-2,4,5-trisubstituted imidazole derivatives *via* a one-pot, four-component reaction between hydroxylamine, benzonitriles, arylglyoxals and cyclic 1,3-dicarbonyl compounds

Farzaneh Alizadeh-Bami, Mina Salehzadeh, Hossein Mehrabi,* and Reza Ranjbar-Karimi

Department of Chemistry, Vali-e-Asr University of Rafsanjan, 77176 Rafsanjan, Iran

E-mail: mehraby_h@yahoo.com

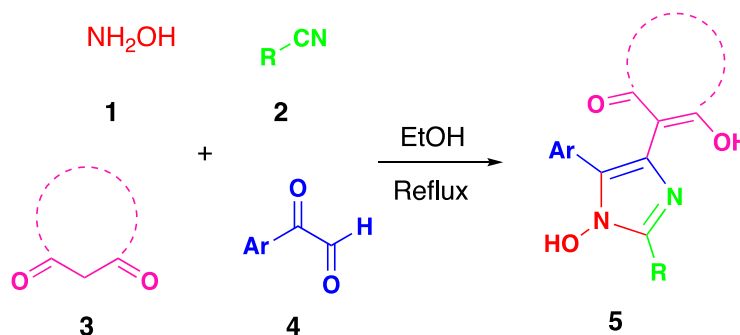
Received 05-25-2019

Accepted 07-22-2019

Published on line 08-04-2019

Abstract

A simple, and efficient procedure for the synthesis of novel 2,5-diaryl-1-hydroxy-1*H*-imidazol-4-yl derivatives *via* a one-pot, four-component reaction between hydroxylamine, benzonitriles, arylglyoxals and cyclic 1,3-dicarbonyl compounds (Meldrum's acid or dimedone) in ethanol under reflux conditions without using bases and catalysts is reported. All the products were obtained in good yields and their structures were established from their spectroscopic data.



Keywords: 1-Hydroxy-2,4,5-trisubstituted imidazoles, hydroxylamine, benzonitriles, arylglyoxals, 1,3-dicarbonyl compounds, dimedone, Meldrum's acid

Introduction

Hydroxy-imidazole derivatives have attracted great attention in recent years¹ due to their exhibiting a wide spectrum of biological activities such as the anti-HIV **A**,² anti-inflammatory **B**,³ antibacterial **C**,^{4,5} antiprotozoal **D**,⁶ and antihypertensive **E** agents (Figure 1).⁷

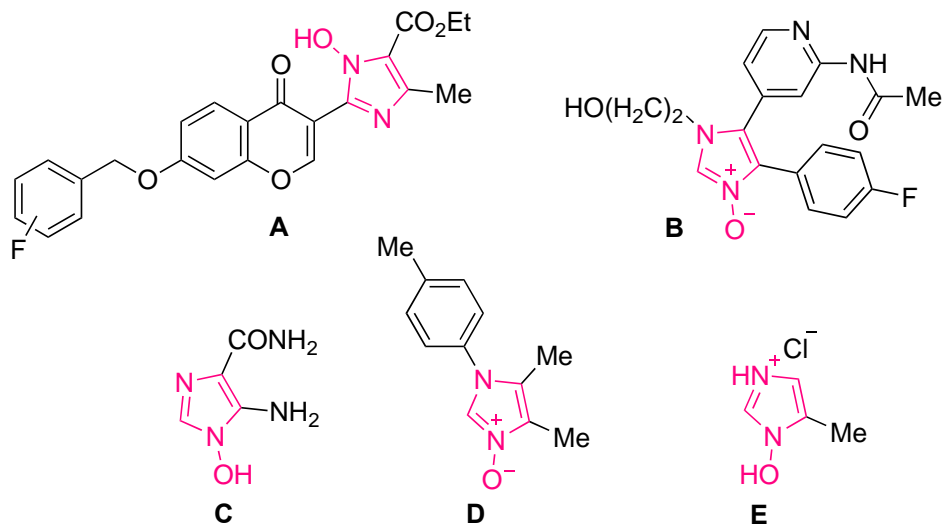


Figure 1. Selected bioactive molecules containing a 1-hydroxy-imidazole moiety.

Some 1-hydroxy-imidazole derivatives, such as metronidazole,^{8,9} are present in drugs for treatment of parasitic diseases and they have applications in biochemistry, dye production, corrosion science,¹⁰ and as transition metal chelating agents.¹¹ Also, 1-hydroxy-imidazoles may be used as insecticides or as plant growth regulators.^{12,13} As a result, studies on efficient syntheses of 1-hydroxy-imidazole derivatives have received much attention.

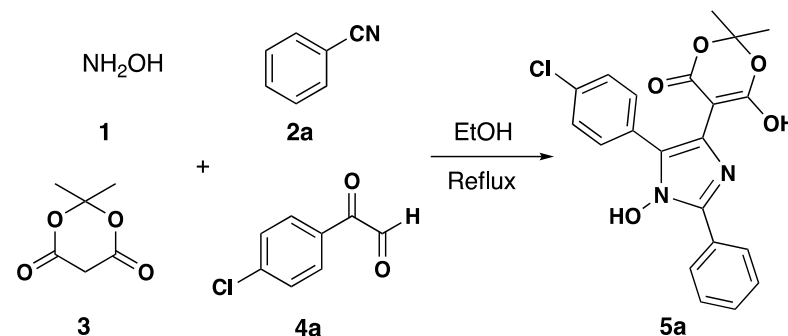
Over the past years, several successful methods have been reported for the preparation of 1-hydroxy imidazoles and related compounds. The mostly used methods are as follows: (a) condensations of α -hydroxyimino ketones with N-methyleneamines;¹⁴⁻¹⁶ (b) cyclocondensation of α -amino oxime derivatives with orthoesters;¹⁷ (c) reaction of 1,2-diimines with oxime derivatives;¹⁸ (d) condensation of α -hydroxyimino ketones with various methyldene alkylamines;¹⁹ (e) three-component reaction of α -hydroxyimino ketones with a primary amine and aldehyde derivatives;²⁰ (f) *via* directed lithiation and metal-halogen exchange;⁷ (g) [3+2] cycloaddition of oximino carbenoids with nitriles;²¹ (h) three-component coupling between α -hydroxyimino ketone, aldehydes and ammonium acetate;² (i) four-component reaction of benzil, aromatic aldehydes, an amine, and ammonium acetate;^{22,23} (j) condensation of benzil, an aldehyde, and ammonium acetate in the presence of different catalysts;^{24,25} and (k) one-pot [2+2+1] cycloannulation of 1,3-bis(het(aryl)monothio)-1,3-diketones, α -substituted methylamines and sodium nitrite.²⁶

However, many of these methods have one or more disadvantages, such as the use of hazardous organic solvents, long reaction times, low yields, tedious work-up procedures, and use of expensive catalysts. With this background in mind and in continuation of our previous work on the development of multicomponent approaches for the synthesis of new heterocycles,^{27,28} we describe a new strategy for the synthesis of 1-hydroxy-2,4,5-trisubstituted imidazoles by a one-pot, four-component reaction of a hydroxylamine, a benzonitriles, a cyclic 1,3-dicarbonyl compound, and an arylglyoxal.

Results and Discussion

To find the optimized conditions, we studied the synthesis of 5-(5-(4-chlorophenyl)-1-hydroxy-2-phenyl-1H-imidazol-4-yl)-6-hydroxy-2,2-dimethyl-4H-1,3-dioxin-4-one **5a** via the four-component reaction of hydroxylamine **1**, benzonitrile **2a**, Meldrum's acid **3**, and 4-chlorophenylglyoxal **4a**, with a 2.0:1.0:1.0:1.0 molar ratio, under a variety of conditions (Table 1).

Table 1. Optimization of the reaction conditions



Entry	Solvent	Temp.(°C) ^a	Yield (%) ^b
1	H ₂ O	r.t.	Trace
2	CH ₃ CN	r.t.	Trace
3	DMF	r.t.	Trace
4	THF	r.t.	Trace
5	MeOH	r.t.	Trace
6	EtOH	r.t.	Trace
7	H ₂ O	reflux	10
8	CH ₃ CN	reflux	13
9	DMF	reflux	30
10	THF	reflux	15
11	MeOH	reflux	25
12	EtOH	reflux	82
13	EtOH	reflux ^c	82

^a Reaction conditions: **1** (2.0 mmol), **2a** (1.0 mmol), **3** (1.0 mmol), **4a** (1.0 mmol), solvent volume 10.0 mL and reaction time was 4 h.

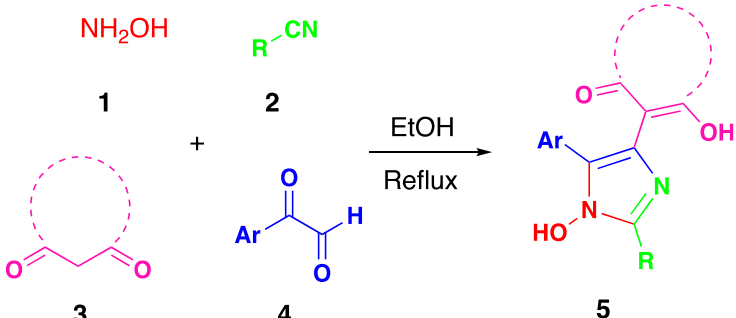
^b Isolated yields.

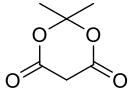
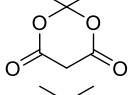
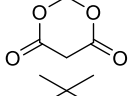
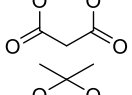
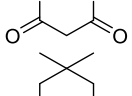
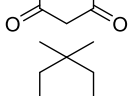
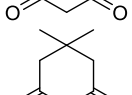
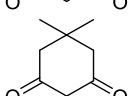
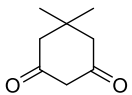
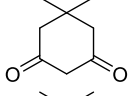
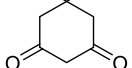

^c Reaction time was 24 h.

When the reaction was carried out in a variety of solvents: water, acetonitrile, *N,N*-dimethylformamide (DMF), tetrahydrofuran (THF), methanol, and ethanol (Table 1, entries 1-6) at room temperature, only a trace of product was obtained but when the reaction was carried out in water, acetonitrile, DMF, THF, methanol, and ethanol at reflux, the product was obtained in yields of 10%, 13%, 30%, 15%, 25%, and 82% respectively (Table 1, entries 7-12). Extending the reaction time in refluxing ethanol did not improve the yield (Table 1, entry 13). Having optimized conditions in hand, we now explored the scope of this novel transformation for various substituted benzonitriles **2**, and arylglyoxals **4** and the results are summarized in Table 2.

As can be seen from Table 2, the nature of the benzonitriles and the arylglyoxal were important. When the benzonitrile, and especially the arylglyoxal, carried electron-withdrawing groups (for example, halide and nitro), higher yields were achieved.

Table 2. Synthesis of 1-hydroxy-2,4,5-trisubstituted imidazole derivatives



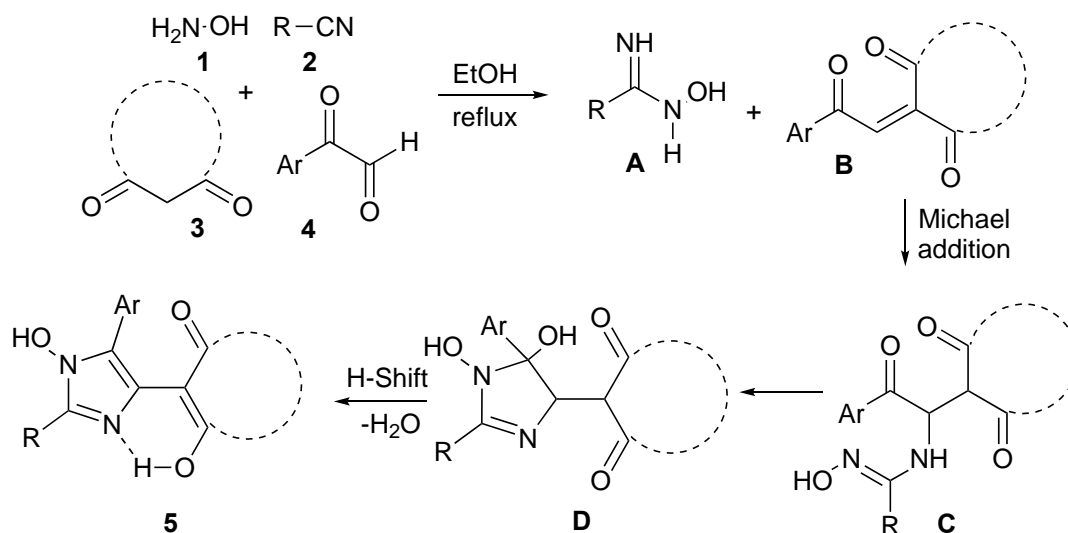
Product	R	1,3-Dicarbonyl compound	Ar	Yield(%) ^{a,b}
5a	C ₆ H ₅		4-ClC ₆ H ₄	82
5b	CH ₂ C ₆ H ₅		4-CH ₃ C ₆ H ₄	65
5c	2-ClC ₆ H ₄		4-ClC ₆ H ₄	85
5d	4-OCH ₃ C ₆ H ₄		4-ClC ₆ H ₄	72
5e	C ₆ H ₅		4-BrC ₆ H ₄	76
5f	C ₆ H ₅		4-ClC ₆ H ₄	78
5g	C ₆ H ₅		C ₆ H ₅	70
5h	C ₆ H ₅		4-CH ₃ C ₆ H ₄	68
5i	4-BrC ₆ H ₄		4-ClC ₆ H ₄	82
5j	4-BrC ₆ H ₄		4-CH ₃ C ₆ H ₄	72
5k	4-BrC ₆ H ₄		C ₆ H ₅	75
5l	4-BrC ₆ H ₄		4-NO ₂ C ₆ H ₄	87

^a Isolated yields.

^b Reaction time was 4 h.

All the synthesized compounds were unknown and were characterized by ^1H and ^{13}C NMR, IR, CHN analysis and melting points. For instance, the ^1H NMR spectrum of the compound **5a** consisted of a singlet at δ 1.64 ppm for the methyl groups in the Meldrum's acid unit and a singlet that integrated for one hydrogen was observed at δ 2.06 ppm for the hydroxy proton. The aromatic protons resonated in the region δ 7.51–8.04 ppm and a broad singlet that integrated for one hydrogen was observed at δ 14.10 ppm for the hydroxy proton. The ^{13}C NMR spectrum of compound **5a** exhibited 16 distinct signals in agreement with the proposed structure. In the IR spectrum, the hydroxyl and the carbonyl lactone absorption were observed at 3424 and 1639 cm^{-1} . Partial assignments of these resonances for the other products are given in the Experimental Section.

The possible mechanism for the synthesis of 1-hydroxy-2,4,5-trisubstituted imidazole derivatives **5** is illustrated in Scheme 1. Firstly, intermediate **A** is formed by the addition of the hydroxylamine **1** to the benzonitrile **2**. Also, intermediate **B** is formed by means of a Knoevenagel condensation between the arylglyoxal **3** and 1,3-dicarbonyl compound **4**, Meldrum's acid or dimedone. Then, Michael addition of amidoxime **A** (as Michael donor) to α,β -unsaturated γ -dicarbonyl species **B** (as Michael acceptor) provides intermediate **C**, which subsequently undergoes intramolecular nucleophilic addition to form intermediate **D**. In the last step, 1-hydroxy-2,4,5-trisubstituted imidazole derivative **5** is formed by elimination of H_2O and intramolecular H-shift.



Scheme 1. Proposed mechanism of the reaction.

Conclusions

We have successfully developed a novel and four-component reaction for synthesis of 1-hydroxy-2,4,5-trisubstituted imidazoles *via* hydroxylamine, benzonitriles, arylglyoxal and Meldrum's acid or dimedone in ethanol under reflux conditions. This efficient strategy has the advantages of catalyst-free, easy work-up, high yields, short reaction time, and an environmentally benign procedure.

Experimental Section

General. All chemicals were purchased from Aldrich and Merck with high-grade quality, and used without any purification. All melting points were obtained by Barnstead Electrothermal 9200 apparatus and are uncorrected. The reactions were monitored by TLC and all yields refer to isolated products. NMR spectra were obtained on a Varian 500 MHz spectrometer (^1H NMR at 500 MHz, ^{13}C NMR at 125 MHz) in $\text{DMSO}-d_6$ using TMS as an internal standard. Infrared spectra were recorded on a Bruker FT-IR Equinax-55 spectrophotometer in KBr with absorption in cm^{-1} . Elemental analyses were performed using a Carlo Erba EA 1108 instrument. All products were characterized by their spectroscopic and physical data.

General procedure for the synthesis of 1-hydroxy-2,4,5-trisubstituted imidazole derivatives.

A mixture of hydroxylamine (**1**) (2.0 mmol) and benzonitrile (**2**) (1.0 mmol) was stirred in EtOH (10 mL) at reflux for 3 h to give the amidoxime. Then, Meldrum's acid (**3**) (1.0 mmol) and an arylglyoxal (**4**) (1.0 mmol) were added, and the resulting mixture stirred at reflux for 1 h. After completion of the reaction, determined by TLC analysis, the solvent was removed under reduced pressure, and the resulting crude product was purified by recrystallization from EtOH to give the pure compounds **5a–I** (65–87%).

5-(5-(4-Chlorophenyl)-1-hydroxy-2-phenyl-1*H*-imidazol-4-yl)-6-hydroxy-2,2-dimethyl-4*H*-1,3-dioxin-4-one (5a). mp 213–215 °C. IR ν/cm^{-1} (KBr): 3424, 2991, 1639. ^1H NMR (500 MHz, $\text{DMSO}-d_6$): δ 1.64 (s, 6H, 2CH₃), 2.06 (s, 1H, OH), 7.51 (d, *J* 10.0 Hz, 2H, ArH), 7.55 (s, 2H, ArH), 7.56 (d, *J* 5.0 Hz, 2H, ArH), 7.63 (s, 1H, ArH), 8.04 (m, 2H, ArH), 14.10 (s, 1H, OH) ppm. ^{13}C NMR (125 MHz, $\text{DMSO}-d_6$): δ 26.2, 102.2, 122.3, 125.4, 126.5, 128.5, 129.1, 129.3, 129.8, 131.5, 131.5, 131.8, 135.9, 161.8, 165.3, 196.5 ppm. Anal. Calcd for $\text{C}_{21}\text{H}_{17}\text{ClN}_2\text{O}_5$ (412.83): C, 61.10; H, 4.15; N, 6.79. Found: C, 61.24; H, 4.17; N, 6.75%.

5-(2-Benzyl-1-hydroxy-5-(*p*-tolyl)-1*H*-imidazol-4-yl)-6-hydroxy-2,2-dimethyl-4*H*-1,3-dioxin-4-one (5b). mp 208–211 °C. IR ν/cm^{-1} (KBr): 3432, 2998, 1667; ^1H NMR (500 MHz, $\text{DMSO}-d_6$): δ 1.22 (s, 6H, 2CH₃), 1.58 (s, 3H, CH₃), 2.07 (s, 1H, OH), 3.76 (s, 2H, CH₂), 6.67 (d, *J* 10.0 Hz, 2H, ArH), 6.78 (d, *J* 10.0 Hz, 1H, ArH), 6.82 (s, 2H, ArH), 6.84 (d, *J* 7.9 Hz, 2H, ArH), 6.92 (d, 2H, *J* 7.9 Hz, ArH), 13.31 (s, 1H, OH) ppm. ^{13}C NMR (125 MHz, $\text{DMSO}-d_6$): δ 20.8, 25.6, 28.9, 62.6, 101.7, 123.2, 123.7, 125.8, 126.1, 127.1, 128.3, 128.5, 128.6, 133.6, 136.1, 137.6, 165.1, 191.2 ppm. Anal. Calcd for $\text{C}_{23}\text{H}_{22}\text{N}_2\text{O}_5$ (406.44): C, 67.97; H, 5.46; N, 6.89. Found: C, 67.19; H, 5.50; N, 6.91%.

5-(2-(2-Chlorophenyl)-5-(4-chlorophenyl)-1-hydroxy-1*H*-imidazol-4-yl)-6-hydroxy-2,2-dimethyl-4*H*-1,3-dioxin-4-one (5c). mp 204–206 °C. IR ν/cm^{-1} (KBr): 3420, 2987, 1609; ^1H NMR (500 MHz, $\text{DMSO}-d_6$): δ 1.05 (s, 1H, OH), 1.65 (s, 6H, 2CH₃), 7.55 (d, *J* 5.0 Hz, 2H, ArH), 7.64 (d, *J* 5.0 Hz, 2H, ArH), 7.71 (t, 2H, ArH), 7.78 (d, *J* 6.9 Hz, 1H, ArH), 7.87 (d, *J* 7.7 Hz, 1H, ArH), 13.85 (s, 1H, OH) ppm. ^{13}C NMR (125 MHz, $\text{DMSO}-d_6$): δ 26.3, 69.2, 102.0, 111.8, 115.6, 122.4, 128.1, 128.4, 128.8, 129.0, 130.5, 133.6, 134.0, 134.7, 135.1, 144.2, 164.8, 214.0 ppm. Anal. Calcd for $\text{C}_{21}\text{H}_{16}\text{Cl}_2\text{N}_2\text{O}_5$ (447.27): C, 56.39; H, 3.61; N, 6.26%.

5-(5-(4-Chlorophenyl)-1-hydroxy-2-(4-methoxyphenyl)-1*H*-imidazol-4-yl)-6-hydroxy-2,2-dimethyl-4*H*-1,3-dioxin-4-one (5d). mp 203–205 °C. IR ν/cm^{-1} (KBr): 3422, 2938, 1610. ^1H NMR (500 MHz, $\text{DMSO}-d_6$): δ 1.61 (s, 6H, 2CH₃), 2.08 (s, 1H, OH), 3.86 (s, 3H, CH₃), 7.20 (d, *J* 9.0 Hz, 2H, ArH), 7.54 (d, *J* 8.6 Hz, 2H, ArH), 7.69 (d, *J* 8.6 Hz, 2H, ArH), 8.04 (d, *J* 9.0 Hz, 2H, ArH), 13.51 (s, 1H, OH) ppm. ^{13}C NMR (125 MHz, $\text{DMSO}-d_6$): δ 26.3, 56.0, 68.1, 101.7, 111.3, 115.0, 126.6, 128.4, 128.6, 128.8, 129.2, 130.4, 133.2, 136.9, 141.1, 164.9, 217.0 ppm. Anal. Calcd for $\text{C}_{22}\text{H}_{19}\text{ClN}_2\text{O}_6$ (442.85): C, 59.67; H, 4.32; N, 6.33. Found: C, 59.79; H, 4.33; N, 6.28%.

5-(5-(4-Bromophenyl)-1-hydroxy-2-phenyl-1*H*-imidazol-4-yl)-6-hydroxy-2,2-dimethyl-4*H*-1,3-dioxin-4-one (5e). mp 218–220 °C. IR ν/cm^{-1} (KBr): 3426, 2986, 1639. ^1H NMR (500 MHz, $\text{DMSO}-d_6$): δ 1.63 (s, 6H, 2CH₃),

2.08 (s, 1H, OH), 7.55 (d, *J* 5.0 Hz, 2H, ArH), 7.64 (d, *J* 5.0 Hz, 2H, ArH), 7.68 (s, 1H, ArH), 7.70 (d, *J* 10.0 Hz, 2H, ArH), 8.07 (d, *J* 10.0 Hz, 2H, ArH), 13.75 (s, 1H, OH) ppm. ¹³C NMR (125 MHz, DMSO-*d*₆): δ 26.3, 78.7, 101.8, 127.4, 128.7, 128.9, 129.3, 129.5, 131.4, 131.7, 132.8, 133.9, 136.7, 140.7, 164.9, 187.4 ppm. Anal. Calcd for C₂₁H₁₇BrN₂O₅ (457.28): C, 55.16; H, 3.75; N, 6.13. Found: C, 55.24; H, 3.77; N, 6.08%.

2-(5-(4-Chlorophenyl)-1-hydroxy-2-phenyl-1*H*-imidazol-4-yl)-3-hydroxy-5,5-dimethylcyclohex-2-en-1-one (5f). mp 205-207 °C. IR ν/cm⁻¹ (KBr): 3449, 2954, 1694. ¹H NMR (500 MHz, DMSO-*d*₆): δ 1.09 (s, 6H, 2CH₃), 2.59 (s, 1H, OH), 3.17 (s, 2H, CH₂), 3.32 (d, 2H, CH₂), 7.55 (d, *J* 5.0 Hz, 2H, ArH), 7.57 (s, 1H, ArH), 7.61 (d, *J* 10.0 Hz, 2H, ArH), 7.81 (d, *J* 5.0 Hz, 2H, ArH), 8.43 (d, *J* 10.0 Hz, 2H, ArH), 14.01 (s, 1H, OH) ppm. ¹³C NMR (125 MHz, DMSO-*d*₆): δ 28.1, 32.9, 45.7, 51.4, 120.7, 129.2, 129.4, 129.6, 131.3, 132.9, 133.5, 136.0, 139.5, 164.4, 165.5, 173.5, 192.2, 196.7 ppm. Anal. Calcd for C₂₃H₂₁ClN₂O₃ (408.88): C, 67.56; H, 5.18; N, 6.58. Found: C, 67.72; H, 5.23; N, 6.56%.

3-Hydroxy-2-(1-hydroxy-2,5-diphenyl-1*H*-imidazol-4-yl)-5,5-dimethylcyclohex-2-en-1-one (5g). mp 188-190 °C. IR ν/cm⁻¹ (KBr): 3362, 2952, 1690. ¹H NMR (500 MHz, DMSO-*d*₆): δ 1.09 (s, 6H, 2CH₃), 2.49 (s, 1H, OH), 2.59 (s, 2H, CH₂), 3.18 (s, 2H, CH₂), 7.53 (d, *J* 10.0 Hz, 2H, ArH), 7.54 (d, *J* 10.0 Hz, 2H, ArH), 7.59 (m, 1H, ArH), 7.67 (m, 1H, ArH), 7.78 (d, *J* 5.0 Hz, 2H, ArH), 8.41 (d, *J* 10.0 Hz, 2H, ArH), 14.10 (s, 1H, OH) ppm. ¹³C NMR (125 MHz, DMSO-*d*₆): δ 28.1, 32.8, 45.7, 51.5, 120.7, 129.1, 129.2, 129.4, 129.5, 132.8, 134.5, 134.8, 136.1, 164.9, 165.5, 173.4, 193.2, 196.6 ppm. Anal. Calcd for C₂₃H₂₂N₂O₃ (374.44): C, 73.78; H, 5.92; N, 7.48. Found: C, 73.66; H, 5.91; N, 7.44%.

3-Hydroxy-2-(1-hydroxy-2-phenyl-5-(*p*-tolyl)-1*H*-imidazol-4-yl)-5,5-dimethylcyclohex-2-en-1-one (5h). mp 150-153 °C. IR ν/cm⁻¹ (KBr): 3450, 2958, 1682. ¹H NMR (500 MHz, DMSO-*d*₆): δ 1.17 (s, 6H, 2CH₃), 2.05 (s, 1H, OH), 2.42 (s, 3H, CH₃), 2.55 (s, 2H, CH₂), 3.14 (s, 2H, CH₂), 7.26 (s, 2H, ArH), 7.50 (m, 2H, ArH), 7.52 (d, *J* 8.3 Hz, 1H, ArH), 7.72 (d, *J* 7.0 Hz, 2H, ArH), 8.56 (d, *J* 7.0 Hz, 2H, ArH), 13.81 (s, 1H, OH) ppm. ¹³C NMR (125 MHz, DMSO-*d*₆): δ 21.8, 28.3, 32.7, 46.3, 52.0, 117.2, 120.4, 128.6, 129.4, 129.4, 132.1, 136.1, 138.9, 144.7, 148.5, 165.6, 172.0, 195.5, 197.5 ppm. Anal. Calcd for C₂₄H₂₄N₂O₃ (388.47): C, 74.21; H, 6.23; N, 7.21. Found: C, 74.37; H, 6.29; N, 7.18%.

2-(2-(4-Bromophenyl)-5-(4-chlorophenyl)-1-hydroxy-1*H*-imidazol-4-yl)-3-hydroxy-5,5-dimethylcyclohex-2-en-1-one (5i). mp 192-194 °C. IR ν/cm⁻¹ (KBr): 3425, 2956, 1654. ¹H NMR (500 MHz, DMSO-*d*₆): δ 0.79 (s, 3H, CH₃), 0.81 (s, 3H, CH₃), 2.11 (s, 2H, CH₂), 2.31 (s, 2H, CH₂), 2.66 (s, 1H, OH), 7.03 (d, *J* 8.7 Hz, 2H, ArH), 7.11 (d, *J* 8.6 Hz, 2H, ArH), 7.42 (d, *J* 8.7 Hz, 2H, ArH), 7.59 (d, *J* 8.6 Hz, 2H, ArH), 13.05 (s, 1H, OH) ppm. ¹³C NMR (125 MHz, DMSO-*d*₆): δ 27.9, 28.0, 30.3, 51.7, 51.9, 104.0, 109.6, 125.1, 126.0, 127.7, 128.3, 129.2, 132.2, 134.1, 136.7, 156.3, 179.0, 199.2, 199.9 ppm.

2-(2-(4-Bromophenyl)-1-hydroxy-5-(*p*-tolyl)-1*H*-imidazol-4-yl)-3-hydroxy-5,5-dimethylcyclohex-2-en-1-one (5j). mp 193-195 °C. IR ν/cm⁻¹ (KBr): 3432, 2954, 1654. ¹H NMR (500 MHz, DMSO-*d*₆): δ 0.84 (s, 3H, CH₃), 0.87 (s, 3H, CH₃), 2.12 (s, 3H, CH₃), 2.15 (s, 2H, CH₂), 2.37 (s, 2H, CH₂), 2.54 (s, 1H, OH), 6.92 (d, *J* 8.0 Hz, 2H, ArH), 7.10 (d, *J* 8.4 Hz, 2H, ArH), 7.48 (d, *J* 8.0 Hz, 2H, ArH), 7.66 (d, *J* 8.4 Hz, 2H, ArH), 13.15 (s, 1H, OH) ppm. ¹³C NMR (125 MHz, DMSO-*d*₆): δ 21.0, 28.0, 28.1, 30.3, 51.8, 51.9, 104.6, 109.7, 124.3, 125.4, 127.5, 128.9, 129.1, 132.2, 134.9, 138.3, 155.8, 180.1, 199.1, 200.0 ppm. Anal. Calcd for C₂₄H₂₃BrN₂O₃ (467.36): C, 61.68; H, 4.96; N, 5.99. Found: C, 61.70; H, 4.99; N, 6.04%.

2-(2-(4-Bromophenyl)-1-hydroxy-5-phenyl-1*H*-imidazol-4-yl)-3-hydroxy-5,5-dimethylcyclohex-2-en-1-one (5k). mp 197-199 °C. IR ν/cm⁻¹ (KBr): 3433, 2924, 1655. ¹H NMR (500 MHz, DMSO-*d*₆): δ 0.86 (s, 3H, CH₃), 0.90 (s, 3H, CH₃), 2.18 (s, 2H, CH₂), 2.40 (s, 1H, OH), 2.50 (s, 2H, CH₂), 7.15 (d, *J* 5.0 Hz, 2H, ArH), 7.25 (s, 2H, ArH), 7.52 (d, *J* 5.0 Hz, 2H, ArH), 7.55 (s, 1H, ArH), 7.69 (d, *J* 7.1 Hz, 2H, ArH), 13.18 (s, 1H, OH) ppm. ¹³C NMR (125 MHz, DMSO-*d*₆): δ 28.0, 28.0, 30.4, 51.8, 51.9, 104.7, 117.0, 124.4, 127.7, 128.2, 128.5, 129.2, 130.7, 132.2, 132.2, 138.7, 156.0, 180.0, 199.1 ppm.

2-(2-(4-Bromophenyl)-1-hydroxy-5-(4-nitrophenyl)-1H-imidazol-4-yl)-3-hydroxy-5,5-dimethyl cyclohex-2-en-1-one (5I). mp 196-198 °C. IR ν/cm^{-1} (KBr): 3424, 2957, 1660. ^1H NMR (500 MHz, DMSO- d_6): δ 1.04 (s, 3H, CH₃), 1.07 (s, 3H, CH₃), 1.18 (s, 1H, OH), 2.35 (s, 2H, CH₂), 2.58 (s, 2H, CH₂), 7.61 (m, 2H, ArH), 7.68 (d, J 8.1 Hz, 2H, ArH), 7.83 (d, J 8.1 Hz, 2H, ArH), 8.18 (d, J 8.3 Hz, 2H, ArH), 13.32 (s, 1H, OH) ppm. ^{13}C NMR (125 MHz, DMSO- d_6): δ 28.1, 28.3, 30.6, 51.9, 52.1, 104.0, 109.8, 123.7, 124.9, 125.7, 128.4, 129.3, 132.5, 145.1, 148.0, 157.3, 178.5, 199.5, 200.4 ppm. Anal. Calcd for C₂₃H₂₀BrN₃O₅ (498.33): C, 55.44; H, 4.05; N, 8.43. Found: C, 55.27; H, 4.01; N, 8.37%.

Supplementary Material

The Experimental Section and the ^1H and ^{13}C NMR spectra for compounds **5a-I** can be found using the link "Supplementary Material" in the journal issue contents page.

References

1. Mloston, G.; Jasinski, M.; Linden, A.; Heimgartner, H. *Helv. Chim. Acta* **2006**, *89*, 1304.
<https://doi.org/10.1002/hlca.200690129>
2. Nikitina, P. A.; Tkach, I. I.; Knyazhanskaya, E. S.; Gottikh, M. B.; Perevalov, V. P. *Pharm. Chem. J.* **2016**, *50*, 513.
<https://doi.org/10.1007/s11094-016-1479-x>
3. Laufer, S. A.; Zimmermann, W.; Ruff, K. J. *J. Med. Chem.* **2004**, *47*, 6311.
<https://doi.org/10.1021/jm0496584>
4. Harnden, M. R.; Jennings, L. J.; Mckie, C. M.; Parkin, A. *Synthesis* **1990**, *10*, 893.
<https://doi.org/10.1055/s-1990-27045>
5. Khan, M. S.; Siddiqui, S. A.; Siddiqui, M. S.; Goswami, U.; Srinivasan, K. V.; Khan, M. I. *Chem. Biol. Drug. Des.* **2008**, *72*, 197.
<https://doi.org/10.1111/j.1747-0285.2008.00691.x>
6. Aguirre, G.; Boiani, M.; Cerecetto, H.; Gerpe, A.; Gonzalez, M.; Sainz, Y. F.; Denicola, A.; De Ocariz, C. O.; Nogal, J. J.; Montero, D.; Escario, J. A. *Arch. Pharm. Pharm. Med. Chem.* **2004**, *337*, 259.
<https://doi.org/10.1002/ardp.200300840>
7. Eriksen, B. L.; Vedso, P.; Begtrup, M. *J. Org. Chem.* **2001**, *66*, 8344.
<https://doi.org/10.1021/jo001554n>
8. Boiani, M.; Gonzalez, M. *Mini-Rev. Med. Chem.* **2005**, *5*, 409.
<https://doi.org/10.2174/1389557053544047>
9. Cerecetto, H.; Gonzalez, M. *Curr. Top. Med. Chem.* **2002**, *2*, 1187.
<https://doi.org/10.2174/1568026023393066>
10. Davila-Jimenez, M. M.; Elizalde-Gonzalez, M. P.; Garcia-Diaz, S. J. *Liq. Chromatogr. R. T.* **1998**, *21*, 1629.
<https://doi.org/10.1080/10826079808001249>
11. Lukomska-Rogala, M.; Rybarczyk-Pirek, A. J.; Ejsmont, K.; Jasinski, M.; Palusiak, M. *Struct. Chem.* **2017**, *28*, 1229.
<https://doi.org/10.1007/s11224-017-0935-x>

12. Begtrup, M. *Adv. Heterocycl. Chem.* **2012**, 106, 1.
<https://doi.org/10.1016/B978-0-12-396531-8.00001-8>
13. Rybarczyk-Pirek, A. J.; Lukomska, M.; Ejsmont, K.; Jasinski, M.; Palusiak, M. *Struct. Chem.* **2014**, 25, 979.
<https://doi.org/10.1007/s11224-014-0404-8>
14. Mloston, G.; Gendek, T.; Heimgartner, H. *Helv. Chim. Acta* **1998**, 81, 1585.
[https://doi.org/10.1002/\(SICI\)1522-2675\(19980909\)81:9<1585::AID-HLCA1585>3.0.CO;2-N](https://doi.org/10.1002/(SICI)1522-2675(19980909)81:9<1585::AID-HLCA1585>3.0.CO;2-N)
15. Jasinski, M.; Mloston, G.; Mucha, P.; Linden, A.; Heimgartner, H. *Helv. Chim. Acta* **2007**, 90, 1765.
<https://doi.org/10.1002/hlca.200790186>
16. Antonova, M. M.; Baranov, V. V.; Nelyubina, Y. V.; Kravchenko, A. N. *Chem. Heterocycl. Comp.* **2014**, 50, 1203.
<https://doi.org/10.1007/s10593-014-1583-3>
17. Cerecetto, H.; Gerpe, A.; Gonzalez, M.; Sainz, Y. F.; Piro, O. E.; Castellano, E. E. *Synthesis* **2004**, 16, 2678.
<https://doi.org/10.1055/s-2004-831212>
18. Alcazar, J.; Begtrup, M.; De La Hoz, A. *J. Chem. Soc.* **1995**, 19, 2467.
<https://doi.org/10.1039/p19950002467>
19. Mloston, G.; Celeda, M.; Prakash, G. S.; Olah, G. A.; Heimgartner, H. *Helv. Chim. Acta* **2000**, 83, 728.
[https://doi.org/10.1002/\(sici\)1522-2675\(20000412\)83:4<728::aid-hlca728>3.0.co;2-b](https://doi.org/10.1002/(sici)1522-2675(20000412)83:4<728::aid-hlca728>3.0.co;2-b)
20. Volkamer, K.; Zimmermann, H. W. *Chem. Ber.* **1969**, 102, 4177.
<https://doi.org/10.1002/cber.19691021225>
21. Kuruba, B. K.; Vasanthkumar, S.; Emmanuvel, L. *Synth. Commun.* **2016**, 46, 799.
<https://doi.org/10.1080/00397911.2016.1176200>
22. Rajkumar, R.; Kamaraj, A.; Krishnasamy, K. *Journal of Taibah University for Science.* **2015**, 9, 498.
<https://doi.org/10.1016/j.jtusci.2014.12.001>
23. Hasaninejad, A.; Zare, A.; Shekouhy, M.; Ameri-Rad, J. *J. Comb. Chem.* **2010**, 12, 844.
<https://doi.org/10.1021/cc100097m>
24. Sharma, S. D.; Hazarika, P.; Konwar, D. *Tetrahedron Lett.* **2008**, 49, 2216.
<https://doi.org/10.1016/j.tetlet.2008.02.053>
25. Gandhare, N. V.; Chaudhary, R.G.; Meshram, V. P.; Tanna, J. A.; Lade, S.; Gharpure, M. P.; Juneja, H. D. *J. Chin. Adv. Mater. Soc.* **2015**, 3, 270.
<https://doi.org/10.1080/22243682.2015.1068134>
26. Yugandar, S.; Konda, S.; Parameshwarappa, G.; Ila, H. *J. Org. Chem.* **2016**, 81, 5606.
<https://doi.org/10.1021/acs.joc.6b00938>
27. Mehrabi, H.; Alizadeh-Bami, F.; Ranjbar-Karimi, R. *J. Iran. Chem. Soc.* **2018**, 15, 1961.
<https://doi.org/10.1007/s13738-018-1393-0>
28. Mehrabi, H.; Najafian-Ashrafi, F.; Ranjbar-Karimi, R. *Arkivoc* **2018**, (iii), 191.
<https://doi.org/10.24820/ark.5550190.p010.404>