Oxindole as starting material in organic synthesis

Ghodsi Mohammadi Ziarani,^{a,*} Parisa Gholamzadeh,^a Negar Lashgari,^{a,b} and Parvin Hajiabbasi^a

 ^a Department of Chemistry, Alzahra University, Vanak Square, P.O. Box 1993891176, Tehran, Iran
 ^b School of Chemistry, College of Science, University of Tehran, P.O. Box 14155-6455, Tehran, Iran
 E-mail: <u>gmziarani@hotmail.com</u>; <u>gmohammadi@alzahra.ac.ir</u>

DOI: <u>http://dx.doi.org/10.3998/ark.5550190.p008.074</u>

Abstract

This review highlights the advances in the use of oxindole as starting material in the synthesis of various organic compounds and drugs. The reactions can be performed on different reactive sites of oxindole which are the carbonyl group, C-3 site, nitrogen atom, and aromatic ring. In addition, the roles of oxindole in one-pot and domino reactions are discussed.

Keywords: Oxindole, cat's claw, one-pot reactions, domino reactions, Vilsmeier reactions

Table of Contents

- 1. Introduction
- 2. Reactions on the C-3 Site
 - 2.1. Condensation reactions
 - 2.1.1. Knoevenagel condensations
 - 2.1.2. Condensation reactions of oxindole with isatin derivatives
 - 2.1.3. Condensation reactions with ninhydrin
 - 2.1.4. Condensation reactions with carbaldehydes
 - 2.1.5. Condensation reactions with esters and nitriles
 - 2.2. Reactions with halogenated compounds
 - 2.3. Reactions with alcohols
 - 2.4. Michael additions
 - 2.5. Reactions with nitriles
- 3. Reactions on the Nitrogen Atom
 - 3.1. Reactions with halogen compounds
 - 3.2. Reactions with alcohols

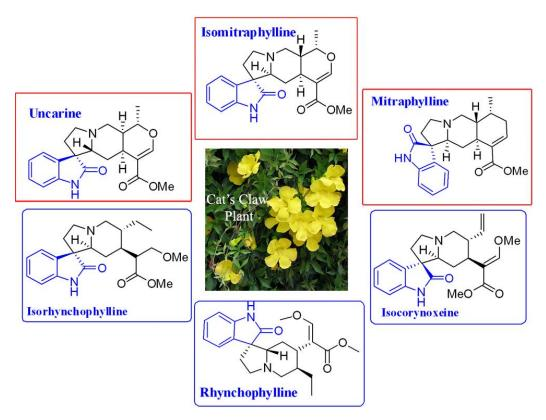
- 3.3. Reactions with anhydrides
- 3.4. Reactions with alkynes
- 3.5. Competition between C-3 and nitrogen alkylation
- 4. Reactions on the Carbonyl Site
 - 4.1. Reactions at the carbonyl carbon
 - 4.2. Reactions on the carbonyl oxygen
 - 4.3. Competition between acylation at nitrogen and the carbonyl group
- 5. Reactions on the Aromatic Ring
 - 5.1. Bromination of oxindole
 - 5.2. Acylation of oxindole
 - 5.3. Hydroxylation of oxindole
 - 5.4. Oxindole sulfones and sulfonamides
- 6. Simultaneous Participation of More than One Site in Reactions
 - 6.1. C-3 and carbonyl group
 - 6.2. C-3 and nitrogen atom
 - 6.3. Carbonyl group and nitrogen atom
 - 6.4. C-3 atom and aromatic ring
 - 6.5. Participation of three sites in reaction
 - 6.6. Vilsmeier reactions of oxindole
- 7. One-Pot Reactions
- 8. Domino Reactions
- 9 Conclusions
- 10 Acknowledgements

References

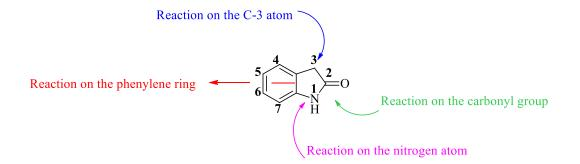
1. Introduction

Oxindole is the core structure in a variety of natural products and drugs. For example there are two groups of oxindole alkaloids in the cat's claw plant *Uncaria tomentosa* (Rubiaceae): pentacyclic oxindole alkaloids (POAs) and tetracyclic oxindole alkaloids (TOAs). POAs include pteropodine, isopteropodine, speciophylline, uncarine F, mitraphylline, and isomitraphylline, and TOAs include rhynchophylline, isorhynchophylline, corynoxeine, and isocorynoxeine (Scheme 1). Cat's claw is a woody, tropical vine indigenous to the Amazon rainforest and other tropical areas of South and Central America. It is used for the treatment of infection, cancer, gastric ulcers, arthritis and other inflammatory processes.¹⁻⁵

Oxindole derivatives⁶ have demonstrated significant potential for use in a wide range of biological applications such as NMDA antagonist⁷ and calcium channel blockers⁸ as well as anti-angiogenic,⁹ anti-cancer,¹⁰ and analgesic effects.¹¹



As shown in Scheme 2, oxindole is reactive at four different positions, specifically the nitrogen atom 1, carbonyl group 2, carbon atom 3, and the aromatic ring.



Scheme 2. Four positions of oxindole reactivity.

Oxindole and its derivatives are also versatile substrates in one-pot and domino reactions. In this review the focus is on the applications of oxindole in various organic reactions.

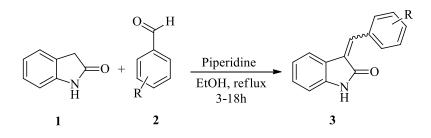
2. Reactions on the C-3 site

In oxindole, C-3 has two acidic hydrogen atoms that can be reacted separately or together. These

reactions can be divided into condensation reactions, Michael addition reactions, as well as reactions with nitriles, alcohols, and halogenated compounds.

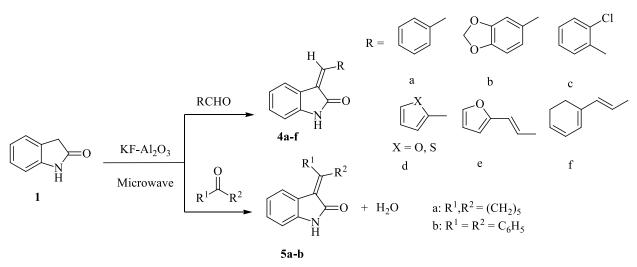
2.1. Condensation reactions

2.1.1. Knoevenagel condensations. Condensation reactions of oxindole **1** and benzaldehyde derivatives **2** in the presence of piperidine were reported by Wahl and Bagard in 1909 (Scheme 3).¹²⁻¹⁴ This reaction was also examined under reflux conditions in EtOH in the presence and absence of piperidine.¹⁵⁻¹⁷



Scheme 3

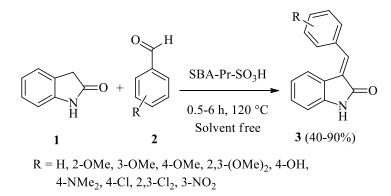
Many years later, in 1998, aldehydes and ketones were condensed with oxindole **1** in the presence of KF-Al₂O₃ and under microwave irradiation, forming good yields of products (81-94%) (Scheme 4). These condensation products **4** and **5** are useful for their biological properties and they can be used as synthesis in organic synthesis.¹⁸



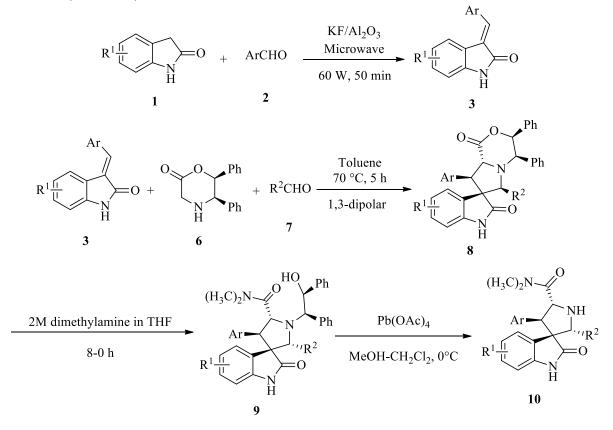
Scheme 4

In 2012, Mohammadi Ziarani and coworkers performed condensation reaction of oxindole **1** with benzaldehyde derivatives **2** in the presence of sulfonic acid functionalized nanoporous silica (SBA-Pr-SO₃H) under solvent-free condition to generate *E*-isomer of compound **3** (Scheme 5).¹⁹

In a related study, compounds 3 were synthesized by condensation of oxindole 1 with several aromatic aldehydes 2. Subsequent asymmetric 1,3-dipolar cycloaddition reaction was carried out by



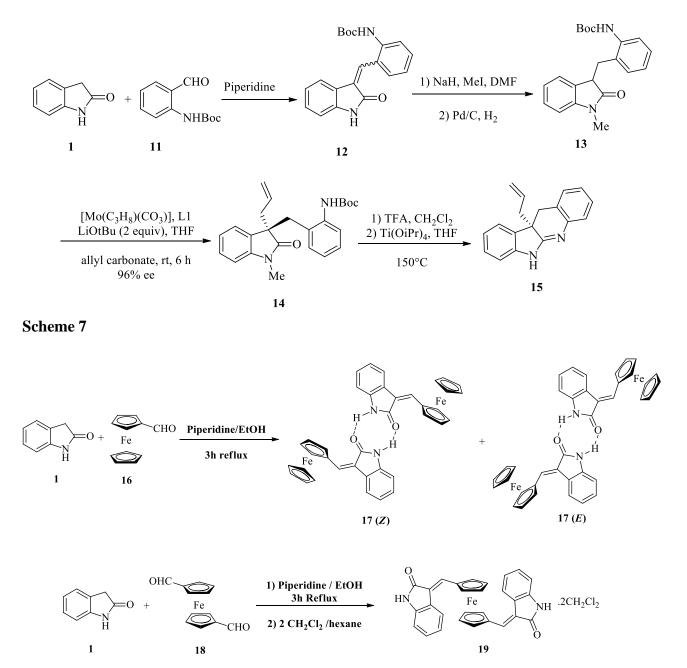
heating the adduct product **3** with alkyl aldehydes **7** and (5R,6S)-5,6-diphenylmorpholin-2-one **6** in the presence of a dehydrating agent. Compounds **8**, the major products of this reaction, were then treated with dimethylamine to afford amides **9** in good overall yields developed for the synthesis of final compounds **10**. These compounds are potential inhibitors of the p53-MDM2 interaction²⁰ (Scheme 6).



Ar = Ph, 2-pyridinyl, 3-thiophenyl, 3-OMe- C_6H_4 R¹ = H, 6-Cl, 6-Br, 6-F, 6-CF₃ R² = i-butyl, 2,2-dimethyl-propyl, 2,2-dimethyl-butyl, n-propyl

Scheme 6

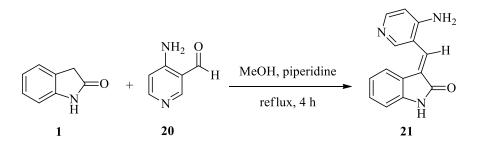
Compound 12, resulted from the condensation of oxindole 1 with aldehyde 11 under microwave heating, was subjected to *N*-methylation and hydrogenation reaction to afford compound 13 in 95% yield. The following Mo-catalyzed asymmetric allylic alkylation reactions (AAA reactions) proceeded well and the allylated product 14 was isolated in 96% yield and 95% ee. Deprotection of the Boc group with trifluoroacetic acid (TFA) and dehydrative cyclization with titanium tetraisopropoxide then provided the dihydro-indolinoquinoline 15 as the final product (Scheme 7).²¹



Scheme 8

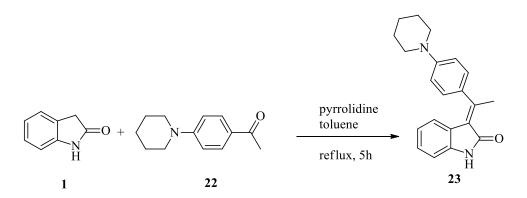
Male and coworkers reported their finding in the synthesis of the isomeric ferrocenyl oxindoles, (*E*)- and (*Z*)-3-(ferrocenylmethylidene)indolin-2-one **17**, which are readily separated and have excellent anti-cancer properties. Oxindole **1** also undergoes a Knoevenagel condensation with ferrocene-1,1'-dicarbaldehyde **18** to afford the complex 3,3'-[(E,E)-ferrocene-1,1'-diyldimethylidyne]diindolin-2-one**19**(as bisdichloromethane solvate) (Scheme 8).²²

Compound **21**, with antiamnesic effects, has been synthesized by the condensing of oxindole **1** and 4-aminonicotinal dehyde **20** in methanol in the presence of piperidine as catalyst (Scheme 9).²³



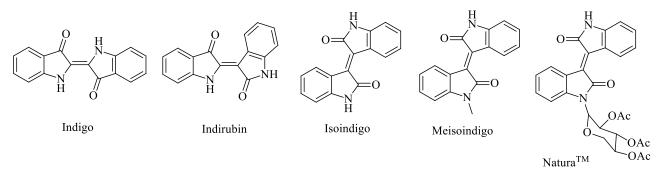
Scheme 9

Treatment of oxindole **1** with 4-(piperidin-1-yl)phenylacetone **22** in refluxing toluene in the presence of pyrrolidine provided the desired (*E*)-3-[1-[4-(Piperidin-1-yl)phenyl]ethylidenyl]indolin-2-one **23** (Scheme 10).²⁴

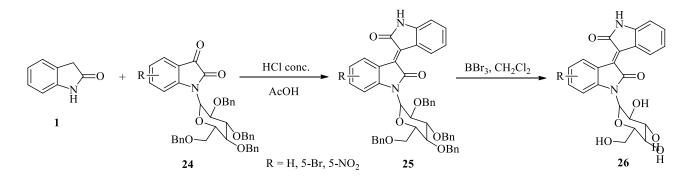


Scheme 10

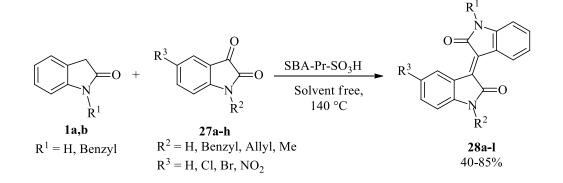
2.1.2. Condensation reactions of oxindole with isatin derivatives. *Danguuei Longhui Wan* is a traditional Chinese recipe with a mixture of 11 herbal medicines for treatment of chronic myelocytic leukemia (CML). This powder contains a high level of the dark blue dye indigo, but its antileukaemic activity is attributed to the red-coloured isomer of indigo, indirubin.²⁵ Indirubin, indigo and isoindigo are isomers; meisoindigo (1-methylisoindigo) and NaturaTM (1- β -D-triacetylxylopyranosylisoindigo) are isoindigo derivatives of which meisoindigo is a therapeutic agent used for the treatment of CML in China, while the anti-cancer agent activity of NaturaTM is attributed to inhibition of several cyclin dependent kinases (CDKs) (Scheme 11).²⁶



The reaction of glycosyl-isatin derivatives **24** with oxindole **1** in an acidic medium has been reported by Moreau and coworkers.²⁷ Deprotection of the hydroxyl groups of the glycosyl moiety was performed by reaction with boron tribromide to give compounds **26** (Scheme 12). In another study, Mohammadi Ziarani and coworkers investigated the synthesis of isoindigo derivatives through the condensation of oxindole with isatin derivatives using SBA-Pr-SO₃H with pore size of 6 nm as a heterogeneous acid catalyst under solvent-free conditions (Scheme 13).²⁸ The synthesized compounds were screened for their antimicrobial activities.

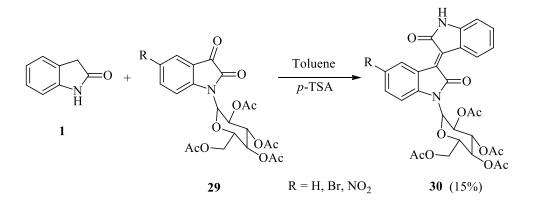


Scheme 12

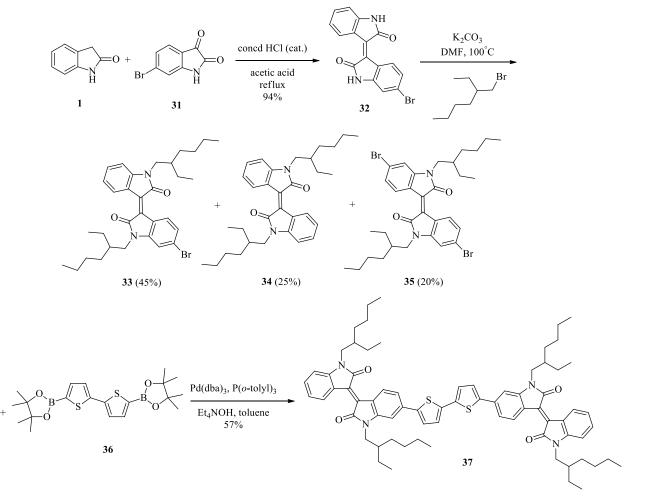


Scheme 13

In a similar approach, synthesis of acetylated glycosyl-isoindigo derivatives **30** by condensation of acetylated glycosyl-isatins **29** with oxindole **1** in the presence of *p*-toluenesulfonic acid (*p*-TSA) has been reported (Scheme 14).²⁹



Scheme 14

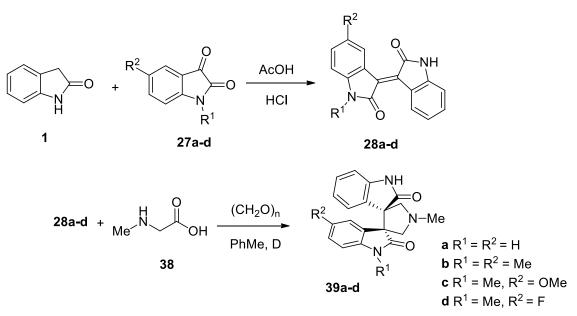




33

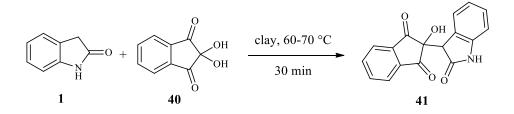
Acid-catalyzed condensation and dehydration of oxindole 1 and 6-bromoisatin 31 to afford 6bromoisoindigo 32 has been reported. Interestingly, subsequent *N*-alkylation of compound 32 using branched alkyl bromide resulted in the formation of three products 33, 34, and 35. With 33 in hand, isoindigo-based acceptor-donor-acceptor (ADA) oligothiophene 37 was successfully obtained by incorporating electron rich bithiophene units 36 via Suzuki coupling reaction (Scheme 15).³⁰ In this communication, the isoindigo unit was used as an electron acceptor to form ADA isoindigo-based oligothiophenes in conjunction with bithiophene as an electron donor.

The [3+2]-cycloaddition reaction of isoindigo derivatives **28**, obtained from oxindole **1** and isatin derivatives **27**, with azomethine ylides generated *in situ* from sarcosine **38** and paraformaldehyde, afforded products **39** in high yields and in a diastereoselective manner (Scheme 16).³¹



Scheme 16

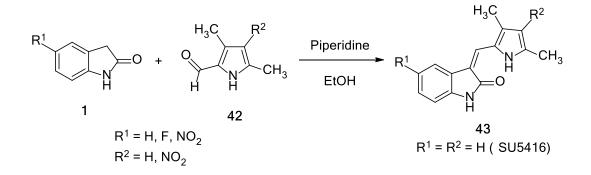
2.1.3. Condensation reactions with ninhydrin. It was reported that the Knoevenagel condensation reaction of ninhydrin **40** with oxindole **1** in the presence of montmorillonite K10 clay afforded the adduct product **41** after 30 minutes (Scheme 17).³²



Scheme 17

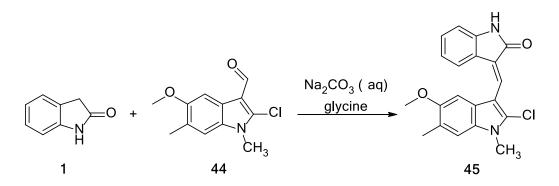
2.1.4. Condensation reactions with carbaldehydes. The reaction of various substituted oxindoles1 with 3,5-dimethylpyrrol-2-carbaldehyde derivatives 42 under Knoevenagel condensations

afforded an array of nitro-substituted derivatives of Semaxinib **43** (SU5416) in good yields (Scheme 18).³³ Semaxinib is a potent inhibitor of signaling activity of the Receptor Tyrosine Kinases (RTKs) for the vascular endothelial growth factor (VEGF).



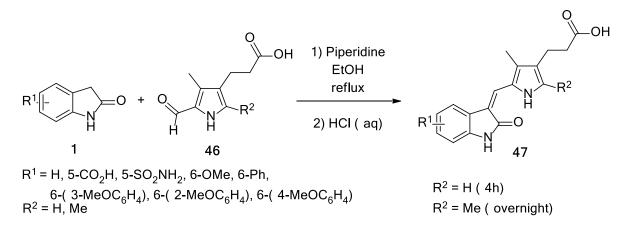
Scheme 18

The synthesis and anti-tumor activity of new (*E*)-3-(2-chloro-3-indolylmethylene)-1,3dihydroindol-2-ones **45** via condensation of 2-chloro-5-methoxy-1,6-dimethylindole-3carbaldehyde **44** with oxindole derivatives **1** have been reported (Scheme 19).³⁴ All the compounds were potent growth inhibitors.

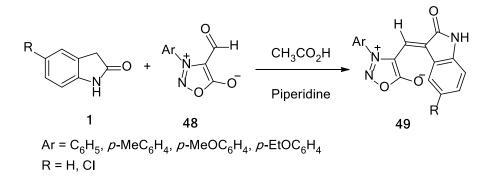


Scheme 19

A series of 3-substituted oxindoles **47** containing propionic acid functionality attached to the pyrrole ring at the C-3 position of the core has been synthesized by the reaction of oxindoles **1** with 4-carboxyethyl-3-methylpyrrol-2-carboxaldehyde derivatives **46** (Scheme 20). The products have been identified as catalytic inhibitors of the vascular endothelial growth factor (VEGF), fibroblast growth factor (FGF), and platelet-derived growth factor (PDGF) RTKs. Since these RTKs have crucial roles in many disease processes, they can be used for the treatment of human diseases including cancers, inflammatory diseases, cardiovascular diseases and fibrotic diseases of the lung, liver, and kidney.³⁵

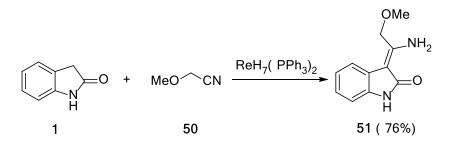


Shih and Yeh reported the syntheses of sydnonyl-substituted oxindole derivatives **49** by the modified Knoevenagel condensation of 3-aryl-4-formyl-sydnones **48** with oxindole and 5-chlorooxindole (Scheme 21).³⁶



Scheme 21

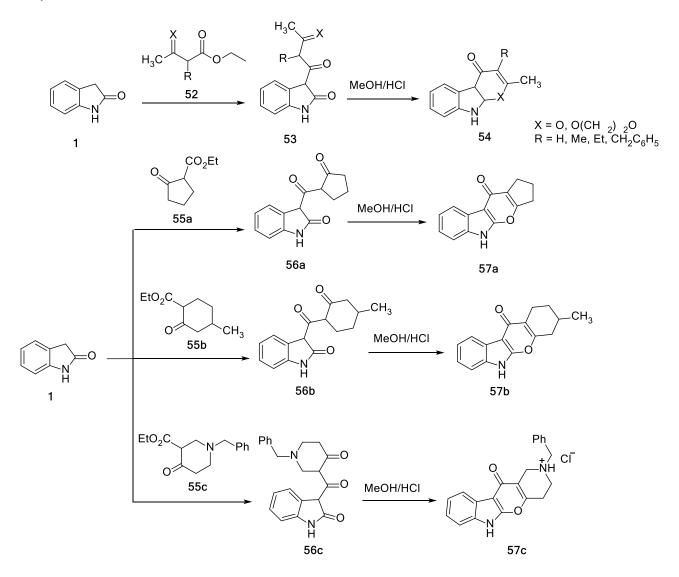
2.1.5. Condensation reactions with esters and nitriles. Oxindole as a carbonyl compound in reaction with methoxyacetonitrile **50** in the presence of rhenium heptahydride complex as an excellent catalyst, leads to selective formation of the Z isomer of 3-(1'-amino-2'-methoxy)ethylindene indole-2-one **51** in 76% yield (Scheme 22).³⁷



Scheme 22

Reviews and Accounts

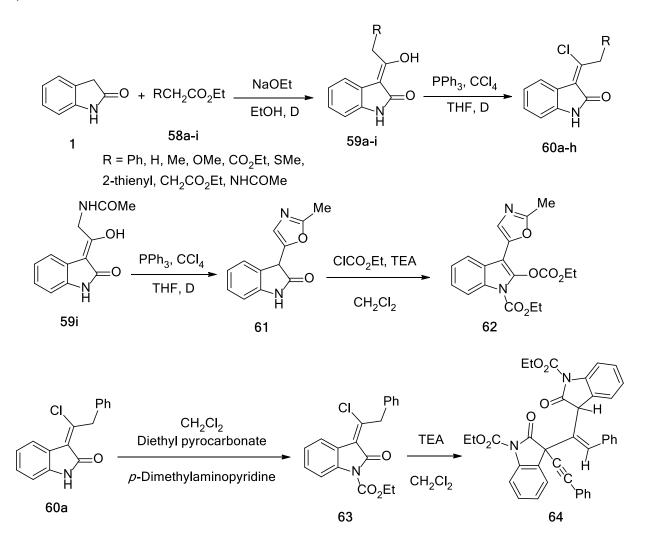
The condensation of oxindole **1** with acetal esters **52** and cyclic β -ketoesters **55a-c** yielded the 3-acyloxindoles **53** and **56a-c**, respectively. Subsequent cyclization of these compounds to the 2and 3-substituted pyrano[2,3-*b*]indolones **54** and **57a-c** has been developed (Scheme 23).³⁸ Later, Engqvist and Bergman indicated that when oxindole is condensed with methyl anthranilate under basic conditions angular products are obtained after a nucleophilic attack of oxindole followed by recyclization.³⁹



Scheme 23

In another study, oxindole **1** was condensed with ethyl esters **58a-i** to give the 3-[(1-hydroxy-2-substituted)ethylidene]indol-2(3*H*)-ones**59a-i**. The corresponding chloro-derivatives**60**were prepared by reaction with Ph₃P/CCl₄ in anhydrous THF. It was observed that compound**59i**did not afford the corresponding chloro-derivative, instead, the 3-oxazolylindol-2(3*H*)-one**61**was obtained, whose structure was confirmed by reaction with ethyl chloroformate and triethylamine (TEA), to

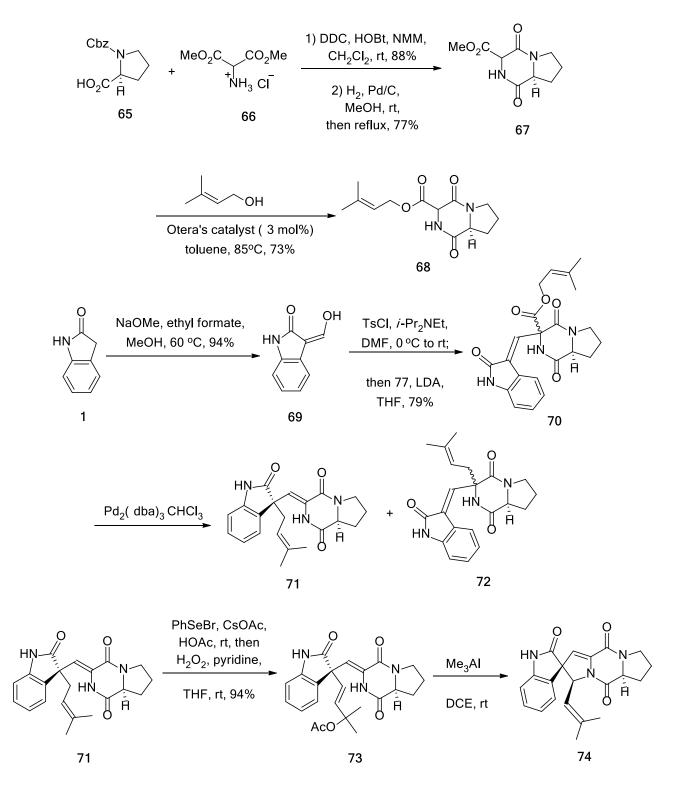
give 1-ethoxycarbonyl-2-ethoxycarbonyloxy derivative **62**. On the assumption that the acylation of the indolic nitrogen does not alter the reactivity of the chloro-compounds **60** with the TEA, compound **63** was prepared from **60a**. The treatment of a dichloromethane solution of **63** with TEA afforded a reaction mixture from which a dimeric crystalline compound **64** was isolated (Scheme 24).^{40,41}



Scheme 24

Spirotryprostatin B **74**, which has recently served as the blueprint for a library of cellular probes, has been synthesized in eight steps. The synthetic route starting from Cbz-proline **65** and dimethyl aminomalonate hydrochloride **66** resulted in the formation of known diketopiperazine **67** which was transesterified to prenyl ester **68** by Otera's catalyst. In a one-pot reaction, oxindole **69** was activated as its vinyl tosylate and reacted with the lithium salt of **68**. With the key substrate in hand, compound **70** was subjected to palladium catalyst and converted to compounds **71** and **72**. To functionalize the phenyl chain, **71** was first treated with PhSeOAc (prepared *in situ*) and then the selenide was oxidized and eliminated with H_2O_2 , giving the allylic acetate **73**. For the final

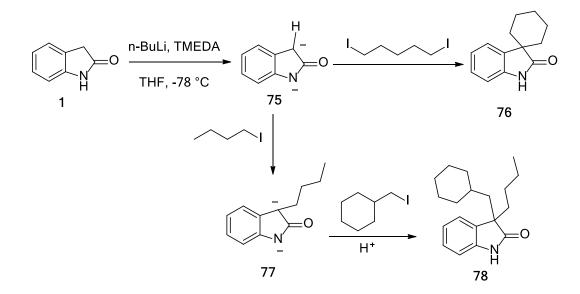
cyclization, the use of aluminium amide, generated *in situ* by the treatment of **73** with trimethylaluminium, does succeed to give spirotryprostatin B **74** (Scheme 25).⁴²





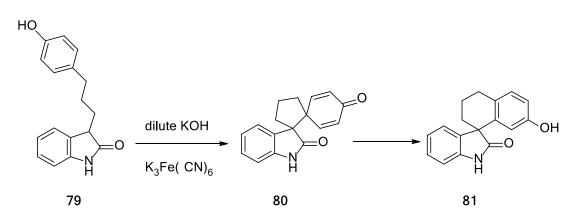
2.2. Reaction with halogenated compounds

Kende and Hodges converted oxindole 1 to its dianion 75 by treatment with *n*-BuLi and tetramethylethylenediamine (TMEDA). Using the enhanced and regiospecific reactivity of the oxindole dianion, alkylations with a number of common electrophiles such as *n*-alkyl iodides resulted in useful transformations leading to compounds 76 and 3,3-disubstituted oxindoles 78 (Scheme 26).⁴³ It is noteworthy that under these conditions no *N*-alkylation or *O*-alkylation was observed.



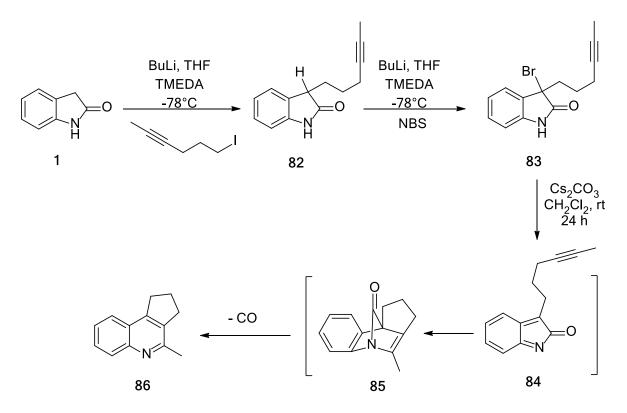
Scheme 26

Alkylation of the dianion of oxindole **75** with 3-(4-methoxyphenyl)propyl iodide following the previous procedure⁴³ gave 41% yield of the C-3 monoalkylation product **79** which was converted to compound **80** using $K_3Fe(CN)_6$ in dilute KOH. Compound **80** then rearranged to afford the crystalline phenol **81** in 91% yield (Scheme 27).⁴⁴





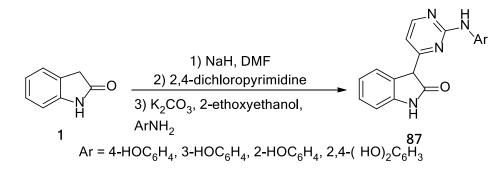
In another study, the dianion of oxindole was alkylated with the 6-iodo-2-hexyne according to the procedure of Kende.⁴³ Subsequent formation of the dianion of the alkylated oxindole **82** and treatment with *N*-Bromosuccinimide NBS at low temperature led to the formation of the 3-alkyl-3-bromoindolin-2-one **83**. Treatment of the alkyne **83** with cesium carbonate resulted in the formation of quinoline **86** in good yield (Scheme 28).⁴⁵ This transformation presumably occurs via cycloaddition of the tethered alkyne with the intermediate oxindole **84** to provide a strained bridged bicyclic lactam **85**. The lactam then undergoes a retrocheletropic reaction *in situ* to afford the final product **86**.

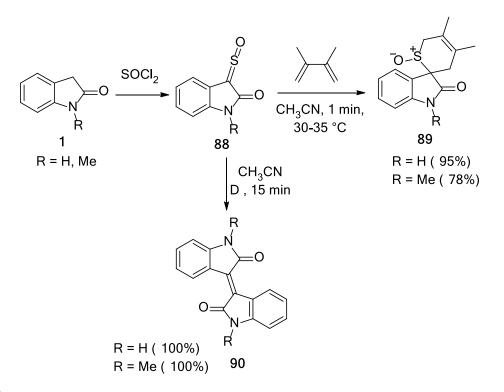


Scheme 28

Deprotonation of oxindole **1** with NaH followed by addition of 2,4-dichloropyrimidine and subsequent amination with various anilines led to the formation of compounds **87** which were screened for their inhibitory activity against transforming growth factor- β -activating kinase 1 (TAK1) (Scheme 29).⁴⁶

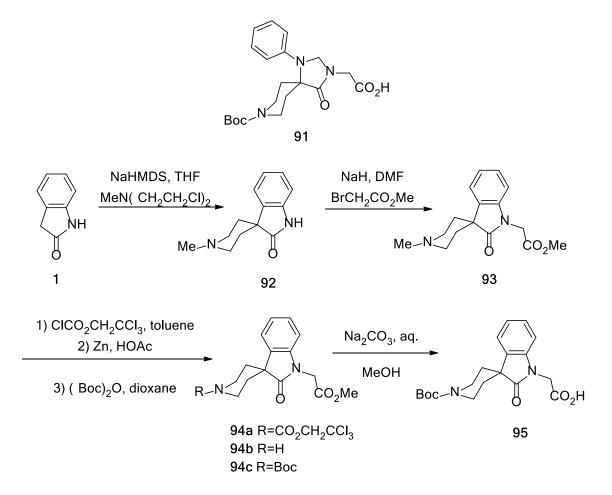
Bergman and Romero published a study on the reactions of oxindoles **1** with thionyl chloride to give the isolable 3-sulfinatooxindoles **88**. Refluxing **88** in acetonitrile resulted in the formation of isoindigo **90** while in reaction with 2,3-dimethylbutadiene a colorless cycloadduct **89** was synthesized (Scheme 30).⁴⁷

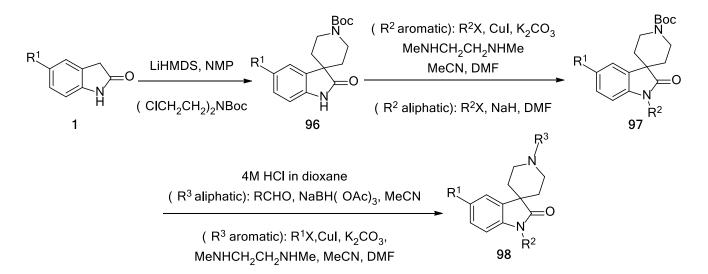




Scheme 30

In a six-step synthetic route, compound **95**, a rotationally constrained analogue of **91**, was prepared. Starting from the reaction of oxindole **1** with sodium hexamethyldisilazide (NaHMDS) in THF, and following alkylation with *N*-methylbis-(2-chloroethyl)amine, the spirocyclic oxindole **92** was obtained. Deprotonation with sodium hydride in DMF followed by alkylation with methyl bromoacetate inserted the acetic acid side chain in compound **93**. Then, the *N*-methyl group in **93** could be replaced with a Boc group via a three step procedure, and finally saponification of the methyl ester resulted in a 74% yield of the desired Boc protected amino acid **95** (Scheme 31).⁴⁸



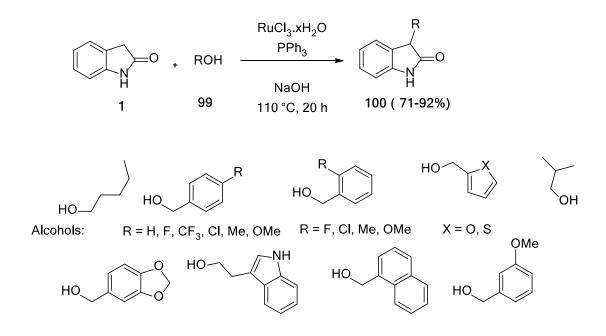




Vachal and coworkers published a study on spirooxindoles that were optimized for prolyl hydroxylase (PHD2) inhibition. In this work, 1,3,8-triazaspiro[4.5]decane-2,4-diones **98** (spiro-hydantoins) were optimized as an advanced lead class derived from the original spiroindole hits **96** (Scheme 32).⁴⁹ These compounds have been investigated as a structural class of pan-inhibitors of the PHD family of enzymes for anemia treatment.

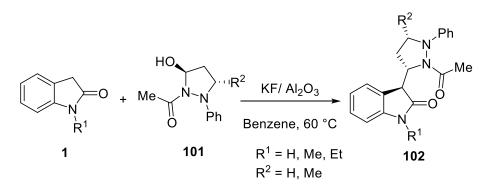
2.3. Reactions with alcohols

Mono-3-alkylation of oxindole **1** with alcohols **99** was mediated by the in situ generated catalyst from RuCl₃.xH₂O and PPh₃ in the presence of sodium hydroxide (Scheme 33).⁵⁰ A wide range of aromatic, heteroaromatic, and aliphatic alcohols were used successfully in this reaction. This reaction was also carried out using iridium chloro-bridged compound [Cp*IrCl₂]₂ as an effective catalyst under solvent-free thermal or microwave conditions⁵¹ and also using an indene-functionalized mesoporous iridium catalyst.⁵²



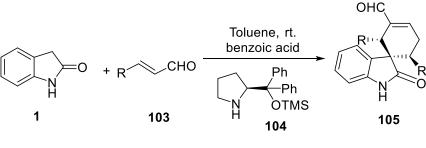
Scheme 33

The reaction of oxindoles **1** with 5-hydroxypyrazolidines **101** on the surface of potassium fluoride-modified alumina to give 3-(5-pyrazolidinyl)oxindoles **102** has been studied by Dlinnykh and coworkers (Scheme 34).⁵³ The use of potassium fluoride-modified alumina in benzene has been proved optimal for the all substrate pairs and the reactions were completed at 60 °C after 30-60 minutes.



2.4. Michael additions

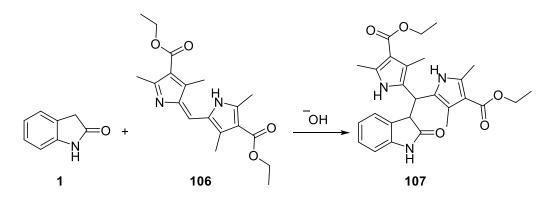
Oxindoles 1 could react with unsaturated aldehydes 103 via a Michael-Michael-aldol reaction to furnish the desired spirocyclic compounds 105 (Scheme 35).⁵⁴ Application of catalyst 104 as an organocatalyst in this method follows the rules of green and sustainable chemistry.





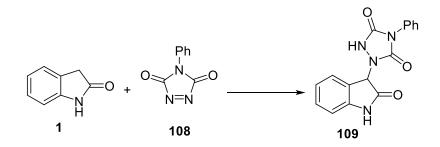
Scheme 35

Bis-(2,4-dimethyl-3-ethoxycarbonylpyrrolyl)methene (106), with high reactivity under basic conditions, acts as useful electrophilic reagent in treatment with oxindole 1 to form compound 107 which has been discovered as a new histone deacetylase (HDAC) inhibitor (Scheme 36).⁵⁵



Scheme 36

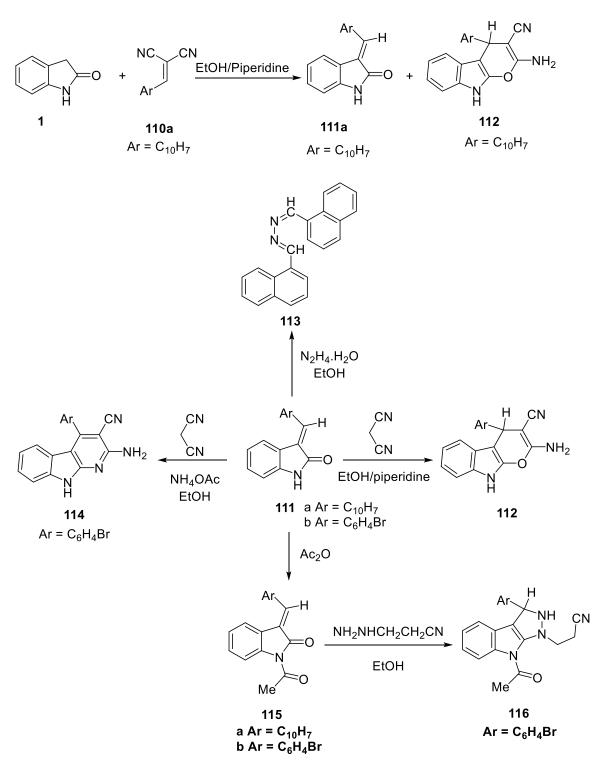
4-Phenyl-1,2,4-triazolinedione (PTAD, **108**) reacts with oxindole **1** to give the urazolyl compound **109** in the absence of a catalyst (Scheme 37).⁵⁶ However, with simpler carbonyl systems the reaction is greatly accelerated by an acid catalyst such as trifluoroacetic acid.



Scheme 37

2.5. Reactions with nitriles

Activated nitriles were used as starting materials to afford biologically activate fused heterocyclic compounds. Mahmoud and coworkers performed a condensation reaction between oxindole 1 and compound **110** upon treatment with piperidine to afford 3-arylidene oxindole **111** and pyrano[2,3blindole 112 (Scheme 39). Compound 112 also could be obtained from the reaction of 111 with malononitrile in refluxing EtOH in the presence of piperidine, while subsequent reaction of 111a with hydrazine hydrate afforded the azine compound 113. Similarly, the reaction of 2bromobenzaldehyde with oxindole under the same conditions vielded the 3-(2bromobenzylidene)oxindole **111b** that when fused with malononitrile afforded pyrido[2,3-b]indole 114. Treatment of compounds 111a,b with acetic anhydride yielded the N-acyl derivative 115a,b which the reaction of **115b** with β -cyanoethylhydrazine in ethanol yielded pyrazolo[3,4-b]indole 116 (Scheme 38).⁵⁷ Compounds 114, 115 and 116 proved to possess marked activity against *E. coli*, S. aureus, and C. albicans.

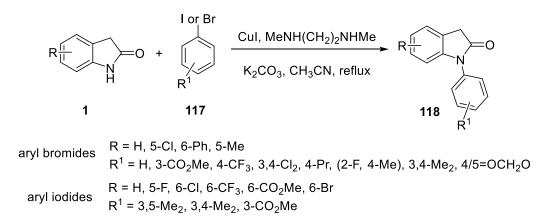




3. Reactions on the Nitrogen Atom

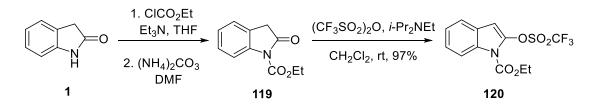
3.1. Reactions with halogen compounds

The coupling of aryl bromides or iodides **117** with oxindole **1** in the presence of a copper iodide-N,N'-dimethylethylenediamine (DMEDA) catalytic system was reported (Scheme 39).⁵⁸ Aryl iodides tend to give higher yields and shorter reaction times than the corresponding bromides.



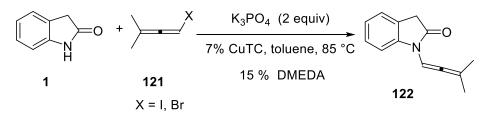
Scheme 39

Ethyl 2-oxo-2,3-dihydroindole-1-carboxylate (**119**) obtained in 80% yield from oxindole **1**, could represent a useful building block for the synthesis of the corresponding triflate. Thus, 2-trifluoromethanesulfonyloxyindole-1-carboxylic acid ethyl ester **120** has been prepared by the treatment of **119** with triflic anhydride (CF₃SO₂)₂O at room temperature in the presence of diisopropylethylamine (Scheme 40).⁵⁹

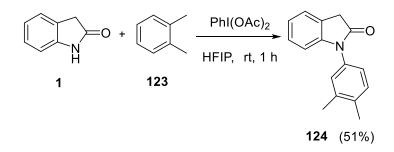


Scheme 40

Trost and Stiles have synthesized the *N*-substituted oxindole **122** by the copper-catalyzed coupling reaction between oxindole **1** and allenyl halide **121** (Scheme 41).⁶⁰ Copper thiophene-2-carboxylate (CuTC) was selected as a source of copper (I) because of its shelf-stability. This reaction was also carried out with chiral allenyl iodides using catalytic copper (I) salt and N,N'-dimethylethylenediamine.⁶¹



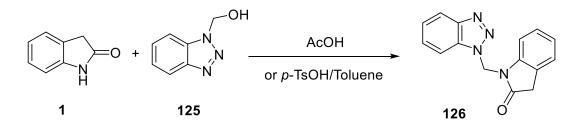
The cross-amination of oxindole **1** with *ortho*-xylene **123** in the presence of (diacetoxy)iodobenzene and 1,1,1,3,3,3-hexafluoro-2-propanol (HFIP) has been described which resulted in the formation of desired product, *N*-aryl-2-oxindole **124**, as a single regioisomer (Scheme 42).⁶²



Scheme 42

3.2. Reactions with alcohols

The reaction of oxindole **1** with 1-(hydroxymethyl)benzotriazole **125** in acetic acid or in refluxing toluene in the presence of *p*-toluenesulfonic acid afforded compound **126** in good yield (Scheme 43).⁶³

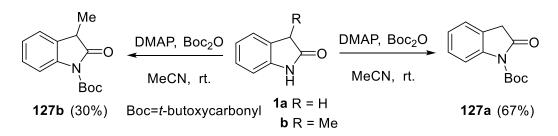


Scheme 43

3.3. Reactions with anhydrides

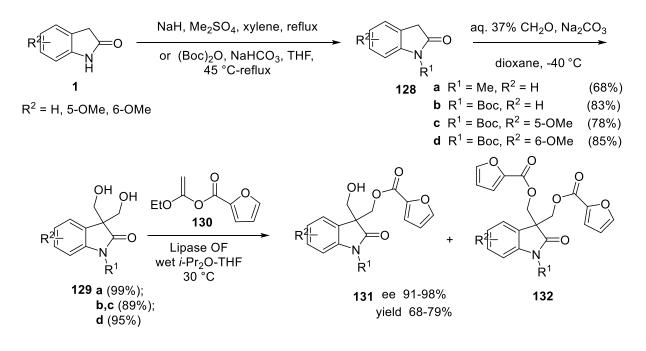
4-Dimethylaminopyridine (DMAP) is a general catalyst well-known to catalyze acylation reactions involving a variety of functional groups.^{64,65} Protection of oxindoles was carried out using Bocanhydride and DMAP in acetonitrile. Application of this procedure to oxindole **1a** yielded *N*-Bocoxindole **127a** in 67% yield. But, treatment of 3-methyloxindole **1b** with Boc₂O and DMAP under

the same condition, yielded a complex mixture of mono and diacylated derivatives from which *N*-Boc-3-methyloxindole **127b** was isolated in 30% yield (Scheme 44).⁶⁶



Scheme 44

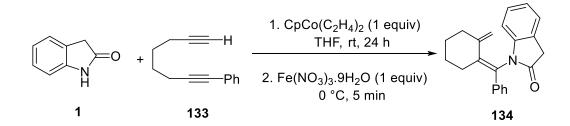
Oxindoles **131** having a chiral quaternary carbon center at the C-3 position, were synthesized via an enantioselective desymmetrization of prochiral 1,3-diols **129**. Using a *Candida rugosa* lipase (Meito OF) and a prominent acyl donor, 1-ethoxyvinyl 2-furoate **130**, is the key step of this reaction (Scheme 45).⁶⁷



Scheme 45

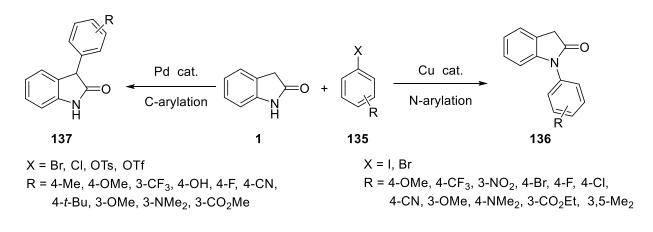
3.4. Reactions with alkynes

Oxindole 1 in the presence of a cobaltocyclopentadiene complex $CpCo(C_2H_4)_2$ reacts with α,ω diynes 133 to give new dienamides 134 with control of regio- and stereochemistry (Scheme 46).⁶⁸ Dienamides are starting materials for the preparation of polycyclic systems.



3.5. Competition between C-3 and nitrogen alkylation

In the cross-coupling reactions of unprotected oxindoles **1** with aryl halides, Pd- and Cu-based catalyst systems displayed orthogonal chemoselectivity. A Pd-dialkylbiarylphosphine-based catalyst chemoselectively arylated oxindole at the C-3 position **137**, while arylation occurred exclusively at the nitrogen atom **136** using a Cu-diamine-based catalyst system (Scheme 47).⁶⁹

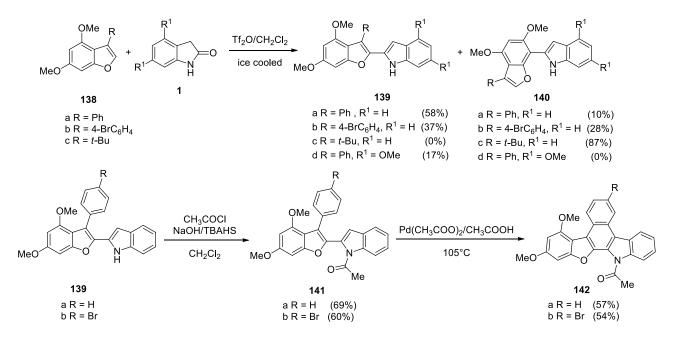


Scheme 47

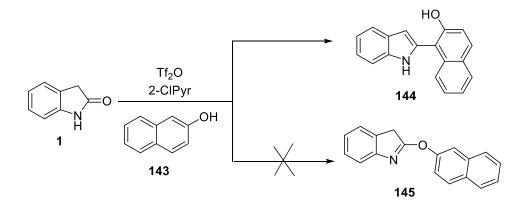
4. Reactions on the Carbonyl Site

4.1. Reactions at the carbonyl carbon

Regioselective reactions of 3-substituted 4,6-dimethoxybenzofurans **138** with oxindole **1** and triflic anhydride afforded 7- and/or 2-substituted benzofuranylindoles **139** and **140**. Cyclization of compound **139** to benzofuran-fused benzocarbazoles **142** has been reported using palladium (II) acetate in acetic acid at 105 °C (Scheme 48).⁷⁰

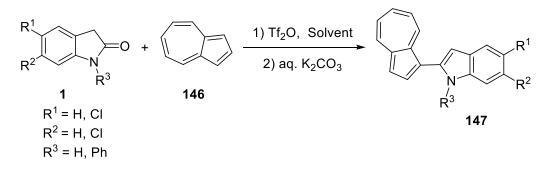


The direct transformation of various secondary amides into *N*-arylimidates via mild electrophilic amide activation with trifluoromethanesulfonic anhydride (Tf₂O) in the presence of 2-chloropyridine (2-ClPyr) has been described. While low-temperature amide activation followed by C–O bond formation with 2-naphthol **143** provided the desired *N*-arylimidates, in contrast, reaction with oxindole **1** proceeded via formation of a C–C bond to give 1-(1*H*-indol-2-yl)naphthalen-2-ol **144** (Scheme 49).⁷¹ It is believed that the different behavior of oxindole in comparison to other amides relies on the different intermediates reacting with 2-naphthol.

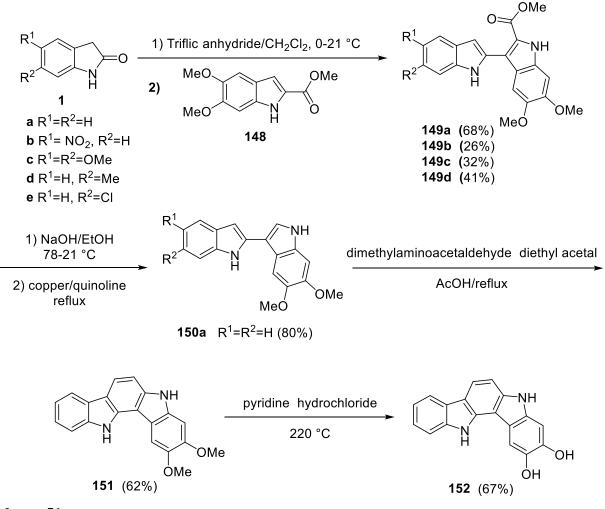


Scheme 49

Reaction of azulene derivatives **146** with oxinoles **1** in the presence of Tf_2O and following hydrolysis with aq. K_2CO_3 afforded 2-(azulen-1-yl)indoles **147** in good yields (Scheme 50).⁷² This methodology is the first synthesis of such indole-substituted azulenes.



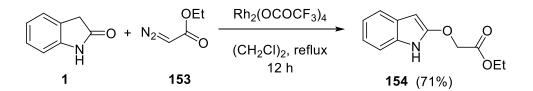
Several mono- and bis-indoles with therapeutic properties, have been isolated from a marine sponge of the Ancorina species.⁷³ Some activated 2,3'-biindolyls were prepared via modified Vilsmeier reactions. Reaction between oxindole **1** and methyl 5,6-dimethoxyindole-2-carboxylate **148** in triflic acid and following hydrolysis of the product afforded 2,3'-biindolyl **150** which was then transformed to the indolocarbazole **152** (Scheme 51).⁷⁴



Scheme 51

4.2. Reactions on the carbonyl oxygen

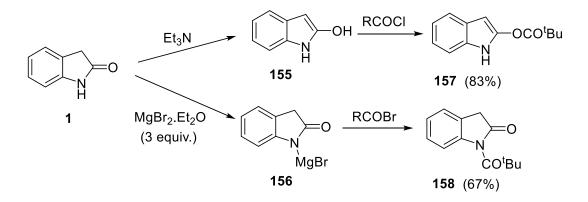
The Rh(II)-catalyzed reaction of diazoacetic esters **153** with the carbonyl group of oxindole **1** is an effective method for the synthesis of the indolyloxyacetate ester **154** derived from the corresponding enolic form (Scheme 52).⁷⁵



Scheme 52

4.3. Competition between acylation at nitrogen and the carbonyl group

Acylation of oxindole with pivaloyl chloride in the presence of Et_3N resulted in the formation of the *O*-acyl compound **157** while acylation in the presence of MgBr₂.Et₂O afforded *N*-acyl oxindole **158** (Scheme 53).⁷⁶

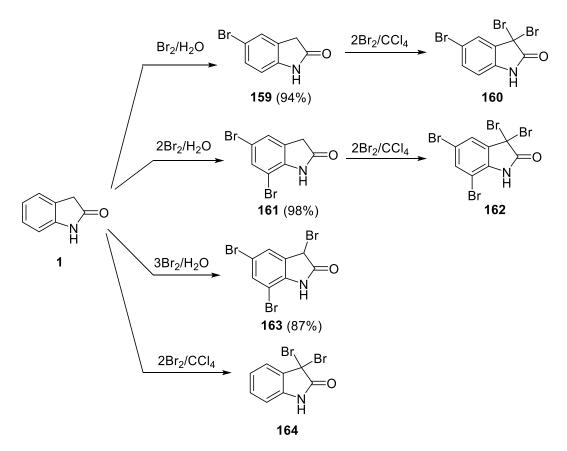


Scheme 53

5. Reactions on the Aromatic Ring

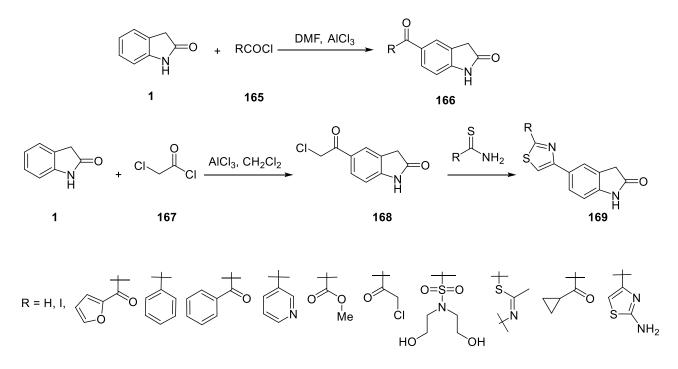
5.1. Bromination of oxindole

Bromination of oxindole **1** in aqueous solution in the presence of one, two and three equivalents of bromine yielded respectively 5-bromooxindole **159**, 5,7-dibromooxindole **161** and 3,5,7-tribromooxindole **163**. In addition, bromination of oxindole **1** and the substituted oxindole derivatives **159** and **161** in anhydrous CCl₄ afforded the corresponding 3,3-dibromooxindole derivatives **164**, **160** and **162**, respectively (Scheme 54).⁷⁷



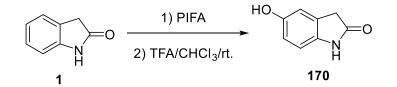
5.2. Acylation of oxindole

Selective acylation of oxindole utilizing a variety of acyl chlorides was achieved using aluminium chloride in DMF. Acylation of oxindole with chloroacetyl chloride readily afforded the 5-chloromethyl ketone derivatives **168** which were treated with thioureas and thioamides to give functionalized 5-thiazole oxindoles **169** (Scheme 55).⁷⁸



5.3. Hydroxylation of oxindole

Treatment of oxindole **1** with phenyliodine(III) bis(trifluoroacetate) (PIFA) in trifluoroacetic acid introduced a hydroxyl group at the aromatic ring of oxindole **170** (Scheme 56).⁷⁹

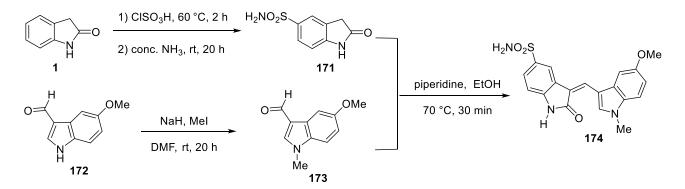


Scheme 56

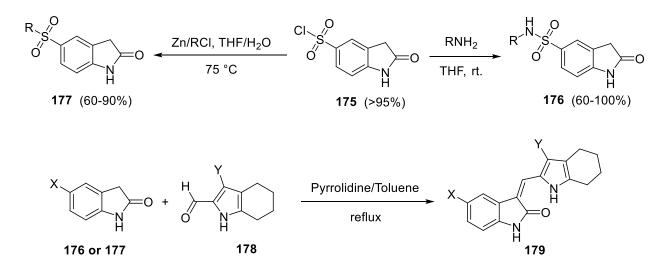
5.4. Oxindole sulfones and sulfonamides

Lai and coworkers prepared the oxindole sulfonamide **171** by the reaction of oxindole with chlorosulfonic acid and NH₃. The sulfonamide was then condensed with the indole aldehyde **173** in the presence of catalytic amount of piperidine to give the final product **174** (Scheme 57).⁸⁰

A series of tetrahydroindole based indolinones **179** as tyrosine kinase inhibitors were synthesized through three steps reactions: (1) preparation of substituted oxindole cores **176** and **177** (2) preparation of functionalized pyrrole aldehydes **178** and (3) aldol condensation of the two moieties under basic condition. Oxindole sulfonamides **176** and sulfones **177** were prepared by chlorosulfonylation of oxindole to **175** followed by amidation or alkylation of the sulfonyl chloride group, respectively (Scheme 58).⁴



Scheme 57



 $\begin{aligned} \mathsf{X} = & \mathsf{SO}_2\mathsf{NHCH}_3, \, \mathsf{SO}_2\mathsf{NH}_2, \, \mathsf{SO}_2\mathsf{NHCH}_2\mathsf{CH}_2\mathsf{OH}, \, \mathsf{SO}_2\mathsf{NHCH}_2(\mathsf{4}\text{-}\mathsf{F}\text{-}\mathsf{C}_6\mathsf{H}_4), \\ & \mathsf{SO}_2\mathsf{NH}(2\text{-}\mathsf{Cl}\text{-}\mathsf{C}_6\mathsf{H}_4), \, \mathsf{SO}_2\text{-}\mathsf{NMe}_2, \, \mathsf{SO}_2\mathsf{Me}, \, \mathsf{SO}_2\mathsf{Et}, \, \mathsf{SO}_2\mathsf{CH}(\mathsf{CH}_3)_2 \end{aligned}$

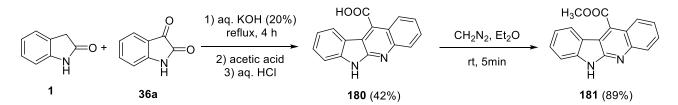
 $\begin{array}{lll} \mathsf{Y} = & \mathsf{H}, \ \mathsf{CH}_2\mathsf{COOH}, \ (\mathsf{CH}_2)_3\mathsf{N}\mathsf{H}(\mathsf{CH}_2\mathsf{CH}_2)_2\mathsf{N}\mathsf{CO}_2\mathsf{Et}, \ (\mathsf{CH}_2)_3\mathsf{N}(\mathsf{CH}_2\mathsf{CH}_2)_2\mathsf{N}\mathsf{COCH}_2\mathsf{OH}, \\ & (\mathsf{CH}_2)_3\mathsf{N}(\mathsf{CH}_2\mathsf{CH}_2)_2\mathsf{N}\mathsf{CH}_2\mathsf{CO}_2\mathsf{Et}, \\ & (\mathsf{CH}_2)_3\mathsf{N}(\mathsf{CH}_2\mathsf{CH}_2)_2\mathsf{CHOH}, \ (\mathsf{CH}_2)_3\mathsf{N}(\mathsf{CH}_2\mathsf{CH}_2)_2\mathsf{N}\mathsf{CH}_2\mathsf{CH}_2\mathsf{OH}, \ (\mathsf{CH}_2)_3\mathsf{N}(\mathsf{CH}_2\mathsf{CH}_2)_2\mathsf{N}\mathsf{N}\mathsf{H}, \\ & (\mathsf{CH}_2)_3\mathsf{N}(\mathsf{CH}_2\mathsf{CH}_2)_2\mathsf{N}\mathsf{H}, \\ & (\mathsf{CH}_2)_2\mathsf{CON}(\mathsf{CH}_2\mathsf{CH}_2)_2\mathsf{N}\mathsf{M}\mathsf{e}, \ \mathsf{CH}_2\mathsf{N}(\mathsf{CH}_2\mathsf{CH}_2)_2\mathsf{O} \end{array}$

Scheme 58

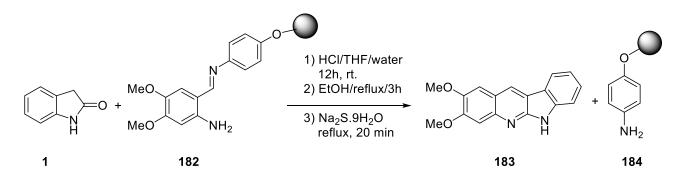
6. Simultaneous Participation of More than One Site in Reactions

6.1. C-3 and carbonyl group

Condensation of oxindole with isatin **36a** under alkaline conditions afforded the acid **180** which in treatment with diazomethane was converted into the corresponding methyl ester **181** (Scheme 59).⁸¹

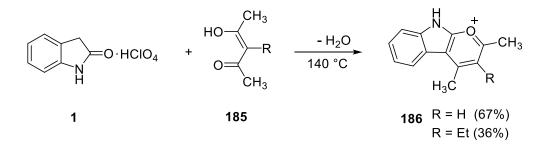


In another study, a solid-phase synthesis of quinoline **183** was accomplished through the reaction of oxindole and the resin-bound azomethine **182**⁸² based on Friedländer-type reaction (Scheme 60).^{83,84}



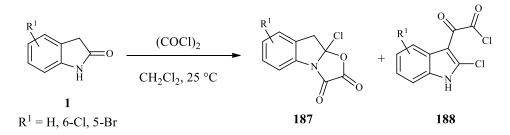
Scheme 60

Chuiguk found that oxindole perchlorate can react with β -diketones in alcoholic HCl to produce pyrano[2,3-*b*]indolium derivatives **186** (Scheme 61).⁸⁵ Heating of **186** with *p*-dimethylamino benzaldehyde in acetic anhydride results in the formation of polymethine dyes.



Scheme 61

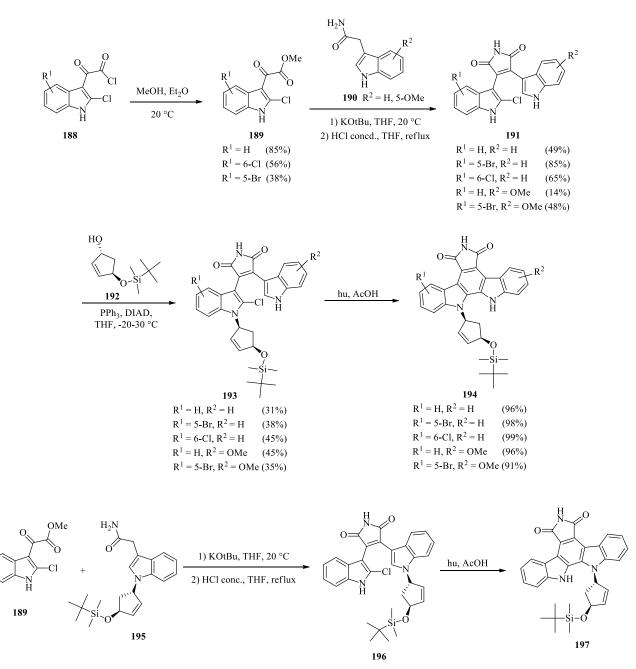
Repeating the literature examples, Magnus and coworkers found that treatment of oxindole with oxalyl chloride gave a precipitate of **188** (46%) and the filtrate contained the compound **187** (42%) (Scheme 62).⁸⁶



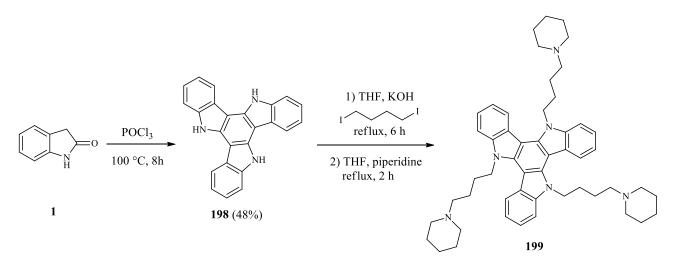
In another study, Sahugan and coworkers combined indole-derived building blocks with indolylacetamides to allow the direct region-controlled synthesis of *N*-indole-monosubstituted indolopyrrolocarbazoles (IPCs).

Intermolecular Perkin-type condensation of **189** with indole-3-acetamides **190** in the presence of KOtBu provided unsymmetrical bisindolylmaleimides **191**. Reaction of **191** with an allylic cyclopentenol under classical Mitsunobu conditions afforded the corresponding bisindolylmaleimides **193**. Finally, subsequent cyclization of **193** to IPCs **194** was performed by simple irradiation with a strong light source. A second strategy was elaborated for the synthesis of the opposite regioisomers **197**. Condensation of compound **195** with methyl 2-chloroindole-3-glyoxylates **189** provided the corresponding functionalized bisindolyl-maleimides **196** which cyclization to the complementary IPCs **197** was achieved as described before (Scheme 63).⁸⁷

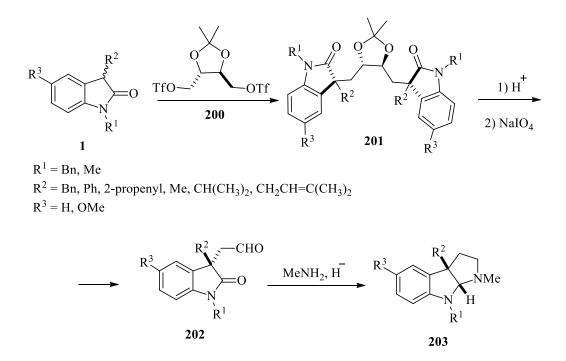
The reaction of oxindole with phosphoryl chloride to give the corresponding triazatruxene **198** has been described. The *N*-alkylation with an excess of diiodobutane in basic condition followed by substitution of the iodide with piperidine resulted in the formation of Azatrux **199**. The new compound Azatrux is a water-soluble triazatruxene derivative that selectively binds to G-quadruplex DNA (Scheme 64).⁸⁸



Scheme 63



An asymmetric synthesis of hexahydropyrroloindoles **203** in high enantiopurity was achieved through the dialkylation of enantiopure ditriflate **200** with 2 equiv of oxindole enolates as the central step. As dialkylation product **201** encodes 2 equiv of oxindole aldehyde **202**, an attractive route to pyrrolidinoindolines **203** appeared possible (Scheme 65).⁸⁹

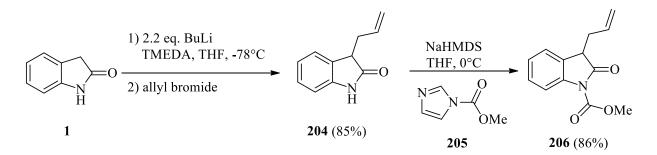


Scheme 65

6.2. C-3 and nitrogen atom

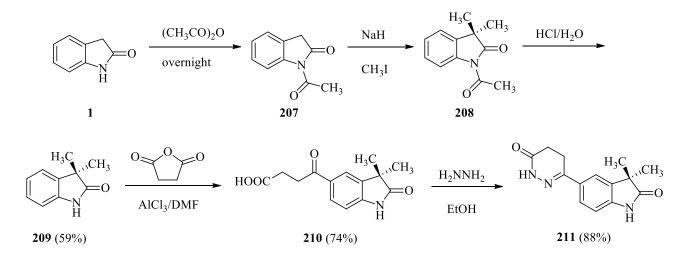
Reaction of oxindole with the excess of BuLi in the presence of TMEDA afforded the dianion of oxindole which can be quenched with allyl bromide to afford the monoallylated oxindole **204**.

Subjecting the Na salt of oxindole **204** to imidazole carboxylate **205** resulted in the mono-N-carbamoylated product **206** with high regioselectivity (Scheme 66).⁹⁰



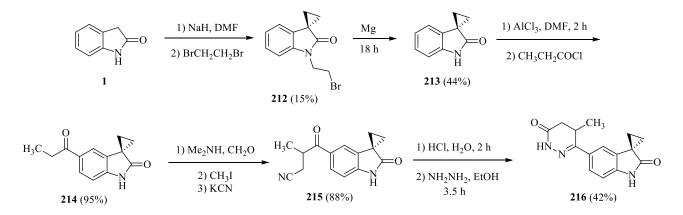
Scheme 66

Starting from oxindole and acetic anhydride, 1-acetyl-1,3-dihydro-2*H*-indol-2-one **207** was prepared. Exhaustive methylation of **207**, followed by removal of the protecting group, afforded 1,3-dihydro-3,3-dimethyl-2*H*-indol-2-one **209**. Subsequent Friedel-Crafts acylation of compound **209** with succinic anhydride provided the 4-oxobutanoic acid **210** which its cyclization with hydrazine hydrate resulted in the formation of final product **211** (Scheme 67).⁹¹ It was shown that compound **211** is a potent positive inotrope in dogs.

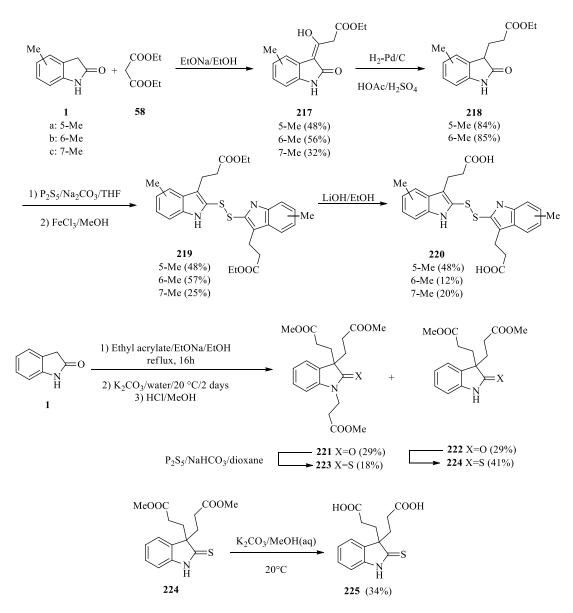


Scheme 67

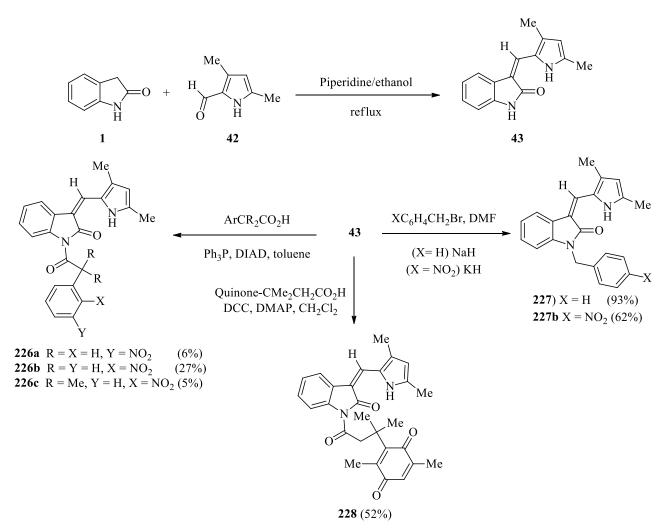
In another study, oxindole was reacted with an excess of sodium hydride and 1,2-dibromoethane, followed by magnesium-induced debromoethylation to afford compound **213**. Friedel-Crafts acylation of compound **213** with propionyl chloride yielded **214**. Formation of the Mannich base, quaternarization with iodomethane, followed by reaction with potassium cyanide, produced γ -keto nitrile **215**. Sequential acid-catalyzed hydrolysis and hydrazine cyclization completed the synthesis of the final product **216** (Scheme 68).⁹² Compound **216** is one of the most potent noncatecholamine, nonglycoside positive inotropes which has been examined.



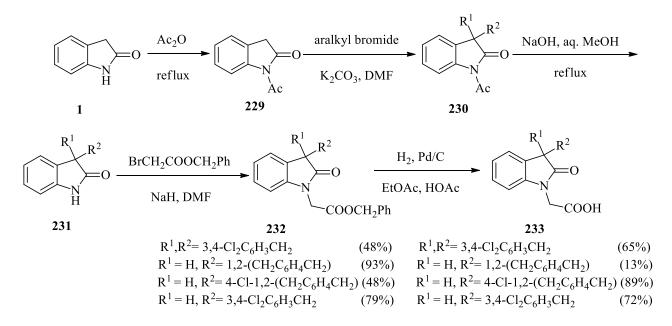
The 5-, 6-, and 7-methyl derivatives of ethyl 2,3-dihydro-2-oxo-1*H*-indole-3-propanoate **217** were prepared by the condensation of methyl-substituted oxindoles **1** with diethyl malonate **58**. Compounds **217** undergo catalytic hydrogenation over palladium-on-carbon catalyst to the desired products **218**. Thiation with P_2S_5/Na_2CO_3 , followed by oxidation with FeCl₃ then afforded 2,2'-dithiobis-1*H*-indole-3-propanoates **219**. Final hydrolysis of **219** with LiOH in aqueous EtOH resulted in 2,2'-dithiobis-1*H*-indole-3-propanoic acids **220**. In another reaction, the condensation of oxindole with ethyl acrylate followed by hydrolysis and methylation, resulted in a mixture of diand trimethyl oxindolepropanoates (**222** and **221**). These compounds were separated by chromatography and were thiated with P_2S_5 (**224** and **223**) and hydrolyzed to give the diacid **225** (Scheme 69).⁹³



Semaxinib **43** has been synthesized by the reaction between oxindole and 3,5-dimethylpyrrole-2-carboxaldehyde **42**,⁹⁴ as described before.³³ An analogous set of compounds **226**, **227** and **228** was prepared from Semaxanib as outlined in Scheme 70. Diisopropyl azodicarboxylate (DIAD), phenylacetic acid derivatives, and triphenylphosphine were reacted with Semaxanib to give compounds **226a-c** while compounds **227a-b** were prepared by benzylation of Semaxanib. Finally, Semaxanib, dicyclohexylcarbodiimide (DCC) and DMAP were added to 3-methyl-3-(3,6-dimethyl-2,5-dioxobenzen-2-yl)butanoic acid (quinone-CMe₂CH₂CO₂H) to generate compound **228**.⁹⁵ These compounds were screened for their anti-angiogenic activities.

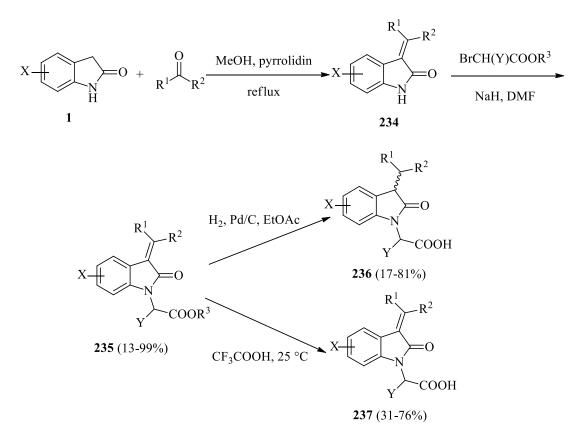


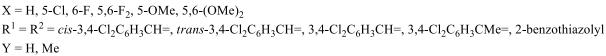
The preparation of the oxindole acetic acids was accomplished *via* two general processes. The 3,3-bis-substituted oxindole derivatives **233** and related spiro analogues were prepared by alkylation of an *N*-acetyl oxindole **229**, deacetylation of **230** to **231**, *N*-alkylation with benzyl bromoacetate, and final hydrogenation (Scheme 71).⁹⁶

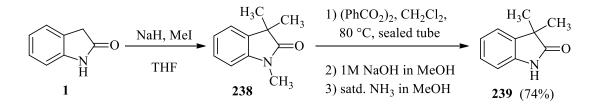


Similarly, the 3-monoalkylated oxindole acids **236** were prepared as shown in Scheme 72. Condensation of oxindole with aldehydes followed by alkylation of the intermediate alkylidenes **234** and hydrogenation of the esters **235** generated the desired acids. Alternatively, the sodium salt of compound **234** was treated with *tert*-butyl bromoacetate and the product **235** was hydrolyzed with trifluoroacetic acid to give the final acid **237**, retaining the double bond. Oxindole derivatives **233**, **236**, and **237** are *in vitro* inhibitors of aldose reductase⁹⁶ which is a key component of the procedure^{97,98} in which an increase in the flux of glucose through the polyol pathway is implicated in the development of chronic complications in diabetes.⁹⁹

In another study, compound **238** was synthesized *via* exhaustive methylation of oxindole. Treatment of **238** with dibenzoyl peroxide followed by NaOH and NH₃ in methanol, provided the desired product **239** in a remarkable yield (Scheme 73).¹⁰⁰

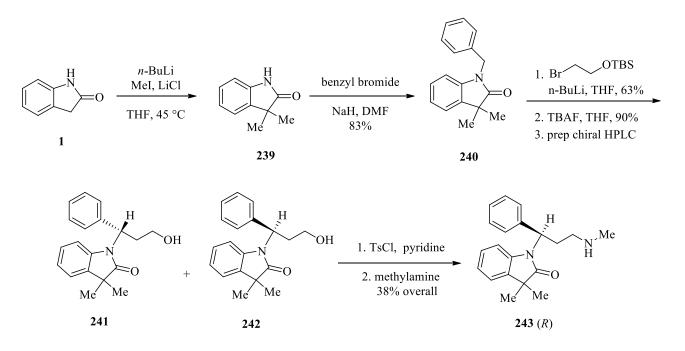






Scheme 73

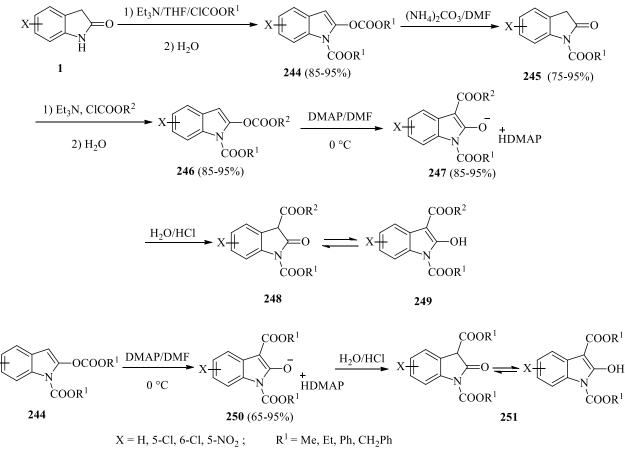
A racemic synthesis of 1-(3-amino-1-phenylpropyl)indolin-2-ones **243** was developed by McComas and coworkers. Alkylation of oxindole at the 3-position provided **239** followed by *N*-alkylation with benzyl bromide to generate compound **240**. Installation of an ethanol side chain was accomplished by treatment with n-BuLi and (2-bromo-ethoxy)-*t*-butyl-dimethyl-silane followed by removal of the silyl group with tetra-n-butylammonium fluoride (TBAF). At this stage the racemic mixture of alcohols was resolved by preparative chiral HPLC to give enantiomers **241** and **242**. Alcohol **242** was then converted to the tosylate which was displaced with methylamine to give (*R*)-(3-amino-1-phenylpropyl)indolin-2-one **243** (Scheme 74).¹⁰¹



6.3. Carbonyl group and nitrogen atom

Simig and coworkers synthesized 1,3-di[alkoxy(aryloxy)carbonyl]-2-oxo-2,3-dihydroindoles **248**, **249** and **251** which are very important compounds as starting materials in medicinal chemistry. Different oxindoles were treated with chloroformic acid esters and triethylamine affording *N*,*O*-diacylated derivatives **244**. The *O*-acyl moiety was removed by reaction with ammonium carbonate to give *N*-[alkoxy(or aryloxy)carbonyl]oxindoles **245** in good yields. The reaction of the *N*-acylated derivatives with chloroformic acid esters and triethylamine in THF afforded mixed *N*,*O*-diacylated derivatives **246**. Treatment of **246** and **244** with one equivalent of DMAP in DMF followed by addition of water gave the *N*,*C*(3)-diacylated dimethylaminopyridinium enolate **247** and **250**. Finally, the acidic treatment of these enolates resulted in the conjugated acids **248**, **249** and **251** (Scheme 75).¹⁰²

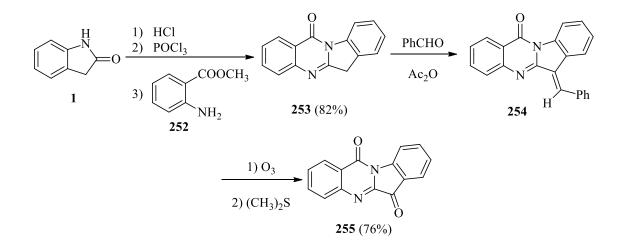
An efficient procedure for the preparation of tryptanthrine antibiotic **255** has been studied. The reaction of oxindole-HCl salt with POCl₃ followed by cyclization with methyl anthranilate **252** afforded the corresponding quinazolinone **253**. Subsequent two-step conversion of **253** prepared tryptanthrine **255** in 76% yield (Scheme 76).¹⁰³



R¹/R² = Ph/Me, Ph/Et, Ph/CH₂Ph, Me/Ph, Et/Ph, CH₂Ph/Ph, Et/CH₂Ph, CH₂Ph/Et

Scheme 75

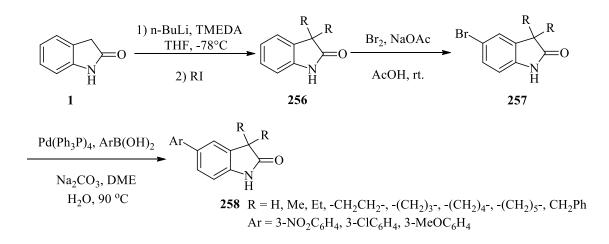
Х



Scheme 76

6.4. C-3 atom and aromatic ring

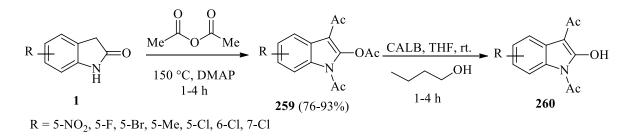
A series of 3,3-disubstituted-5-aryloxindoles **258** has been synthesized and evaluated for progesterone receptor (PR) antagonist activity. Treatment of oxindole with n-BuLi in the presence of TMEDA, followed by quenching the resulting anion with the corresponding alkyl iodide afforded the substituted oxindoles **256**. Reaction of **256** with bromine and sodium acetate in acetic acid yielded the bromide derivatives **257**. Finally, a Suzuki coupling between the compound **257** and a phenylboronic acid prepared the desired products **258** (Scheme 77).¹⁰⁴



Scheme 77

6.5. Participation of three sites in reaction

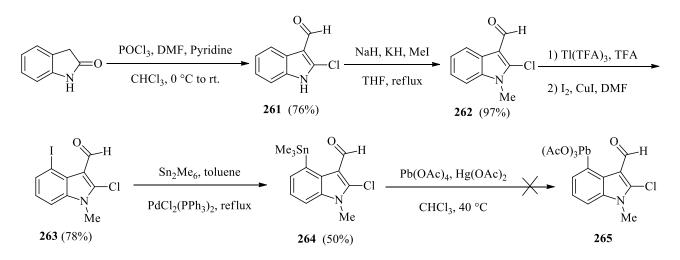
One-pot multiple acylation of oxindole was performed using acyl anhydride and catalytic amount of DMAP that resulted in the formation of triacetylated product **259**. Subsequently, an enzyme-assisted deacetylation resulted in the chemoselective deprotection of the acetoxy group to produce 1,3-diacetyl-2-hydroxyindoles **260** (Scheme 78).^{105,106}



Scheme 78

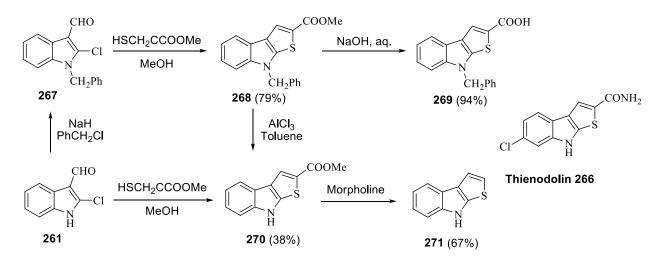
6.6. Vilsmeier reactions of oxindole

Vilsmeier chloroformylation of oxindole with $POCl_3$, DMF, and pyridine provided 2-chloro-3formylindole **261**, methylation of which resulted in compound **262**. Treatment of **262** with thallium(III) trifluoroacetate in trifluoroacetic acid (TFA) and iodination with iodine and copper iodide yielded *N*-methyl-3-formyl-2-chloro-4-iodoindole **263**. Refluxing **263** with hexamethylditin in the presence of PdCl₂(PPh₃)₂ or Pd(PPh₃)₄ as catalyst, iodine-tin exchange was achieved to give compound **264**. The final step to the desired indole-lead (IV) reagent was the transformation of **264** to **265** by tin-lead exchange. Compound **264** was reacted with lead tetraacetate and catalytic mercury (II) but none of the desired indolelead triacetate was formed (Scheme 79).¹⁰⁷



Scheme 79

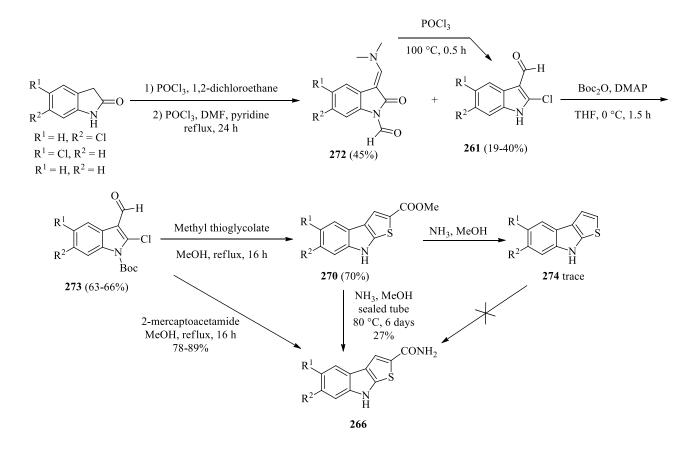
Thienodolin **266** was shown to have both growth promoting and inhibiting activities in rice seedling.¹⁰⁸ Olesen *et al.* have synthesized methyl thieno[2,3-*b*]indolecarboxylaye **270** form it's *N*-benzyl derivative **268** by debenzylation with aluminium trichloride in toluene, and then compound **270** was saponified and decarboxylated by heating in morpholine to give thieno[2,3-*b*]indole **271**.¹⁰⁹



Scheme 80

Engqvist *et al.* reported a total synthesis of the alkaloid thienodolin **266** and its derivatives in three steps from the corresponding oxindoles. They were achieved through an initial Vilsmeier

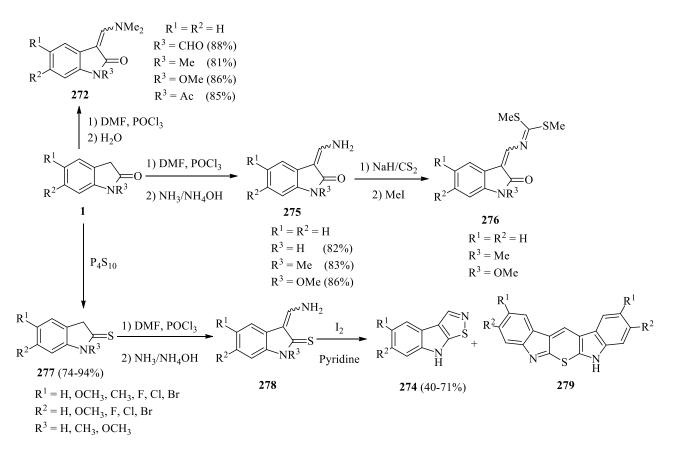
reaction followed by protection at the indole nitrogen to give **273**, creation of the fused thiophene ring by nucleophilic substitution at the 2-position and an intramolecular cyclization using mercaptoacetamide (Scheme 81).¹¹⁰

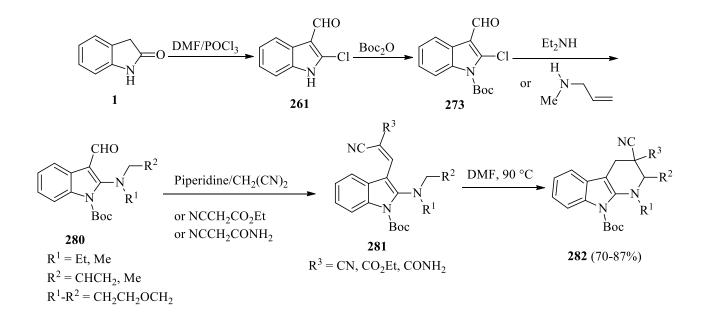


Scheme 81

Pedras and Jha synthesized the phytoalexin wasalexins **276** using the formylation and amination of oxindole. Oxindole has also been formylated via Vilsmeier reagent to afford brassilexin analogues **274**. Aqueous ammonia work-up procedure was shown to afford the desired products in reasonable yields (Scheme 82).¹¹¹ Phytoalexins are secondary metabolites biosynthesized *de novo* by plants in response to various forms of stress including pathogen attack.^{112,113}

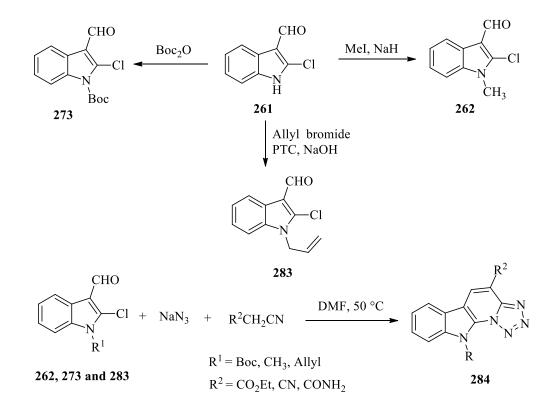
Oxindole on treatment with Vilsmeier reagent afforded the key β -haloaldehyde intermediate **261**. The Boc-protected indole **273** underwent nucleophilic substitution at C-2 by diethylamine to give **280**. Treatment of the tertiary amine **280** with nitrile afforded the indole derivative **281** with an olefinic bond at the β -position of the tertiary amine group, which is the requirement for the key reaction step. The final α -cyclization of the tertiary amine **281** was carried out at 90 °C using DMF as solvent, which afforded the α -carboline **281**. (Scheme 83).¹¹⁴ α -Carbolines have diverse biological activities such as antitumor,¹¹⁵ anti-HIV,^{116,117} antiviral, anxiolytic, anti-inflammatory and CNS-stimulating activities.¹¹⁸





Scheme 83

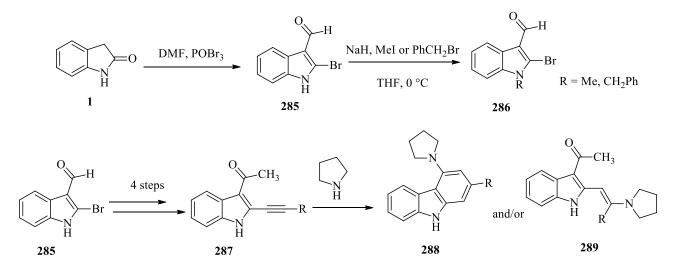
Annelated α -carbolines **284** have been synthesized from oxindole using a one-pot threecomponent reaction involving an intra molecular [3+2]-dipolar cycloaddition reaction of azides to nitriles (Scheme 84).¹¹⁹

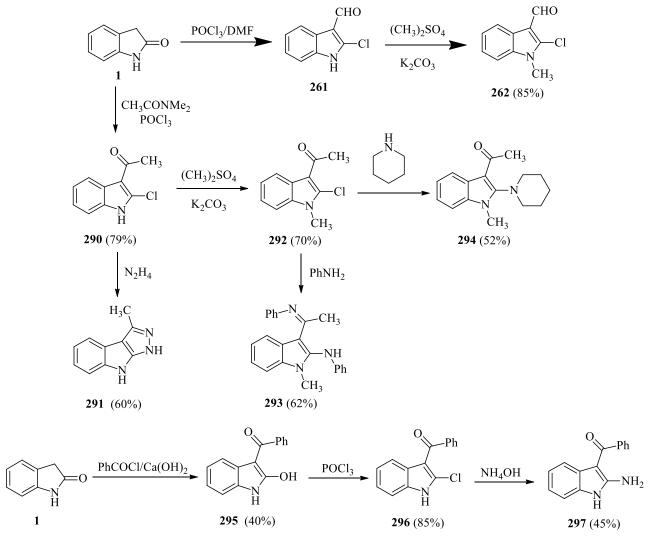


Scheme 84

A powerful aminobenzannulation reaction has been exploited for the synthesis of aminosubstituted carbazoles **288**. The precursors are heterocycles bearing a methyl ketone group *ortho* to an internal alkyne **287** that can be obtained in three or four classical reactions. These reactions include Vilsmeier-Haack, Sonogashira, and Grignard reactions, and Ley's oxidation. Upon aminobenzannulation, an interesting range of carbazoles are obtained along with enamine formation in some cases. The reaction is useful since *meta*-substituted heterocycles **288** are produced and it also differs from classical heterocyclic methods which go through closure at the heteroatom containing ring instead of benzene ring formation (Scheme 85).¹²⁰

According to Monge's studies, a series of aminoindoles **291**, **293**, **294**, and **295** were obtained from oxindole (Scheme 86) that were studied as anti-hypertensive agents and inhibitors of platelet aggregation.¹²¹

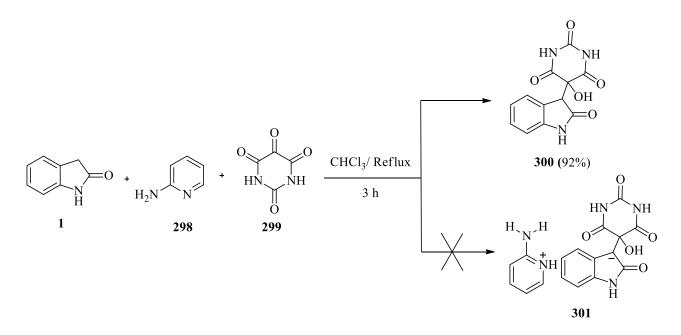




Scheme 86

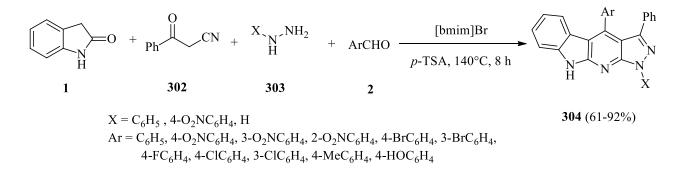
7. One-Pot Reactions

Bazgir and coworkers investigated the synthesis of new barbiturate salts containing a 2-aminopyridinium moiety by an uncatalyzed three-component condensation of different C-H acids, 2aminopyridines **298**, and pyrimidine-tetraones **299** in refluxing chloroform. Unlike with 1,3dicarbonyl compounds, it was found that when oxindole **1** was used as a C-H acid, the desired barbituric salt **301** was not obtained and 5-hydroxy-5-(2-oxoindolin-3-yl)pyrimidine-2,4,6(1H,3H,5H)-trione **300** resulted in 92% yield (Scheme 87).¹²²



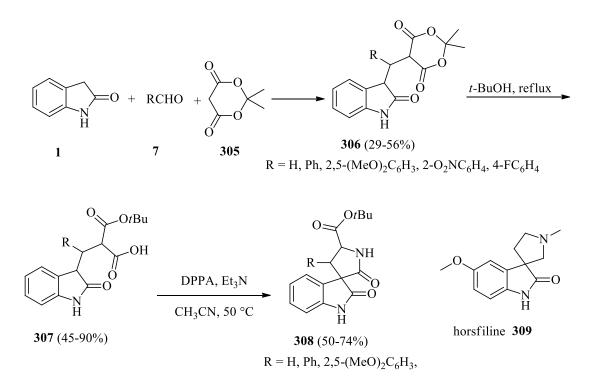
Scheme 87

A one-pot method for the synthesis of compound **304** was performed via a four-component condensation reaction of oxindole **1**, 3-oxo-3-phenylpropanenitrile **302**, various hydrazines **303**, and aldehydes in the ionic liquid [bmim]Br (Scheme 88).¹²³



Scheme 88

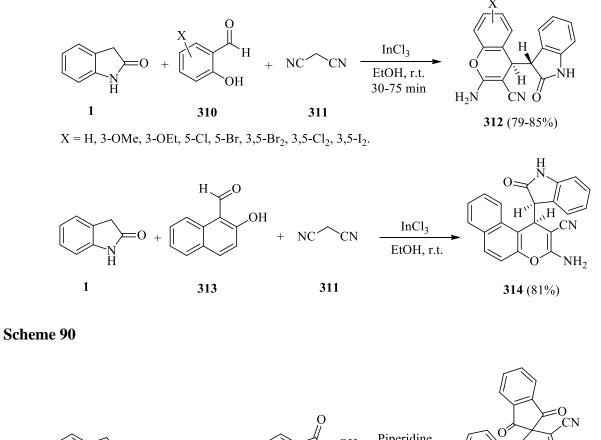
The one-pot reaction between oxindole, aldehydes, and Meldrum's acid **305** afforded the useful intermediates **306** for the synthesis of spiro[pyrrolidino-3,3'-oxindoles] **308** related to the natural product horsfiline **309** (Scheme 89).¹²⁴

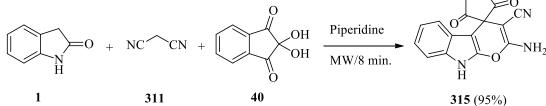


Scheme 89

A facile one-pot synthesis of 4-substituted 2-amino-4H-chromenes **312** and **314** has been carried out using oxindole **1**, malononitrile **311**, and different substituted salicylaldehydes **310** or 2-hydroxynaphthalene-1-carbaldehyde **313** in the presence of indium trichloride as a catalyst (Scheme 90).¹²⁵

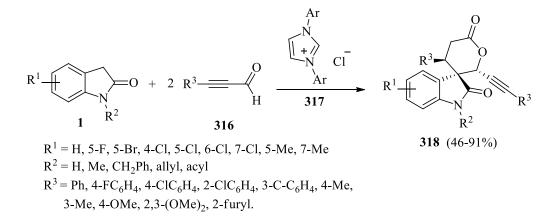
Shaker and coworkers reported their findings in the three-component reaction of oxindole 1, ninhydrin 40 and malononitrile 311 in the presence of piperidine under microwave irradiation to give the desired product 315 in high yield (Scheme 91).¹²⁶





8. Domino Reactions

The stereoselective synthesis of spirooxindole-4*H*-pyran-2-one derivatives **318** was performed *via* an NHC-catalyzed (N-heterocyclic carbenes **317**) three-component domino reaction of alkynyl aldehydes **316** with oxindole **1** (Scheme 92).¹²⁷ The reaction proceeded smoothly in good yields with good to high diastereoselectivities.



9. Conclusions

The biological activities of oxindole derivatives make these compounds versatile synthetic targets as well as important structural units in medicinal and synthetic organic chemistry. In this review, we classified oxindole reactions in five classes including reactions on the C-3 atom, nitrogen atom, phenylene ring, carbonyl site, and composition of these reactions. Oxindole as a unique substrate is also a versatile starting material in one-pot and domino reactions.

10. Acknowledgements

We are grateful for financial support from the Research Council of Alzahra University.

References

- Dreifuss, A. A.; Bastos-Pereira, A. L.; Ávila, T. V.; Soley, B. de S.; Rivero, A. J.; Aguilar, J. L.; Acco, A. J. Ethnopharmacol. 2010, 130, 127-133.
- 1. <u>http://dx.doi.org/10.1016/j.jep.2010.04.029</u> PMid:20435132
- García Giménez, D.; García Prado, E.; Sáenz Rodríguez, T.; Fernández Arche, A.; De La Puerta, R. *Planta Med.* 2010, *76*, 133-136. <u>http://dx.doi.org/10.1055/s-0029-1186048</u> PMid:19724995
- 3. Bishop, J. M. *Science* **1987**, *335*, 305-311. http://dx.doi.org/10.1126/science.3541204

4. Guan, H.; Laird, A. D.; Blake, R. A.; Tang, C.; Liang, C. *Bioorg. Med. Chem. Lett.* **2004**, *14*, 187-190.

http://dx.doi.org/10.1016/j.bmcl.2003.09.069

- 5. Plowman, G. D.; Ullrich, A.; Shawver, L. K. Drug News Perspect. 1994, 7, 334-339.
- 6. Klein, J. E. M. N.; Taylor, R. J. K. Eur. J. Org. Chem. 2011, 6821-6841.
- Kang, T. H.; Murakami, Y.; Matsumoto, K.; Takayama, H.; Kitajima, M.; Aimi, N.; Watanabe, H. *Eur. J. Pharmacol.* 2002, *455*, 27-34. http://dx.doi.org/10.1016/S0014-2999(02)02581-5
- Swensen, A. M.; Herrington, J.; Bugianesi, R. M.; Dai, G.; Haedo, R. J.; Ratliff, K. S.; Smith, M. M.; Warren, V. A.; Arneric, S. P.; Eduljee, C.; Parker, D.; Snutch, T. P.; Hoyt, S. B.; London, C.; Duffy, J. L.; Kaczorowski, G. J.; McManus, O. B. *Mol. Pharmacol.* 2012, *81*, 488-497.

http://dx.doi.org/10.1124/mol.111.075226 PMid:22188924

- Whatmore, J. L.; Swann, E.; Barraja, P.; Newsome, J. J.; Bunderson, M.; Beall, H. D.; Tooke, J. E.; Moody, C. J. *Angiogenesis* 2002, *5*, 45-51. http://dx.doi.org/10.1023/A:1021528628524
- 10. Peddibhotla, S. *Curr. Bioactive Compd.* **2009**, *5*, 20-38. <u>http://dx.doi.org/10.2174/157340709787580900</u>
- Abbadie, C.; McManus, O. B.; Sun, S. Y.; Bugianesi, R. M.; Dai, G.; Haedo, R. J.; Herrington, J. B.; Kaczorowski, G. J.; Smith, M. M.; Swensen, A. M.; Warren, V. A.; Williams, B.; Arneric, S. P.; Eduljee, C.; Snutch, T. P.; Tringham, E. W.; Jochnowitz, N.; Liang, A.; Euan MacIntyre, D.; McGowan, E.; Mistry, S.; White, V. V.; Hoyt, S. B.; London, C.; Lyons, K. A.; Bunting, P. B.; Volksdorf, S.; Duffy, J. L. *J. Pharmacol. Exp. Ther.* **2010**, *334*, 545-55. <u>http://dx.doi.org/10.1124/jpet.110.166363</u> PMid:20439438
- 12. Wahl, A.; Bagard, P. Bull. Soc. Chim. 1909, 5, 1033.
- 13. Wahl, A.; Bagard, P. Compt. rend. 1909, 148, 716.
- 14. Wahl, A.; Bagard, P. Compt. rend. 1910, 149, 132.
- 15. Ölgen, S.; Akaho, E.; Nebioglu, D. Farmaco 2005, 60, 497-506. <u>http://dx.doi.org/10.1016/j.farmac.2005.01.015</u> PMid:15927182
- 16. Kniess, T.; Bergmann, R.; Kuchar, M.; Steinbach, J.; Wuest, F. *Bioorg. Med. Chem.* 2009, *17*, 7732-7742. <u>http://dx.doi.org/10.1016/j.bmc.2009.09.038</u> PMid:19822433
- 17. Zhang, W.; Go, M.-L. *Bioorg. Med. Chem.* 2009, *17*, 2077-2090. <u>http://dx.doi.org/10.1016/j.bmc.2008.12.052</u> PMid:19200740
- Villemin, D.; Martin, B. Synth. Commun. 1998, 28, 3201-3208. http://dx.doi.org/10.1080/00397919808004422

- 19. Gholamzadeh, P.; Ziarani, G. M.; Badiei, A.; Bahrami, Z. *Eur. J. Chem.* **2012**, *3*, 279-282. http://dx.doi.org/10.5155/eurjchem.3.3.279-282.630
- Ding, K.; Wang, G.; Deschamps, J. R.; Parrish, D. A.; Wang, S. *Tetrahedron Lett.* 2005, 46, 5949-5951. http://dx.doi.org/10.1016/j.tetlet.2005.06.114
- 21. Trost, B. M.; Zhang, Y. Chem. Eur. J. 2011, 17, 2916-2922. <u>http://dx.doi.org/10.1002/chem.201002569</u> PMid:21290436
- Spencer, J.; Nielsen, B. V.; Thomas, M. J. K.; Male, L.; Coles, S. J. Acta Crystallogr., Sect. C: Cryst. Struct. Commun. 2011, 67, m245-m248. <u>http://dx.doi.org/10.1107/S0108270111021536</u>
 PMid:21727623
- Andreani, A.; Leoni, A.; Locatelli, A.; Morigi, R.; Rambaldi, M.; Pietra, C.; Villetti, G. *Eur. J. Med. Chem.* 2000, *35*, 77-82. <u>http://dx.doi.org/10.1016/S0223-5234(00)00103-3</u>
- Sun, L.; Tran, N.; Tang, F.; App, H.; Hirth, P.; McMahon, G.; Tang, C. J. Med. Chem. 1998, 41, 2588-2603.
 <u>http://dx.doi.org/10.1021/jm980123i</u> PMid:9651163
- 25. Hoessel, R.; Leclerc, S.; Endicott, J. A.; Nobel, M. E. M.; Lawrie, A.; Tunnah, P.; Leost, M.; Damiens, E.; Marie, D.; Marko, D.; Niederberger, E.; Tang, W.; Eisenbrand, G.; Meijer, L. *Nat. Cell. Biol.* 1999, *1*, 60-67. http://dx.doi.org/10.1038/9035 PMid:10559866
- Wee, X. K.; Yeo, W. K.; Zhang, B.; Tan, V. B. C.; Lim, K. M.; Tay, T. E.; Go, M.-L. *Bioorg. Med. Chem.* 2009, *17*, 7562-7571. <u>http://dx.doi.org/10.1016/j.bmc.2009.09.008</u> PMid:19783149
- Sassatelli, M.; Saab, E.; Anizon, F.; Prudhomme, M.; Moreau, P. *Tetrahedron Lett.* 2004, 45, 4827-4830. http://dx.doi.org/10.1016/j.tetlet.2004.04.167
- Gholamzadeh, P.; Ziarani, G. M.; Badiei, A.; Soorki, A. A.; Lashgari, N. *Res. Chem. Intermed.* 2012, In Press, Doi: 10.1007/s11164-012-0909-y. <u>http://dx.doi.org/10.1007/s11164-012-0909-y</u>
- 29. Sassatelli, M.; Bouchikhi, F.; Messaoudi, S.; Anizon, F.; Debiton, E.; Barthomeuf, C.; Prudhomme, M.; Moreau, P. *Eur. J. Med. Chem.* 2006, *41*, 88-100. <u>http://dx.doi.org/10.1016/j.ejmech.2005.10.004</u> PMid:16330129
- Mei, J.; Graham, K. R.; Stalder, R.; Reynolds, J. R. Org. Lett. 2010, 12, 660-663. <u>http://dx.doi.org/10.1021/o1902512x</u> PMid:20099892

- 31. Shvets, A.; Kurbatov, S. *Chem. Heterocycl. Compd.* **2009**, *45*, 866-867. http://dx.doi.org/10.1007/s10593-009-0344-1
- Chakrabarty, M.; Mukherji, A.; Arima, S.; Harigaya, Y.; Pilet, G. Monatsh. Chem. 2009, 140, 189-197.

http://dx.doi.org/10.1007/s00706-008-0066-6

- 33. Kniess, T.; Kuchar, M.; Wuest, F. *Synth. Commun.* **2008**, *38*, 3017-3022. http://dx.doi.org/10.1080/00397910802044256
- Andreani, A.; Burnelli, S.; Granaiola, M.; Leoni, A.; Locatelli, A.; Morigi, R.; Rambaldi, M.; Varoli, L.; Calonghi, N.; Cappadone, C.; Farruggia, G.; Zini, M.; Stefanelli, C.; Masotti, L. J. *Med. Chem.* 2007, *50*, 3167-3172.
 <u>http://dx.doi.org/10.1021/jm070235m</u> PMid:17559205
- Sun, L.; Tran, N.; Liang, C.; Tang, F.; Rice, A.; Schreck, R.; Waltz, K.; Shawver, L. K.; McMahon, G.; Tang, C. J. Med. Chem. 1999, 42, 5120-5130. <u>http://dx.doi.org/10.1021/jm9904295</u>
- 36. Shih, M.-H.; Yeh, M.-Y. *Tetrahedron* **2003**, *59*, 4103-4111. <u>http://dx.doi.org/10.1016/S0040-4020(03)00574-X</u>
- 37. Takaya, H.; Ito, M.; Murahashi, S.-I. J. Am. Chem. Soc. 2009, 131, 10824-10825. <u>http://dx.doi.org/10.1021/ja9036669</u> PMid:19606857
- 38. Bartsch, H.; Eiden, F.; Buchborn, H. *Arch. Pharm.* **1982**, *315*, 481-490. <u>http://dx.doi.org/10.1002/ardp.19823150602</u>
- 39. Engqvist, R.; Bergman, J. *Tetrahedron* **2003**, *59*, 9649-9653. <u>http://dx.doi.org/10.1016/j.tet.2003.09.084</u>
- 40. Beccalli, E. M.; Marchesini, A. *Synth. Commun.* **1993**, *23*, 2945-2955. <u>http://dx.doi.org/10.1080/00397919308011136</u>
- 41. M. Beccalli, E.; Marchesini, A.; Pilati, T. *Tetrahedron* **1994**, *50*, 12697-12712.
- 42. Trost, B. M.; Stiles, D. T. Org. Lett. 2007, 9, 2763-2766.
 <u>http://dx.doi.org/10.1021/ol070971k</u>
 PMid:17592853
- 43. Kende, A.; Hodges, J. *Synth. Commun.* **1982**, *12*, 1-10. http://dx.doi.org/10.1080/00397918208080058
- 44. Kende, A. S.; Koch, K.; Smith, C. A. *J. Am. Chem. Soc.* **1988**, *110*, 2210-2218. <u>http://dx.doi.org/10.1021/ja00215a034</u>
- 45. Fuchs, J. R.; Funk, R. L. Org. Lett. 2005, 7, 677-680. <u>http://dx.doi.org/10.1021/ol047532v</u> PMid:15704923
- 46. Lockman, J. W.; Reeder, M. D.; Robinson, R.; Ormonde, P. A.; Cimbora, D. M.; Williams, B. L.; Willardsen, J. A. *Bioorg. Med. Chem. Lett.* 2011, 21, 1724-1727.
 <u>http://dx.doi.org/10.1016/j.bmcl.2011.01.077</u> PMid:21316225

- 47. Bergman, J.; Romero, I. J. Heterocycl. Chem. **2010**, 47, 1215-1220. http://dx.doi.org/10.1002/jhet.453
- 48. Goehring, R. R. *Org. Prep. Proced. Int.* **1995**, *27*, 691-694. http://dx.doi.org/10.1080/00304949509458534
- Vachal, P.; Miao, S.; Pierce, J. M.; Guiadeen, D.; Colandrea, V. J.; Wyvratt, M. J.; Salowe, S. P.; Sonatore, L. M.; Milligan, J. A.; Hajdu, R.; Gollapudi, A.; Keohane, C. A.; Lingham, R. B.; Mandala, S. M.; DeMartino, J. A.; Tong, X.; Wolff, M.; Steinhuebel, D.; Kieczykowski, G. R.; Fleitz, F. J.; Chapman, K.; Athanasopoulos, J.; Adam, G.; Akyuz, C. D.; Jena, D. K.; Lusen, J. W.; Meng, J.; Stein, B. D.; Xia, L.; Sherer, E. C.; Hale, J. J. *J. Med. Chem.* 2012, *55*, 2945-2959.

http://dx.doi.org/10.1021/jm201542d PMid:22364528

- 50. Jensen, T.; Madsen, R. J. Org. Chem. 2009, 74, 3990-3992. <u>http://dx.doi.org/10.1021/jo900341w</u> PMid:19371090
- 51. Grigg, R.; Whitney, S.; Sridharan, V.; Keep, A.; Derrick, A. *Tetrahedron* **2009**, *65*, 4375-4383. <u>http://dx.doi.org/10.1016/j.tet.2009.03.065</u>
- 52. Liu, G.; Huang, T.; Zhang, Y.; Liang, X.; Li, Y.; Li, H. *Catal. Commun.* **2011**, *12*, 655-659. http://dx.doi.org/10.1016/j.catcom.2010.12.021
- Dlinnykh, I. V.; Golubeva, G. A.; Leshcheva, I. F.; Nesterov, V. V.; Antipin, M. Y.; Sviridova, L. A. *Chem. Heterocycl. Compd.* 2004, *40*, 1142-1149. http://dx.doi.org/10.1023/B:COHC.0000048286.22570.9f
- 54. Companyo, X.; Zea, A.; Alba, A.-N. R.; Mazzanti, A.; Moyano, A.; Rios, R. *Chem. Commun.* 2010, 46, 6953-6955.
 <u>http://dx.doi.org/10.1039/c0cc01522a</u> PMid:20730196
- 55. Wang, H.; Chen, M.; Wang, L. *Chem. Pharm. Bull.* **2007**, *55*, 1439-1441. http://dx.doi.org/10.1248/cpb.55.1439
- 56. Wilson, R. M.; Hengge, A. C.; Ataei, A.; Chantarasiri, N. J. Org. Chem. **1990**, 55, 193-197. <u>http://dx.doi.org/10.1021/jo00288a032</u>
- Mahmoud, M. R.; El-Bordany, E. A. A.; Hassan, N. F.; El-Azm, F. S. M. A. *Phosphorus, Sulfur Silicon Relat. Elem.* 2007, *182*, 2507-2521. http://dx.doi.org/10.1080/10426500701506465
- Phillips, D. P.; Hudson, A. R.; Nguyen, B.; Lau, T. L.; McNeill, M. H.; Dalgard, J. E.; Chen, J.-H.; Penuliar, R. J.; Miller, T. A.; Zhi, L. *Tetrahedron Lett.* 2006, 47, 7137-7138. <u>http://dx.doi.org/10.1016/j.tetlet.2006.08.004</u>
- 59. Rossi, E.; Abbiati, G.; Canevari, V.; Celentano, G.; Magri, E. *Synthesis* **2006**, 299-304. <u>http://dx.doi.org/10.1055/s-2005-918509</u>
- 60. Trost, B. M.; Stiles, D. T. Org. Lett. 2005, 7, 2117-2120. <u>http://dx.doi.org/10.1021/ol050395x</u> PMid:15901148

- Shen, L.; Hsung, R. P.; Zhang, Y.; Antoline, J. E.; Zhang, X. Org. Lett. 2005, 7, 3081-3084. <u>http://dx.doi.org/10.1021/ol051094q</u> PMid:15987210
- Antonchick, A. P.; Samanta, R.; Kulikov, K.; Lategahn, J. Angew. Chem. Int. Ed. 2011, 50, 8605-8608.

http://dx.doi.org/10.1002/anie.201102984 PMid:21793137

- 63. Katritzky, A. R.; Yao, G.; Lan, X.; Zhao, X. J. Org. Chem. **1993**, 58, 2086-2093. http://dx.doi.org/10.1021/j000060a025
- 64. Sakakura, A.; Kawajiri, K.; Ohkubo, T.; Kosugi, Y.; Ishihara, K. J. Am. Chem. Soc. 2007, 129, 14775-14779.
 <u>http://dx.doi.org/10.1021/ja075824w</u>
 PMid:17983230
- 65. Berry, D. J.; DiGiovanna, C. V.; Metrick, S. S.; Murugan, R. Arkivoc 2001, (i), 201-226.
- 66. Rajeswaran, W. G.; Cohen, L. A. *Tetrahedron* **1998**, *54*, 11375-11380. http://dx.doi.org/10.1016/S0040-4020(98)00679-6
- 67. Akai, S.; Tsujino, T.; Naka, T.; Tanimoto, K.; Kita, Y. *Tetrahedron Lett.* **2001**, *42*, 7315-7317. <u>http://dx.doi.org/10.1016/S0040-4039(01)01547-7</u>
- Gandon, V.; Aubert, C.; Malacriab, M.; Vollhardt, K. P. C. *Chem. Commun.* 2008, 1599-1601. <u>http://dx.doi.org/10.1039/b716841a</u> PMid:18354812
- Altman, R. A.; Hyde, A. M.; Huang, X.; Buchwald, S. L. J. Am. Chem. Soc. 2008, 130, 9613– 9620.

http://dx.doi.org/10.1021/ja803179s

PMid:18588302 PMCid:2587375

- 70. Black, D. St.C.; Rezaie, R. *Tetrahedron Lett.* **1999**, *40*, 4251-4254. <u>http://dx.doi.org/10.1016/S0040-4039(99)00699-1</u>
- 71. Ghandi, M.; Salahi, S.; Hasani, M. *Tetrahedron Lett.* **2011**, *52*, 270-273. <u>http://dx.doi.org/10.1016/j.tetlet.2010.11.019</u>
- 72. Shoji, T.; Inoue, Y.; Ito, S. *Tetrahedron Lett.* **2012**, *53*, 1493-1496. http://dx.doi.org/10.1016/j.tetlet.2012.01.044
- 73. Meragelman, K. M.; West, L. M.; Northcote, P. T.; Pannell, L. K.; McKee, T. C.; Boyd, M. R. *J. Org. Chem.* 2002, 67, 6671-6678.
 <u>http://dx.doi.org/10.1021/jo020120k</u>
- 74. Wahlström, N.; Bergman, J. *Tetrahedron Lett.* **2004**, *45*, 7273-7275. http://dx.doi.org/10.1016/j.tetlet.2004.08.024
- 75. Busch-Petersen, J.; Corey, E. J. *Org. Lett.* **2000**, *2*, 1641-1643. <u>http://dx.doi.org/10.1021/o1005964+</u> PMid:10841499
- 76. Yamada, S.; Yaguchi, S.; Matsuda, K. *Tetrahedron Lett.* **2002**, *43*, 647-651. <u>http://dx.doi.org/10.1016/S0040-4039(01)02208-0</u>

- 77. Sumpter, W. C.; Miller, M.; Hendrick, L. N. J. Am. Chem. Soc. **1945**, 67, 1656-1658. http://dx.doi.org/10.1021/ja01226a011
- Lackey, K.; Cory, M.; Davis, R.; Frye, S. V.; Harris, P. A.; Hunter, R. N.; Jung, D. K.; McDonald, O. B.; McNutt, R. W.; Peel, M. R.; Rutkowske, R. D.; Veal, J. M.; Wood, E. R. *Bioorg. Med. Chem. Lett.* 2000, *10*, 223-226. http://dx.doi.org/10.1016/S0960-894X(99)00668-X
- 79. Itoh, N.; Sakamoto, T.; Miyazawa, E.; Kikugawa, Y. *J. Org. Chem.* **2002**, *67*, 7424-7428. <u>http://dx.doi.org/10.1021/jo0260847</u>
- Lai, J. Y. Q.; Cox, P. J.; Patel, R.; Sadiq, S.; Aldous, D. J.; Thurairatnam, S.; Smith, K.; Wheeler, D.; Jagpal, S.; Sofia Parveen; Fenton, G.; Harrison, T. K. P.; McCarthy, C.; Bamborough, P. *Bioorg. Med. Chem. Lett.* **2003**, *13*, 3111-3114. <u>http://dx.doi.org/10.1016/S0960-894X(03)00658-9</u>
- 81. Bergman, J.; Engqvist, R.; Stålhandske, C.; Wallberg, H. *Tetrahedron* **2003**, *59*, 1033-1048. <u>http://dx.doi.org/10.1016/S0040-4020(02)01647-2</u>
- Patteux, C.; Levacher, V.; Dupas, G. Org. Lett. 2003, 5, 3061-3063.
 <u>http://dx.doi.org/10.1021/ol035049z</u>
 PMid:12916981
- 83. Friedländer, P. *Chem. Ber.* **1882**, *15*, 2572-2575. http://dx.doi.org/10.1002/cber.188201502219
- 84. McGeachin, S. G. *Can. J. Chem.* **1966**, *44*, 2323-2328. <u>http://dx.doi.org/10.1139/v66-348</u>
- 85. Chuiguk, V. *Chem. Heterocycl. Compd.* **1973**, *9*, 656-656. <u>http://dx.doi.org/10.1007/BF00480587</u>
- 86. Chan, F.; Magnus, P.; McIver, E. G. *Tetrahedron Lett.* **2000**, *41*, 835-838. <u>http://dx.doi.org/10.1016/S0040-4039(99)02204-2</u>
- 87. Fröhner, W.; Monse, B.; Braxmeier, T. M.; Casiraghi, L.; Sahagún, H.; Seneci, P. Org. Lett. 2005, 7, 4573-4576. <u>http://dx.doi.org/10.1021/ol051550a</u> PMid:16209482
- Ginnari-Satriani, L.; Casagrande, V.; Bianco, A.; Ortaggi, G.; Franceschin, M. Org. Biomol. Chem. 2009, 7, 2513-2516. <u>http://dx.doi.org/10.1039/b904723a</u> PMid:19503922
- 89. Huang, A.; Kodanko, J. J.; Overman, L. E. *J. Am. Chem. Soc.* 2004, *126*, 14043-14053. <u>http://dx.doi.org/10.1021/ja046690e</u> PMid:15506768
- 90. Trost, B. M.; Zhang, Y.; Zhang, T. J. Org. Chem. 2009, 74, 5115-5117. <u>http://dx.doi.org/10.1021/jo900760r</u> PMid:19588998

- 91. Robertson, D. W.; Krushinski, J. H.; Beedle, E. E.; Wyss, V.; Pollock, G. D.; Wilson, H.; Kauffman, R. F.; Hayes, J. S. J. Med. Chem. 1986, 29, 1832-1840. <u>http://dx.doi.org/10.1021/jm00160a006</u>
- Robertson, D. W.; Krushinski, J. H.; Pollock, G. D.; Wilson, H.; Kauffman, R. F.; Hayes, J. S. *J. Med. Chem.* 1987, *30*, 824-829. http://dx.doi.org/10.1021/jm00388a014
- 93. Thompson, A. M.; Rewcastle, G. W.; Tercel, M.; Dobrusin, E. M.; Fry, D. W.; Kraker, A. J.; Denny, W. A. J. Med. Chem. 1993, 36, 2459-2469. <u>http://dx.doi.org/10.1021/jm00069a003</u>
- 94. Corwin, A. H.; Krieble, R. H. J. Am. Chem. Soc. **1941**, 63, 1829-1834. http://dx.doi.org/10.1021/ja01852a010
- 95. Blanche, E. A.; Maskell, L.; Colucci, M. A.; Whatmore, J. L.; Moody, C. J. *Tetrahedron* 2009, 65, 4894–4903.
 http://dx.doi.org/10.1016/j.tet.2009.04.014
- 96. Howard, H. R.; Sarges, R.; Siegel, T. W.; Beyer, T. A. Eur. J. Org. Chem. 1992, 27, 779-789.
- 97. Beyer, T. A.; Hutson, N. J. Metab., Clin. Exp. 1986, 35, 1-3.
- 98. Cheng, H.-M.; González, R. G.; Barnett, P. A.; Aguayo, J. B.; Wolfe, J.; Chylack, L. T. *Exp. Eye Res.* 1985, 40, 223-229. http://dx.doi.org/10.1016/0014-4835(85)90007-7
- 99. Niakan, E.; Harati, Y.; Comstock, J. P. *Metabolism* **1986**, *35*, 224-234. <u>http://dx.doi.org/10.1016/0026-0495(86)90205-2</u>
- 100. Beyersbergen van Henegouwen, W. G.; Fieseler, R. M.; Rutjes, F. P. J. T.; Hiemstra, H. J. Org. Chem. 2000, 65, 8317-8325.
 http://dx.doi.org/10.1021/jo001119t
- 101. McComas, C. C.; Vu, A. T.; Mahaney, P. E.; Cohn, S. T.; Fensome, A.; Marella, M. A.; Nogle, L.; Trybulski, E. J.; Ye, F.; Zhang, P.; Alfinito, P.; Bray, J.; Johnston, G.; Koury, E.; Deecher, D. C. *Bioorg. Med. Chem. Lett.* **2008**, *18*, 4929-4931. http://dx.doi.org/10.1016/j.bmcl.2008.08.060 PMid:18771916
- 102. Porcs-Makkay, M.; Volk, B.; Kapiller-Dezsofi, R.; Mezei, T.; Simig, G. *Monatsh. Chem.* 2004, *135*, 697-711.
 http://dx.doi.org/10.1007/s00706-003-0127-9
- 103. Lee, E. S.; Park, J.-G.; Jahng, Y. *Tetrahedron Lett.* **2003**, *44*, 1883-1886. http://dx.doi.org/10.1016/S0040-4039(03)00080-7
- 104. Fensome, A.; Bender, R.; Cohen, J.; Collins, M. A.; Mackner, V. A.; Miller, L. L.; Ullrich, J. W.; Winneker, R.; Wrobel, J.; Zhang, P.; Zhangb, Z.; Zhu, Y. *Bioorg. Med. Chem. Lett.* 2002, *12*, 3487-3490.

http://dx.doi.org/10.1016/S0960-894X(02)00746-1

105. Jha, M.; Blunt, B. *Tetrahedron Lett.* **2009**, *50*, 6044-6047. <u>http://dx.doi.org/10.1016/j.tetlet.2009.08.057</u>

- 106. Jha, M.; Chou, T.-Y.; Blunt, B. *Tetrahedron* **2011**, *67*, 982-989. <u>http://dx.doi.org/10.1016/j.tet.2010.11.105</u>
- 107. Deng, H.; Konopelski, J. P. *Org. Lett.* **2001**, *3*, 3001-3004. <u>http://dx.doi.org/10.1021/ol016379r</u> PMid:11554828
- 108. Kanbe, K.; Naganawa, H.; Nakamura, K. T.; Okami, Y.; Takeuchi, T. *Biosci. Biotech. Biochem.* **1993**, *57*, 636-637.
 <u>http://dx.doi.org/10.1271/bbb.57.636</u>
- 109. Olesen, P. H.; Hansen, J. B.; Engelstoft, M. J. Heterocyclic Chem. **1995**, *32*, 1641-1642. <u>http://dx.doi.org/10.1002/jhet.5570320540</u>
- 110. Engqvist, R.; Javaid, A.; Bergman, J. Eur. J. Org. Chem. 2004, 2589-2592.
- 111. Pedras, M. S. C.; Jha, M. J. Org. Chem. 2005, 70, 1828-1834. <u>http://dx.doi.org/10.1021/jo0479866</u> PMid:15730307
- 112. Pedras, M. S. C.; Hossain, M.; Sarwar, M. G.; Montaut, S. *Bioorg. Med. Chem. Lett.* **2004**, *14*, 5469-5471.

http://dx.doi.org/10.1016/j.bmcl.2004.09.014

PMid:15482905

- 113. Soledade, M.; Pedras, C.; Smith, K. C. *Phytochemistry* **1997**, 46, 833-837. <u>http://dx.doi.org/10.1016/S0031-9422(97)00362-2</u>
- 114. Majumder, S.; Bhuyan, P. Synlett 2011, 173-176.
- 115. Burstein, H.; Overmoyer, B.; Gelman, R.; Silverman, P.; Savoie, J.; Clarke, K.; Dumadag, L.; Younger, J.; Ivy, P.; Winer, E. *Invest. New Drugs* 2007, 25, 161-164.
 <u>http://dx.doi.org/10.1007/s10637-006-9007-6</u>
 PMid:16969707
- 116. Li, X.; Vince, R. *Bioorg. Med. Chem.* **2006**, *14*, 2942-2955. <u>http://dx.doi.org/10.1016/j.bmc.2005.12.013</u> PMid:16386908
- 117. Zhao, G.; Wang, C.; Liu, C.; Lou, H. *Mini-Rev. Med. Chem.* 2007, 7, 707-725. <u>http://dx.doi.org/10.2174/138955707781024535</u> PMid:17627583
- 118. Paolini, L. Sci. Rep. Ist. Super. Sanita 1961, 1, 86.
- 119. Bhuyan, P.; Majumder, S. Synlett 2011, 1547-1550.
- 120. Tiano, M.; Belmont, P. *J. Org. Chem.* **2008**, *73*, 4101-4109. <u>http://dx.doi.org/10.1021/jo800249f</u> PMid:18459813
- 121. Monge, A.; Palop, J.; Ramirez, C.; Font, M.; Fernandez-Alvarez, E. *Eur. J. Med. Chem.* **1991**, 26, 179-188.

http://dx.doi.org/10.1016/0223-5234(91)90027-K

122. Ahadi, S.; Abaszadeh, M.; Khavasi, H. R.; Bazgir, A. *Tetrahedron* **2012**, *68*, 2906-2916. <u>http://dx.doi.org/10.1016/j.tet.2012.01.069</u>

- 123. Ghahremanzadeh, R.; Ahadi, S.; Bazgir, A. *Tetrahedron Lett.* **2009**, *50*, 7379-7381. http://dx.doi.org/10.1016/j.tetlet.2009.10.077
- 124. Cochard, F.; Laronze, M.; Prost, É.; Nuzillard, J.-M.; Augé, F.; Petermann, C.; Sigaut, P.; Sapi, J.; Laronze, J.-Y. *Eur. J. Org. Chem.* 2002, 3481-3490.
 <u>http://dx.doi.org/10.1002/1099-0690(200210)2002:20<3481::AID-EJOC3481>3.0.CO;2-C</u>
- 125. Perumal, P.; Lakshmi, N.; Kiruthika, S. E. *Synlett* **2011**, 1389-1394. <u>http://dx.doi.org/10.1055/s-0030-1260563</u>

126. Shaker, R. M.; Mahmoud, A. F.; Abdel-Latif, F. F. J. Chin. Chem. Soc. 2005, 52, 563-567.

127. Du, D.; Hu, Z.; Jin, J.; Lu, Y.; Tang, W.; Wang, B.; Lu, T. *Org. Lett.* **2012**, *14*, 1274-1277. <u>http://dx.doi.org/10.1021/ol300148f</u>

PMid:22352352

Authors' Biographies



Ghodsi Mohammadi Ziarani was born in Iran, in 1964. She received her BSc. degree in Chemistry from Teacher Training University, Tehran, Iran, in 1987, her MSc. degree in Organic Chemistry from the Teacher Training University, Tehran, Iran, under the supervision of Professor Jafar Asgarian and Professor Mohammad Ali Bigdeli in 1991 and her PhD. degree in asymmetric synthesis (Biotransformation) from Laval University, Quebec, Canada under the supervision of Professor Chenevert, in 2000. She is Associate Professor in the Science faculty of Alzahra University. Her research interests include organic synthesis, heterocyclic synthesis, asymmetric synthesis, natural products synthesis, synthetic methodology and applications of nanoheterogeneous catalysts in multicomponent reactions.

Reviews and Accounts



Parisa Gholamzadeh was born in 1986 in Tehran, Iran. She received her B.Sc. and M.Sc. degrees from Alzahra University (2010 and 2012, respectively). Presently she is working towards her PhD. Degree in Organic Chemistry at Alzahra University under the supervision of Dr. Ghodsi Mohammadi Ziarani. Her research field is the synthesis of oxindole based heterocyclic compounds and application of heterogeneous catalysts in organic synthesis and multicomponent reactions.



Negar Lashgari was born in 1985 in Tehran, Iran. She received her B.Sc. degree in Applied Chemistry from Teacher Training University, Tehran, Iran (2008) and her MSc. degree in Organic Chemistry at Alzahra University, Tehran, Iran (2011) under the supervision of Dr. Ghodsi Mohammadi Ziarani. She is currently working towards her PhD. in Nano-Chemistry at University of Tehran under the supervision of Dr. Alireza Badiei and Dr. Ghodsi Mohammadi Ziarani. Her research field is synthesis and application of nano-heterogeneous catalysts in multicomponent reactions.

Reviews and Accounts



Parvin Hajiabbasi was born in1984 in Babol, Mazandaran, Iran. She received her B.Sc. and M.Sc. degrees from Tehran University (2006 and 2008, respectively). She admitted as a Ph.D student in organic chemistry at Alzahra University, Tehran, Iran in 2010. She is presently enduring her researches in heterocyclic synthesis, synthetic methodology and applications of nano-heterogeneous catalysts in multicomponent reactions under supervision of Dr. Ghodsi Mohammadi Ziarani.