The synthesis and transformations of fused bicyclo[2.2.2]octenes

Jure Hren, Slovenko Polanc and Marijan Kočevar*

Faculty of Chemistry and Chemical Technology, University of Ljubljana, Aškerčeva 5, SI-1000 Ljubljana, Slovenia E-mail: <u>marijan.kocevar@fkkt.uni-lj.si</u>

Dedicated to Professor Alan R. Katritzky on the occasion of his 80th birthday

Abstract

The synthesis and transformations of bicyclo[2.2.2]octenes with the emphasis on substituted bicyclo[2.2.2]oct-7-ene-2,3,5,6-tetracarboxylic acid derivatives bearing a substituted amino group at the bridgehead carbon atom are presented. The main topic of this review is the Diels–Alder reaction, as the most important tool for preparing compounds of this type. The transformations of bicyclo[2.2.2]oct-7-ene-2,3,5,6-tetracarboxylic acid dianhydride derivatives with nitrogen-containing nucleophiles are discussed as well as the derivatisation of the olefinic C=C double bond.

Keywords: Bicyclo[2.2.2]octene derivatives, Diels–Alder reaction, 2*H*-pyran-2-ones, anhydrides, succinimides, nucleophiles, hydrogenation

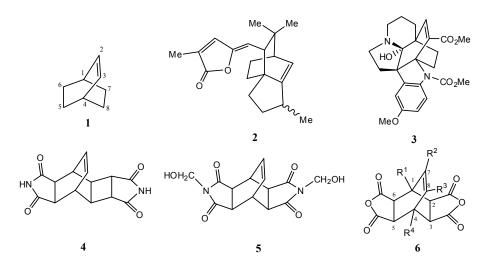
Table of Contents

- 1. Introduction
- 2. The Synthesis of Various Bicyclo[2.2.2]oct-7-ene-2,3,5,6-tetracarboxylic Acid Dianhydride Derivatives
- 3. The Synthesis of Fused Succinimide Derivatives of Bicyclo[2.2.2]octene through a Cycloaddition Reaction
- 4. Transformations of Succinic Anhydride Rings Fused to a Bicyclo[2.2.2]octene Skeleton with Nucleophiles
- 4.1. Reactions with hydrazines and amines
- 4.2. The synthesis of tetraalkyl tetraesters of bicyclo[2.2.2]oct-7-ene-2,3,5,6-tetracarboxylic acid
- 5. Other Transformations of Bicyclo[2.2.2]oct-7-ene-2,3,5,6-tetracarboxylic Acid Derivatives
- 6. Transformations of the Bicyclo[2.2.2]octene C=C Double Bond
- 7. Conclusions

1. Introduction

Bicyclo[2.2.2]oct-7-enes (bicyclo[2.2.2]oct-2-ene when unsubstituted; structure **1**, Scheme 1) represent a very interesting and synthetically challenging class of compounds that have attracted the attention of numerous organic chemists. The representatives of this class can be found in nature and their complete syntheses have also been published (for instance, eremolactone **2**).¹ In many cases the bicyclo[2.2.2]octene skeleton is a part of a more complex polycyclic framework, like in kopsidasine (**3**), a representative of the naturally occurring *Kopsia* alkaloids.² It is also worth mentioning that a random study of activities revealed that mitindomide (**4**) possessing the bicyclo[2.2.2]octene skeleton exhibited a strong and repeatable antitumor activity *in vivo*. Its water-soluble and structurally symmetrical counterpart **5**, which lacks the cyclobutane fragment, also shows a certain antitumor activity.³

In this account we present some of the most efficient and attractive ways of constructing the bicyclo[2.2.2]octene moiety⁴ as well as summarizing our recent work in the field of differently substituted bicyclo[2.2.2]oct-7-ene-2*exo*,3*exo*,5*exo*,6*exo*-tetracarboxylic acid 2,3:5,6-dianhydrides 6^5 with various nitrogen nucleophiles (hydrazines and amines). A subsequent transformation of the products thus obtained, including the C=C double-bond reductions, will also be discussed.

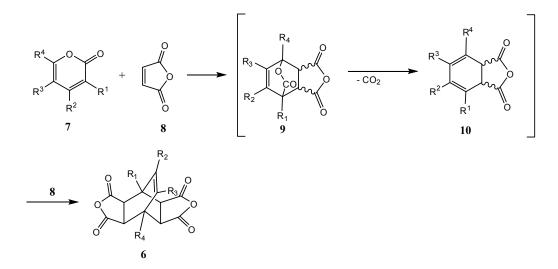


Scheme 1. Various bicyclo[2.2.2] octene-skeleton-containing compounds.

2. The Synthesis of Various Bicyclo[2.2.2]oct-7-ene-2,3,5,6-tetracarboxylic Acid Dianhydride Derivatives

There are various ways of preparing bicyclo[2.2.2]oct-7-ene-tetracarboxylic acid dianhydride derivatives **6**; one of the most usual being a double Diels-Alder cycloaddition of maleic anhydride (**8**), acting as a dienophile onto the 2*H*-pyran-2-one core **7** (Scheme 2).⁴ The first

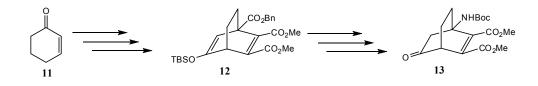
intermediate in the synthesis is a bicyclic bridged lactone **9**, which is formed through the usual thermal [4+2] cycloaddition reaction. Since these reactions are usually run at high temperatures (reflux in toluene, mesitylene, xylene, tetralin, etc.),⁶ a spontaneous extrusion of CO_2 immediately follows the cycloaddition step and another diene **10** is formed. The latter reacts with a second molecule of maleic anhydride (**8**), thus forming a double cycloadduct **6**.



Scheme 2. Reaction of substituted 2H-pyran-2-one 7 with maleic anhydride 8.

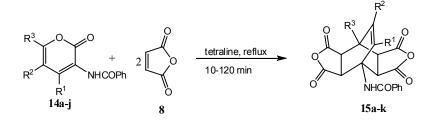
Other ways of preparing this system include the Diels–Alder reaction of a substituted cyclopentadienone system, which is prepared *in situ* from a stable precursor (4-hydroxy-3,4-diphenylcyclopent-2-enone derivative) through a dehydration reaction.⁷ The subsequent addition of one molecule of maleic anhydride, the extrusion of carbon monoxide and the addition of the second molecule of the maleic anhydride leads to a system of type **6**. Some pathways start with an appropriately substituted thiophene derivative, which is in turn oxidized to sulphone. After the first cycloaddition step the sulfur dioxide is eliminated and thus a new diene is formed. It again reacts with another molecule of dienophile, yielding the product with a bicyclo[2.2.2]octene skeleton.⁸ It is also worth mentioning that the starting diene does not need to be a cyclic compound. For example, the reaction of (1E,3E)-4-(trimethylsilyl)buta-1,3-dienyl acetate with maleic anhydride produced **6a** (**6**: R¹=R²=R³=R⁴=H) in a 95% yield after one hour of heating at 100 °C, and in the absence of a solvent.⁹ Vinylketene dithioacetal could also be used as a diene. Here, the regeneration of the diene system, which is necessary for the bicyclic product formation, is enabled through the elimination of thiomethanol.¹⁰

We reported the synthesis of a series of highly substituted double cycloadducts, bearing a protected amino substituent at the bridgehead carbon atom. These were obtained with the cycloaddition of maleic anhydride (8) onto various 2*H*-pyran-2-ones. Compounds with this pattern of substitution are extremely rare. One of them is the bridgehead-functionalized bicyclo[2.2.2]octenone 13, synthesized by Kende *et al.* (Scheme 3).¹¹



Scheme 3. Bridgehead-functionalized bicyclo[2.2.2] octenone and its precursors.

Our approach to the derivatives of the bicyclo[2.2.2] octene system involved the application of 3-benzoylamino-2*H*-pyran-2-ones $14a-j^{12}$ as dienes in the reaction with maleic anhydride 8 (Scheme 4).¹³ With the use of refluxing tetralin we were able to synthesize the double-cycloaddition products 15a-k in short reaction times with good-to-excellent yields (Table 1). The products are formed as crystalline precipitates; their isolation requires only filtration and rinsing with methanol.



Scheme 4. Synthesis of bicyclo[2.2.2]oct-7-ene-tetracarboxylic acid dianhydrides with a benzamide substituent at the bridgehead carbon atom.

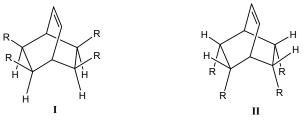
Run	Starting 14	\mathbb{R}^1	R^2	R ³	t (min)	Yield (%)	Product 15
1	14a	Н	Н	Me	15	64	15a
2	14b	Н	Н	2-thienyl	60	76	15b
3	14c	Н	Н	2-furyl	60	72	15c
4	14d	Н	Н	Ph	120	76	15d
5	14e	Н	COMe	Me	90	39	15e
6	14f	Н	4-MeOC ₆ H ₄	Me	10	94	15f
7	14g	Me	Н	Ph	90	80	15g
8	14h	Me	Н	2-thienyl	90	80	15h
9	14i	Н	-(CH ₂) ₄ -		30	63	15i
10	14j	Н	-(CH2	2)5-	60	69	15j
11	14k	Me	Н	2-furyl	90	80	15k

Tahla 1		
	1	Tabla
	ег	Lable

It is also worth noting that the starting compounds containing either thienyl or furyl substituents (14b, 14c, 14h and 14k) react specifically only with the 2*H*-pyran-2-one ring as dienophile, yielding the products 15b, 15c, 15h and 15k as single isomers. The required reaction time seems to decrease if the substituents R^1 and R^2 are electron donating (for example, R^2 =4-MeOC₆H₄, Run 6), which is consistent with the normal electron demand of the Diels–Alder reaction.

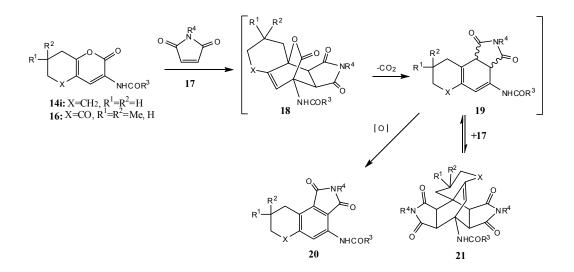
Based on the ¹H NMR spectra of the compounds 15a-k a plane of symmetry was evident, but there was still some ambiguity. There were two possible types of products: I or II. The stereochemical configuration of the products was elucidated by an X-ray study of the compound 15e, which was shown to be of type I, in accordance with the previous reports.^{4,6}

The formation of these products is also in accordance with the *endo*-kinetic control of the Diels–Alder reaction.⁵ There are just a few previously described examples involving maleimides as dienophiles in which unsymmetrical products were obtained under photochemical conditions.¹⁴



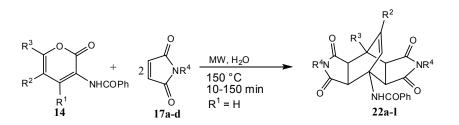
3. The Synthesis of Fused Succinimide Derivatives of Bicyclo[2.2.2]octene through a Cycloaddition Reaction

Bis(succinimide) derivatives of bicyclo[2.2.2]oct-7-ene can be synthesized in the same way as their dianhydride counterparts. The double cycloaddition of maleimides onto pyran-2-one derivatives leads via a several-step reaction to substituted, fused bis(succinimide) derivatives of bicyclo[2.2.2]octene. We first reported such a reaction on a fused 2*H*-pyran-2-one substrate **14i** (Scheme 5) with *N*-ethylmaleimide (**17c**, R^4 =Et), where after 8.75 h of refluxing in boiling decalin the corresponding **21** was isolated in a 56% yield. In the case of derivatives **16** (where X=CO) after prolonged reaction times in refluxing decalin (>20 h) only the appropriately substituted benz[*e*]indoles **20** were formed. To get an insight into the reaction mechanism of the latter transformation (where X=CO) we stopped some of the reactions after 1.5 h of refluxing and obtained the corresponding bicyclo[2.2.2]octene derivatives **21** as the major products (together with lesser amounts of benz[*e*]indoles **20** and unreacted starting pyran-2-ones **16**). The reaction toward **20** must therefore also include a retro Diels–Alder reaction followed by an aromatization reaction. It was also proven that the presence of Rh/C accelerates the reaction toward the products **20**.¹⁵



Scheme 5. Diels-Alder reactions of fused pyran-2-ones with maleimides.

We further expanded the library of bis(succinimide) derivatives of bicyclo[2.2.2]oct-7-enes **22** by employing differently substituted 2*H*-pyran-2-ones **14** and several *N*-alkyl substituted maleimides **17** as the starting materials and reacting them in water, as a solvent, and applying microwaves as the source of energy (Scheme 6, Table 2).¹⁶



Scheme 6. Microwave-assisted synthesis of bis(succinimide) derivatives of bicyclo[2.2.2]oct-7enes 22 in water.

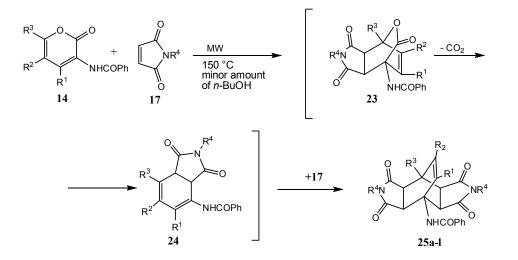
Despite the negligible solubility of the substrates 14 in water at room temperature, most of the cycloaddition reactions were complete within one hour of the irradiation with microwaves at 150 °C, affording the bicyclo[2.2.2]octene derivatives in very good yields. In runs 11 and 12 we found that neat reaction conditions were beneficial for the reactions as the reaction times and the formation of side-products were reduced considerably. The use of microwaves as the energy source and water as the reaction medium seems to have a large effect on the reaction times. If the syntheses of products 22d and 22h (runs 4 and 8) were carried out in refluxing decalin, bp 189–191 °C, after 90–120 min 22d and 22h were obtained in 81 and 76% yields, respectively. This was good evidence that the use of water as the reaction medium and microwaves as a source of heating are beneficial in comparison with thermal reactions in decalin.

Run	Starting	R^2	R^3	R^4	Starting	$t (min)^a$	Yield	Prod.
	14				17		$(\%)^{b}$	22
	$(R^1=H)$							
1	14b	Н	2-thenyl	Et	17c	150	96	22a
2	14c	Н	2-furyl	Ph	17d	90	99	22b
3	14e	COMe	Me	Н	17a	20	82	22c
4	14e	COMe	Me	Me	17b	30	87	22d
5	14e	COMe	Me	Et	17c	30	92	22e
6	14e	COMe	Me	Ph	17d	30	94	22f
7	14f	4-MeOC ₆ H ₄	Me	Ph	17d	10	93	22g
8	14 l	CO ₂ Et	Me	Me	17b	45	86	22h
9	14 l	CO ₂ Et	Me	Et	17c	45	87	22i
10	14l	CO ₂ Et	Me	Ph	17d	60	91	22j
11	14m	CO ₂ Me	CH ₂ CO ₂ Me	Et	17c	30 ^c	82^d	22k
12	14m	CO ₂ Me	CH ₂ CO ₂ Me	Ph	17d	30 ^c	81 ^d	221

Table 2

^a Microwave irradiation at 150 °C in a pressurized tube. ^b Yield of isolated products. ^c Neat reaction. ^d Yield after crystallization from EtOH.

We attempted to expand our methodology toward the library of fused succinimide derivatives of the bicyclo[2.2.2] octene system by further varying the substitution pattern on the starting 2H-pyran-2-ones **14** as well as the reaction conditions (Scheme 7, Table 3).¹⁷ Here, we have applied neat reaction conditions in the presence of a minor amount of a liquid additive (butan-1-ol) and microwave heating, a method which was previously shown to be beneficial in terms of the degree of conversion and the reaction time.¹⁸ We found that this was also the case in the double cycloaddition reaction of maleimides. In other words, the reactions in the presence of small amounts of butan-1-ol took place with higher conversions than the same reactions in the absence of any additive or in butan-1-ol as a solvent. The role of the liquid additive was to rinse the sublimed maleimides from the colder, upper parts of the closed microwave reaction vessel to the lower parts of the same vessel, where the reaction with nonvolatile 2H-pyran-2-ones takes place.



Scheme 7. Synthesis of bis(succinimide) derivatives of bicyclo[2.2.2]oct-7-enes 25 under microwave conditions with the assistance of a minor amount of *n*-BuOH.

Run	Starti	\mathbf{R}^1	R^2	R ³	Starting	R ⁴	t	Yield	Prod.
	ng 14				17		$(\min)^a$	$(\%)^{b}$	25
1	14a	Н	Н	Me	17c	Et	15	93	25a
2	14b	Н	Н	2-thienyl	17d	Ph	40	98	25b
3	14c	Н	Н	2-furyl	17c	Et	45	95	25c
4	14c	Н	Н	2-furyl	17b	Me	45	93	25d
5	14d	Н	Н	Ph	17c	Et	45	85	25e
6	14d	Н	Н	Ph	17d	Ph	25	94	25f
7	14f	Н	4-MeOC ₆ H ₄	Me	17c	Et	15	86	25g
8	14g	Me	Н	Ph	17c	Et	90 ^c	88	25h
9	14g	Me	Н	Ph	17d	Ph	50	97	25i
10	14h	Me	Н	2-thienyl	17c	Et	60	96	25j
11	14h	Me	Н	2-thienyl	17d	Ph	90	98	25k
12	14n	Н	3,4-(MeO) ₂ C ₆ H ₄	Me	17c	Et	10	92	251

Table 3	3
---------	---

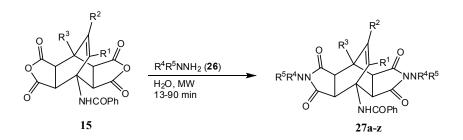
^aMicrowave irradiation at 150 °C in a pressurized tube with the addition of 100 mg butan-1-ol. ^b Yield of isolated products. ^cTemperature was set to 160 °C.

It is also worth mentioning that this method does not require a large excess of maleimide (only 5% excess is needed) and, due to an easy work-up (filtration and washing), it is very appropriate for the synthesis of a large number of new compounds. We have thus synthesized a library of compounds with the use of microwaves and minimal solvent requirements (water and a small amount of additive) by a simple and eco-friendly green approach.

4. Transformations of Succinic Anhydride Rings Fused to a Bicyclo[2.2.2]octene Skeleton with Nucleophiles

4.1. Reactions with hydrazines and amines

It is well known that anhydrides react with amines and hydrazines, producing the corresponding amides and imides.¹⁹ Before our investigation in this field started, to our knowledge there had only been one report on the utilization of the fused bicyclo[2.2.2]octene system (but not containing an amino group at the bridgehead) in a reaction with hydrazine hydrate and phenylhydrazine in an ethanolic solution.²⁰ Only two products were prepared in this investigation and no details about the reaction times were given. Therefore, we decided to investigate the reactivity of the anhydride moieties of bicyclo[2.2.2]oct-7-ene-2*exo*,3*exo*,5*exo*,6*exo*-tetracarboxylic acid 2,3:5,6-dianhydrides **15** toward various hydrazines and amines. Our idea was to perform this reaction in green conditions, i.e., in an aqueous mixture, and to apply microwaves as the source of heating. With the starting material **15** readily available from the previously mentioned double cycloadditions of maleic anhydride with 2*H*-pyran-2-ones, it proved to be an effective way of synthesizing a library of differently substituted, fused *N*-aminosuccinimide derivatives of bicyclo[2.2.2]octene **27** (Scheme 8, Table 4).²¹



Scheme 8. Synthesis of differently substituted *N*-aminosuccinimide derivatives 27 of bicyclo[2.2.2]octene from 15 and hydrazines 26 with water as the solvent and microwaves as the source of energy.

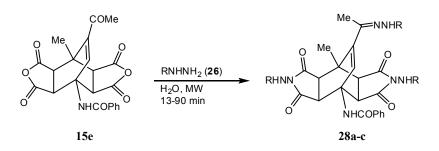
The reaction runs well in most cases, even with a small excess of hydrazine (1.2 eq.). In the case when we applied this transformation to the adduct **15e**, the reaction of the carbonyl group proceeded as well (Scheme 9, Table 5). This reaction enabled us to obtain *N*-aminosuccinimide products **28** containing an additional hydrazono group.^{21b}

Special Issue Reviews and Accounts

Run	15	\mathbf{R}^1	R^2	R ³		26	t	Yield ^d	Prod.
ituii	10	R	R	R	R^4	R ⁵	(min)	(%)	1100.
1	15a	Н	Н	Me	Н	Н	50 ^a	94	27a
2	15a	Н	Н	Me	Η	Me	13 ^a	94	27b
3	15b	Н	Н	2-thienyl	Н	Н	45 ^b	88	27c
4	15c	Н	Н	2-furyl	Η	Me	20^{b}	93	27d
5	15c	Н	Н	2-furyl	Η	Н	$40^{\rm b}$	83	27e
6	15c	Н	Н	2-furyl	Η	$4-BrC_6H_4$	75 ^c	93	27f
7	15c	Н	Н	2-furyl	Η	$4-FC_6H_4$	90 ^c	95	27g
8	15d	Н	Н	Ph	Н	Me	30 ^b	94	27h
9	15d	Н	Н	Ph	Η	Ph	45 ^c	98	27i
10	15f	Н	4-MeOC ₆ H ₄	Me	Η	Н	60 ^a	94	27j
11	15f	Н	4-MeOC ₆ H ₄	Me	Н	Me	90 ^b	95	27k
12	15f	Н	4-MeOC ₆ H ₄	Me	Η	Ph	75 ^c	96	271
13	15g	Me	Н	Ph	Η	Н	30 ^b	87	27m
14	15g	Me	Н	Ph	Η	Ph	75 [°]	97	27n
15	15g	Me	Н	Ph	Н	2-pyridyl	90 ^c	86	270
16	15h	Me	Н	2-thienyl	Η	Н	55 ^b	86	27p
17	15h	Me	Н	2-thienyl	Η	Me	30 ^b	92	27q
18	15i	Н	-(CH	2)4-	Н	Н	45	91	27r
19	15i	Н	-(CH	2)4-	Н	Me	$40^{\rm b}$	80	27s
20	15i	Н	-(CH ₂) ₄ -		Н	Ph	45 ^b	91	27t
21	15j	Н	-(CH	2)5-	Н	Me	30 ^b	84	27u
22	15k	Me	Н	2-furyl	Н	Н	50 ^a	92	27v
23	15k	Me	Н	2-furyl	Н	Me	20^{b}	92	27w
24	15k	Me	Н	2-furyl	Н	2-pyridyl	80 ^c	83	27x
25	15k	Me	Н	2-furyl	Н	Ph	75 [°]	92	27y
26	15k	Me	Н	2-furyl	Me	Me	70 ^c	80	27z

Table 4

^a Microwave irradiation at 100 °C. ^b Microwave irradiation at 150 °C. ^c Microwave irradiation at 160 °C. ^d Yields of isolated products are given.



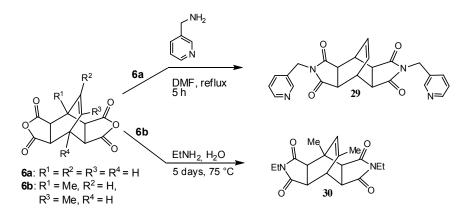
Scheme 9. Reaction of 15e with various hydrazines to the corresponding hydrazones.

l able 5				
Starting 26	T (°C)	t (min)	Yield ^a , (%)	Product
R				
Н	150	60	87	28 a
2-Py	160	75	95	28b
$4-BrC_6H_4$	135	45	96	28c

^aYields of isolated products are given.

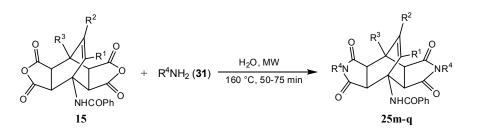
When we analyzed (¹H NMR) a non-completed reaction of **15e** with hydrazine hydrate we found that the reaction mixture consisted of unreacted **15e** and the product **28a**, suggesting that the condensation runs simultaneously at all three reactive centers. Therefore, we have shown that this reaction, under the applied conditions, could not be undertaken in a chemoselective way.

We also wondered if the above-mentioned transformations would proceed with amines. When checking the literature we found that some reactions with representatives of these systems and amines occurred when using refluxing DMF as a solvent²² or by heating an aqueous solution for a long reaction time²³ (Scheme 10).



Scheme 10. Reactions of derivatives 6 with amines under various conditions.

As amines are less nucleophilic than hydrazines, we expected that the transformations would run less smoothly than with hydrazines; however, we found that the transformation of starting **15** with a series of amines toward new bis(succinimide) derivatives of bicyclo[2.2.2]octene runs under similar conditions as with hydrazines, yielding products 25m-q (Scheme 11, Table 6).



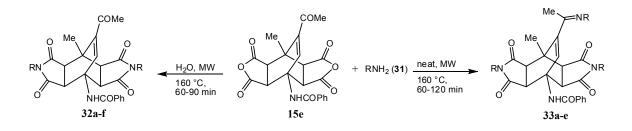
Scheme 11. Microwave-assisted transformation of 15 with amines under aqueous conditions.

Run	Starting 15	\mathbb{R}^1	R ²	R ³	R^4	t (min)	Yield $(\%)^a$	Prod.
1	15c	Н	Н	2-furyl	3-pyridylmethyl	50	99	25m
2	15d	Н	Н	Ph	Bn	75	97	25n
3	15f	Н	4-MeOC ₆ H ₄	Me	3-pyridylmethyl	50	93	250
4	15f	Н	4-MeOC ₆ H ₄	Me	<i>n</i> -Bu	75	87	25p
5	15g	Me	Н	Ph	3-pyridylmethyl	50	85	25q

Т	яh	le	6
	av	10	v

^a Yield of isolated product.

We were also wondering how the acetyl derivative **15e** would react with amines under aqueous conditions. We thought about a possible chemoselective transformation of the additional acetyl group (the reactivity of keto *versus* anhydride functionality). When amines react with aldehydes or ketones imines are formed; they are known, on the other hand, to hydrolyze in the presence of water and at high temperatures back to oxo derivatives. Therefore, we applied aqueous reaction conditions and microwave heating to reactions of **15e** with various amines (Scheme 12, Table 7). We found that substrate **15e** reacts with amines under aqueous conditions in a different way than with hydrazines. With hydrazines, hydrazones **28** were formed (see Scheme 9), but with amines the reaction in water does not proceed on the keto group; both anhydride moieties react, producing **32** in high yields. On the other hand, we found that carrying out the same reaction in neat conditions in the presence of a minor amount of toluene, as an additive, with only 4 eq. of aniline derivative, enables the formation of imines **33** under green conditions.²⁴



Scheme 12. Chemoselective transformations of substrate 15e under aqueous or neat reaction conditions.

Entry	Starting	R	t	Aqueous	Yield	t	Neat	Yield
Liitiy	31	K	(min)	prod. 32	(%) ^a	(min)	prod. 33	(%) ^a
1	31 a	Ph	60	32a	90	60	33 a	75
2	31b	$3-MeC_6H_4$	60	32b	90	60	33b	70
3	31c	$4-ClC_6H_4$	75	32c	81 ^b	75	33c	78
4	31d	3,4-Cl ₂ C ₆ H ₃	75	32d	80^{b}	120	33d	72
5	31e	$3-FC_6H_4$	90	32e	81 ^b	120	33e	71
6	31f	3-pyridylmethyl	60	32f	90	-	-	-

Table 7

^aYield of isolated product. ^bAfter crystallization (MeOH-H₂O).

Optimization studies on the reaction of **15e** with 4-chloroaniline **31c** showed that toluene is a necessary additive. Without it, no suitable condition to finish the reaction could be found. However, the amount of toluene proved to be very important. The optimal quantity was shown to be around 100 mg/0.5 mmol of **15e** in a 10-mL reaction tube. It seems that with such small amounts of toluene the water eliminated during the reaction is evaporated and deposited on the uppermost, coldest parts of the reaction vessel. Only 4-chloroaniline, with a higher boiling point than water, is rinsed back by the toluene to the lower parts of the vessel where the reaction takes place. The formation of **32c** becomes significant with larger amounts of toluene, as too much additive also rinses the water back into the reaction mixture. Running the reaction using two-fold amounts was complete under identical conditions as on the 0.5-mmol scale. However, quadrupling the quantity of the reactants and running the reaction in a classical 10-mL sealed tube proved to be impossible. It resulted in unusual temperature profiles. Therefore, we decided to carry out this experiment in a larger, closed reaction vessel (a heavy-wall Ace pressure tube, 38 mL, Aldrich) and using the CEM Discover "open vessel" mode protocol. Again, the reaction was finished in 75 minutes and we isolated **33c** as the sole product in an 83% yield.

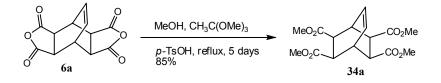
The reactions proceeded with good yields and with reasonable reaction times. The imines **33** can be formed with aromatic (conjugated) amines only. An attempt to use nonconjugated amines (for instance, **31f**) under neat reaction conditions with the substrate **15e** to obtain a product similar to **33** was not successful. This was confirmed by the mass spectrum of the crude reaction

mixture; an analysis using the ¹H NMR spectra was not possible, because of the large number of overlapping signals. The fact that imine-type products **33** were not formed could be attributed to the lower stability of the imine moiety when an aliphatic residue is bound to the imine nitrogen. It is also worth mentioning that the imine-type products are formed, presumably only as *anti* isomers, as their ¹H NMR spectra show only one set of signals. We presumed the *anti* orientation because such an isomer would be less sterically crowded, and with the aromatic and sterically demanding bicyclo[2.2.2]octene groups further apart.

Both sets of reaction conditions (aqueous and neat) complement each other nicely and products **32** and **33** can be prepared with complete selectivity by applying the appropriate reaction conditions. In aqueous mixtures only the anhydride moiety is transformed to the corresponding imide, whereas the neat reaction condition also enables the transformation of the acetyl moiety to the corresponding imine functionality.

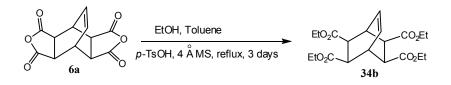
4.2. The synthesis of tetraalkyl tetraesters of bicyclo[2.2.2]oct-7-ene-2,3,5,6- tetracarboxylic acid

A fused anhydride ring can serve as a useful synthon for the preparation of the ester derivatives of the corresponding acids. The transformation usually involves the anhydride ring opening with alcohols in the presence of an acidic catalyst. For example, Uno *et al.* developed a transformation of the dianhydride **6a** into the corresponding tetramethyl tetraester **34a**, employing trimethyl orthoacetate as the dehydrating agent and *p*-TsOH as an acidic catalyst (Scheme 13).²⁵



Scheme 13. Transformation of 6a into tetramethyl tetraester derivative 34a.

For the preparation of the ethyl tetraester derivative **34b** similar reaction conditions were applied. The only difference was that toluene was used to raise the temperature of the refluxing reaction mixture and molecular sieves (4 Å) were employed to remove the water from the reaction mixture (Scheme 14).

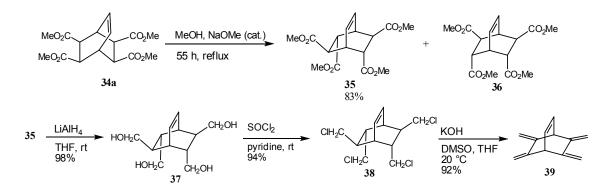


Scheme 14. Transformation of 6a into tetraethyl tetraester 34b derivative.

The above reaction conditions can also be applied to the synthesis of the tetrabutyl tetraester derivative.²⁶

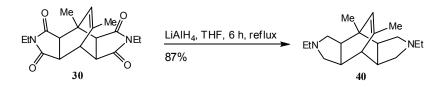
5. Other Transformations of Bicyclo[2.2.2]oct-7-ene-2,3,5,6-tetracarboxylic Acid Derivatives

There were some reports of further transformations of the above tetraesters.²⁷ Base-catalyzed isomerisation of **34a** yielded the all-*trans* **35** and the *trans-cis-trans* derivative **36** in the ratio 4:1 (**35** obtained in an 83% total yield).²⁵ Reduction of the main product **35** with LiAlH₄ proceeded smoothly to the corresponding tetraalcohol **37**, which was further transformed to the corresponding chloro derivative **38**. The latter gives, after an elimination reaction with KOH, a pentaene derivative **39** (Scheme 15).^{25,26}



Scheme 15. Isomerisation of bicyclo[2.2.2]oct-7-ene-tetracarboxylic acid tetramethyl ester and its further transformations.

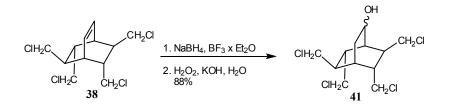
Another interesting reaction of the fused bicyclo[2.2.2] octene ring system is a reduction of the bis(succinimide) derivative **30** with LiAlH₄, which gives product **40**, containing fused pyrrolidine rings (Scheme 16).²³ The amine **40** can be further quaternized with ethyl bromide.



Scheme 16. Reduction of disuccinimide derivative of bicyclo[2.2.2]octene 30 with LiAlH₄.

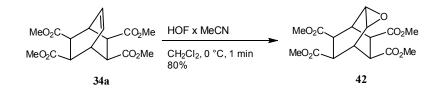
6. Transformations of the Bicyclo[2.2.2]octene C=C Double Bond

There have been relatively few reports of double-bond transformation in the bicyclo[2.2.2] octene systems. One very interesting example of double-bond functionalization is the hydroboration of **38**, yielding **41** (Scheme 17), as reported by Vogel *et al.*²⁸



Scheme 17. Hydroboration of 38 to the corresponding alchohol 41.

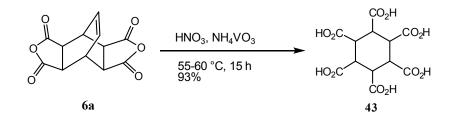
The alcohol derivative **41** was oxidized to a ketone, which was further subjected to various rearrangement conditions (Beckmann, Baeyer–Villiger), yielding the corresponding amide and ester.²⁹ Compound **38** was also subjected to an epoxidation reaction with *m*-CPBA in EtOAc and the racemic epoxide was obtained in a 90% yield.³⁰ The double bond in the compound **34a** was proven to be extremely unreactive towards epoxidation conditions as the only successful condition applied to this transformation was the HOF x MeCN complex (dimethyldioxirane and *m*-CPBA failed) yielding **42** (Scheme 18).³¹



Scheme 18. Successful epoxidation of 34a to the corresponding epoxide 42.

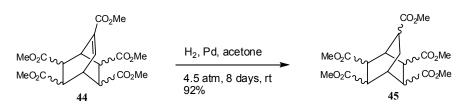
It is worth noting that the olefinic bond in dianhydride **6a** was unreactive, even to this extremely strong electrophilic reagent.

Two very useful oxidation transformations were applied for the preparation of the compounds used in a stereochemical study of substituted cyclohexanes. The first one was an oxidation of **6a** to cyclohexane-1,2,3,4,5,6-hexacarboxylic acid **43** (Scheme 19). The second was a successful ozonation of **34a** (and some of its isomers) followed by an oxidative work-up with hydrogen peroxide and diazomethane, as the esterification reagent, yielding different peresterified stereoisomers of **43**.³²



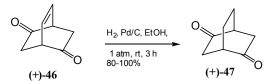
Scheme 19. Oxidation of 6a into cyclohexane-1,2,3,4,5,6-hexacarboxylic acid 43.

The classical double-bond hydrogenation of compound 44 (as a mixture of different stereoisomers) leading to 45 was reported by Vogel *et al.* (Scheme 20).^{27a}



Scheme 20. Reduction of 44 under classical hydrogenation conditions.

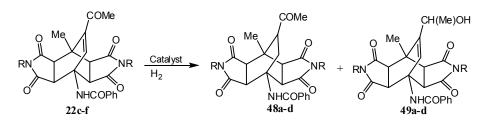
Frejd *et al.* applied biotransformation conditions to obtain enantiomerically pure **46**, which was afterwards reduced to **47** under standard hydrogenation conditions with the complete retention of stereoselectivity (Scheme 21).³³



Scheme 21. Hydrogenation of the ketone 46.

In our ongoing cooperations with other research groups our substrates were also successfully further transformed under hydrogenation conditions. It was possible to apply Rh ligands, immobilized on layered double-hydroxide (LDH) supports, for the hydrogenation of bis(succinimide) derivatives of bicyclo[2.2.2]octene.^{16a} The supported Rh catalysts were prepared *via* ion-exchange ligand immobilization on LDH1 (Zn₃AlCl) and LDH2 (Co₂FeCO₃). As the metal ligands, anionic analogues of triphenyphosphane (TPPTS = trisodium salt of 3,3',3''-phosphanetriyl benzenesulfonic acid and TPPTC = trilithium salt of 3,3',3''-phosphanetriyl benzenesulfonic acid and XPS spectroscopy. As starting materials the compounds **22c**-**f** were chosen, which differ only in their substituent at both succinimide

nitrogens. It was shown that these highly sterically constrained systems are very resistant toward hydrogenation. The activity of both catalytic systems and their selectivity (**48** *vs.* **49**) is also strongly dependent on the steric hindrances of the R groups (Scheme 22, Table 8).

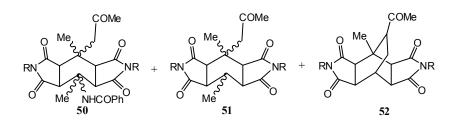


Scheme 22. Hydrogenation of 22 with LDH-immobilized Rh catalysts.

Table 8						
Entry	Cat.	22	H_2 (atm)	T (°C)	Conversion (%)	Selectivity 48:49
1	А	22c (R=H)	20	80	46	55
2	А	22c (R=H)	40	80	83	67
3	А	22d (R=Me)	40	80	55	63
4	А	22e (R=Et)	40	80	45	54
5	А	22e (R=Et)	40	50	22	58
6	А	22f (R=Ph)	40	80	26	53
7	В	22c (R=H)	40	80	46	44
8	В	22d (R=Me)	40	80	27	42
9	С	22c (R=H)	40	80	62	48
10	С	22d (R=Me)	40	80	44	47

^a Conditions: Substrate **22** (30 mg), catalyst (30 mg), EtOAc (8 mL), 24 h. ^b Catalysts: A, Rh/TPPTS/LDH1; B, Rh/*m*-TPPTC/LDH1; C, Rh/TPPTS/LDH2. ^c Determined by HPLC and NMR analysis.

Recently, we have also investigated the possibility of the C=C double-bond hydrogenolysis of the substrates 22. Two catalytic systems were tested for this purpose: (a) platinum (Pt) colloids modified by the chiral ligand synphos and subsequently embedded in silica to form a heterogeneous catalytic system³⁴ and (b) Fe₃O₄ colloids modified by the chiral ligand cinchonidine and also embedded in silica.³⁵ No simple C=C or C=O double-bond hydrogenation products (48 or 49) were obtained, but complex mixtures of interesting products were formed, with different compounds (50, 51 or 52, Scheme 23) being predominant in each case.



Scheme 23. Hydrogenolysis products of 22 with modified Pt or Fe₃O₄ colloids as catalyst.

It is evident that the ratio of different hydrogenolysis products depends to a large extent on the applied catalytic system. Though no enantioselectivity was observed in these reactions, we believe that the scope of these methodologies will receive further attention in the near future.

7. Conclusions

In this account we have summarized our results in the field of bicyclo[2.2.2]octene synthesis along with the selected work of some other research groups. The above discussion proves that the representatives of bicyclo[2.2.2] octene derivatives can be very efficiently synthesized from 2H-pyran-2-one derivatives using the double Diels-Alder reaction of maleic anhydride or substituted maleimides. Bicyclo[2.2.2]oct-7-ene-2exo,3exo,5exo,6exo-tetracarboxylic acid 2,3:5,6-dianhydrides as a starting material enable the synthesis of a wider variety of new bis(succinimide) derivatives through reactions with nitrogen nucleophiles (amines, hydrazines) in high yields. The use of water or neat reaction conditions with the assistance of microwave irradiation renders these syntheses environmentally benign and user friendly. Fused dianhydrides can be further transformed to the corresponding acids and their derivatives, which could serve as useful intermediates for the preparation of a variety of interesting products. Finally, reactions of the C=C double bonds of bicyclo[2.2.2] octenes have shown their potential for the synthesis of new products, valuable for organic synthesis, that are otherwise not easily obtained. It is also important to mention that the reported conversions bring about an additional insight into the chemistry of heterocyclic dehydro- α -amino acid derivatives.³⁶

Acknowledgements

We thank the Ministry of Higher Education, Science and Technology of the Republic of Slovenia and the Slovenian Research Agency for their financial support (P1-0230-0103).

References and Notes

- 1. Asaoka, M.; Ishibashi, K.; Yanagida, N.; Takei, H. Tetrahedron Lett. 1983, 24, 5127.
- 2. Magnus, P.; Gazzard, L.; Hobson, L.; Payne, A. H.; Rainey, T. J.; Westlund, N.; Lynch, V. *Tetrahedron* **2002**, *58*, 3423.
- 3. Deutsch, H. M.; Gelbaum, L. T.; McLaughlin, M.; Fleischmann, T. J.; Earnhart, L. L.; Haugwitz, R. D.; Zalkow, L. H. J. Med. Chem. 1986, 29, 2164.
- (a) Diels, O.; Alder, K. *Liebigs Ann. Chem.* 1931, 490, 257. (b) Afarinkia, K.; Vinader, V.; Nelson, T. D.; Posner, G. H. *Tetrahedron* 1992, 48, 9111. (c) Woodard, B. T.; Posner, G. H. In *Advances in Cycloaddition*; Harmata, M., Ed.; JAI Press Inc.: Greenwich, 1999; Vol. 5, pp 47–83. (d) Komatsu, K.; Nishinaga, T. *Synlett* 2005, 187.
- 5. The names of the compounds 6, as used in this review, are in accordance with the naming system of the Beilstein database (with type I described using the stereodescriptor *exo*). Nevertheless, the sterochemistry of such a type of products was specified by many authors in accordance with the *endo* rule, as described by Alder and Stein, as all*-endo* or *endo*, *endo* products: (a) Alder, K.; Stein, G. *Angew. Chem.* 1937, *50*, 510. (b) Miller, B. *Advanced Organic Chemistry: Reactions and Mechanisms*; Prentice-Hall, Inc.: Upper Saddle River, New Jersey, 1998; pp 51–82.
- (a) Effenberger, F.; Ziegler, T. Chem. Ber. 1987, 120, 1339. (b) Gapeeva, M. V.; Stepanjac, U.; Shusherina, N. P.; Knirel', Ju. A.; Levina, R. Ja. Zh. Org. Khim. 1971, 7, 2426; Chem. Abstr. 1972, 76, 59494. (c) Shusherina, N. P. Russ. Chem. Rev. 1974, 43, 851 (Shusherina, N. P. Usp. Khim. 1974, 43, 1771; Chem. Abstr. 1975, 82, 43205).
- 7. Allen, C. F. H.; Van Allan, J. J. Am. Chem. Soc. 1942, 64, 1260.
- 8. O'Donovan, A. R. M.; Shepherd, M. K. Tetrahedron Lett. 1994, 35, 4425.
- 9. Koreeda, M.; Ciufolini, M. A. J. Am. Chem. Soc. 1982, 104, 2308.
- 10. Gupta, A. K.; Ila, H.; Junjappa, H. Tetrahedron 1989, 45, 1509.
- 11. Kende, A. S.; Lan, J.; Arad, D. Tetrahedron Lett. 2002, 43, 5237.
- For the preparation of 3-acylamino substituted 2*H*-pyran-2-ones and fused pyran-2-ones, see: (a) Kočevar, M.; Polanc, S.; Tišler, M.; Verček, B. Synth. Commun. 1989, 19, 1713. (b) Kepe, V.; Kočevar, M.; Polanc, S.; Verček, B.; Tišler, M. Tetrahedron 1990, 46, 2081. (c) Kočevar, M.; Polanc, S.; Verček, B.; Tišler, M. Liebigs Ann. Chem. 1990, 501. (d) Kepe, V.; Kočevar, M.; Petrič, A.; Polanc, S.; Verček, B. Heterocycles 1992, 33, 843. (e) Kepe, V.; Kočevar, M., Polanc, S. Heterocycles 1995, 41, 1299. (f) Kepe, V.; Kočevar, M.; Polanc, S. J. Heterocycl. Chem. 1996, 33, 1707. (g) Kepe, V.; Polanc, S.; Kočevar, M. Heterocycles 1998, 48, 671. (h) Požgan, F.; Kranjc, K.; Kepe, V.; Polanc, S.; Kočevar, M. ARKIVOC 2007, (vii), 97.
- 13. Kranjc, K.; Leban, I.; Polanc, S.; Kočevar, M. Heterocycles 2002, 58, 183.
- 14. Shimo, T.; Matsushita, M; Omar, H. I.; Somekawa, K. Tetrahedron 2005, 61, 8059.
- 15. Kranjc, K.; Polanc, S.; Kočevar, M. Org. Lett. 2003, 5, 2833.

- (a) Kranjc, K.; Kočevar, M.; Iosif, F.; Coman, S. M.; Parvulescu, V. I.; Genin, E.; Genêt, J.-P.; Michelet, V. *Synlett* 2006, 1075. (b) Kranjc, K.; Kočevar, M. *Heterocycles* 2007, *73*, 481.
- 17. Kranjc, K.; Kočevar, M. Bull. Chem. Soc. Jpn. 2007, 80, 2001.
- 18. Kranjc, K.; Kočevar, M. Collect. Czech. Chem. Commun. 2006, 71, 667.
- (a) Ogliaruso, M. A.; Wolfe, J. F. In Synthesis of Carboxylic Acids, Esters and Their Derivatives; Wiley: New York, 1991, pp 198–217. (b) The chemistry of amides; Zabicky, J., Ed.; Interscience: London, 1970.
- 20. Verma, S. M.; Maurya, H. Indian J. Chem. 1985, 24B, 447.
- (a) Martelanc, M.; Kranjc, K.; Polanc, S.; Kočevar, M. *Green Chem.* 2005, *7*, 737. (b) Hren, J.; Kranjc, K.; Polanc, S.; Kočevar, M. *Heterocycles* 2007, *72*, 399.
- 22. Liu, Z.-M.; Liu, Y.; Zheng, S.-R.; Yu, Z.-Q.; Pan, M.; Su, C.-Y. Inorg. Chem. 2007, 46, 5814.
- 23. Cantín, A.; Corma, A.; Diaz-Cabanas, M. J.; Jordá, J. L.; Moliner, M. J. Am. Chem. Soc. 2006, 128, 4216.
- 24. Hren, J.; Kranjc, K.; Polanc, S.; Kočevar, M. Synthesis 2008, 452.
- 25. Uno, H.; Watanabe, H.; Yamashita, Y.; Ono, N. Org. Biomol. Chem. 2005, 3, 448.
- 26. Ten Hoeve, W.; Huisman, B.-H. *PCT Int. Appl.* WO 2004 083160, **2004**, 21pp.; *Chem. Abstr.* **2004**, *141*, 313919s.
- (a) Burnier, G.; Schwager, L.; Vogel, P. *Helv. Chim. Acta* 1986, 69, 1310. (b) Demarchi, B.; Vogel, P. *Helv. Chim. Acta* 1988, 71, 1249.
- 28. Gabioud, R.; Vogel, P. Helv. Chim. Acta 1983, 66, 1143.
- 29. Demarchi, B.; Vogel, P. Tetrahedron Lett. 1987, 28, 2239.
- 30. Gabioud, R.; Vogel, P. Tetrahedron 1980, 36, 149.
- 31. Golan, E.; Hagooly, A.; Rozen, S. Tetrahedron Lett. 2004, 45, 3397.
- 32. Farina, M.; Grassi, M.; Di Silvestro, G. J. Am. Chem. Soc. 1985, 107, 5100.
- 33. Friberg, A.; Johanson, T.; Franzén, J.; Gorwa-Grauslund, M. F.; Frejd, T. Org. Biomol. Chem. 2006, 4, 2304.
- Neaţu, F.; Kraynov, A.; Pârvulescu, V. I.; Kranjc, K.; Kočevar, M.; Ratovelomanana-Vidal;
 V.; Richards, R. *Nanotechnology* 2008, 19, art. no. 225702.
- 35. Neațu, F.; Kraynov, A.; D'Souza, L.; Pârvulescu, V. I.; Kranjc, K.; Kočevar, M.; Kuncser, V.; Richards, R. *Appl. Catal. A: General* **2008**, *346*, 28.
- For selected recent examples of different types of heterocyclic dehydroamino acid derivatives and their transformations, see also: (a) Kočevar, M.; Polanc, S.; Tišler, M.; Verček, B. *Heterocycles* 1990, 30, 227. (b) Mušič, I.; Golobič, A.; Verček, B. *Heterocycles* 1998, 48, 353. (c) Polak, M.; Verček, B. *Synth. Commun.* 2000, 30, 2863. (d) Trček, T.; Meden, A.; Verček, B. *Synlett* 2000, 1458. (e) Vraničar, L.; Meden, A.; Polanc, S.; Kočevar, M. J. Chem. Soc., Perkin Trans. 1 2002, 675. (f) Ferreira, P. M. T.; Maia, H. L. S.; Monteiro, L. S. *Eur. J. Org. Chem.* 2003, 2635. (g) Trcek, T.; Vercek, B. *ARKIVOC* 2003, (xiv), 246. (h) Trček T.: Verček, B. *ARKIVOC* 2005, (xiv), 96. (i) Trček, T.; Verček, B. *Acta*

Chim. Slov. **2005**, *52*, 171. (j) Trček, T.; Verček, B. *Synthesis* **2006**, 3437. (k) Požgan, F.; Krejan, M.; Polanc, S.; Kočevar, M. *Heterocycles* **2006**, *69*, 123. (l) Požgan, F.; Polanc, S.; Kočevar, M. *Tetrahedron* **2006**, *62*, 9718. (m) Požgan, F.; Kafka, S.; Polanc, S.; Kočevar, M. *Heterocycles* **2006**, *70*, 235. (n) Kranjc, K.; Kočevar, M. *Tetrahedron* **2008**, *64*, 45. (o) Čuček, K.; Verček, B. *Synthesis* **2008**, 1741. (p) Požgan, F.; Kočevar, M. *Heterocycles* **2009**, *77*, Prepress REV-08-SR(F)5, 25 September, 2008, <u>http://data.heterocycles.jp/</u>; and references cited therein.

Authors' biographies



Jure Hren was born in Celje, Slovenia, in 1981 and studied chemistry at the Faculty of Chemistry and Chemical Technology, University of Ljubljana, from 2000 to 2005. He obtained his Diploma in 2005 under the supervision of Professor Boris Šket. He has been working with his postgraduate studies under the supervision of Professor Marijan Kočevar at the Faculty of Chemistry and Chemical Technology, University of Ljubljana, since October 2006. He is currently finishing his Ph. D. thesis on the synthesis of unsaturated amino acid derivatives and synthesis and transformations of bicyclo[2.2.2]octene derivatives. His research interests include synthetic organic chemistry, Diels–Alder reactions and transition metal catalysis.



Slovenko Polanc obtained Ph.D. degree in 1975 from the University of Ljubljana (supervisor: Professor Branko Stanovnik). He joined a group of Professor Peter A. Jacobi at the Wesleyan University, Middletown, Connecticut, USA, as a Research Associate in 1980, working one year on the total synthesis of saxitoxin. He had been a Visiting Scientist with Professor Heinz G. Viehe at the University of Louvain, Louvain-la-Neuve, Belgium, for six months during 1986–1987. His research interests include the synthesis of biologically active nitrogen-

containing organic compounds, a development of new reagents and their application in organic chemistry, and new synthetic methods in heterocyclic chemistry. He is Professor of Organic Chemistry at the Faculty of Chemistry and Chemical Technology, University of Ljubljana, Slovenia.



Marijan Kočevar was born in Slovenia in 1949. He graduated in chemistry from the University of Ljubljana in 1974, and finished his M.Sc. (1978) and Ph.D. (1982) degrees under the supervision of Professor Miha Tišler. He became an Assistant Professor in 1983, Associate Professor in 1988, and Professor in 1997 at the University of Ljubljana, where he is currently Professor of Organic Chemistry at the Faculty of Chemistry and Chemical Technology. His research interests include heterocyclic chemistry, amino acids, especially unsaturated amino acids, oxidations and reductions, cycloaddition reactions, structural investigations in solution, catalysis, green chemistry, and high-pressure chemistry. In 1999 he was awarded the Hanus Medal by the Czech Chemical Society in recognition of his contribution to the field of chemistry.