Nature of transmission of polar substituent effects in γ-disposed bicyclo[2.2.1]heptane (norbornane) and adamantane ring systems as monitored by ¹⁹F NMR: A DFT- GIAO and – NBO Analysis

William Adcock*, Andrew Schamschurin, and Julian F. Taylor

School of Chemistry, Physics, and Earth Sciences, Flinders University, GPO Box 2100, Adelaide SA 5001, Australia E-mail: William.Adcock@flinders.edu.au

Dedicated to Ted Sorensen on the occasion of his 75th birthday

Abstract

An extensive series of mixtures of exo- and endo-6-substituted(X)-exo-2-fluorobicyclo[2.2.1] heptanes (4 and 5, respectively) were synthesized and characterized by ¹³C NMR and their ¹⁹F chemical shifts measured. Additionally, the latter parameters for a more limited series of 4^{eq}- and 4^{ax}-substituted (X) 2^{eq}-fluoroadamantanes (9 and 10, respectively) were also obtained. The corollary from correlations of the ¹⁹F substituent chemical shifts(SCS) of 4 and 5 versus the corresponding results for the known 4-substituted(X)bicyclo[2.2.1]hept-1-yl fluorides(3) is that electronegativity effects (σ_{χ} effect) underly the SCS of 4 and 5. Differences between the SCS of 4 and 5 as well as 9 and 10 indicate that there is a stereoelectronic component to the polar effect significantly determining the ¹⁹F SCS of **4** and **9**. ¹⁹F NMR shieldings of **3**, **4**, **5**, 3-substituted(X) adamant-1-yl fluorides (8), 9 and 10 for a common set of substituents (X = H, NO₂, CN, NC, CF₃, COOH, F, Cl, HO, NH₂, CH₃, Si(CH₃)₃ and Li) were calculated using the DFT-GIAO theoretical model. The level of theory, B3LYP/6-31+G*, was chosen based on trial calculations which gave good agreement with experimental values where known. By means of NBO analysis various molecular parameters were obtained from the optimized geometries. Linear regression analysis was employed to explore the relationship between the calculated ¹⁹F SCS and polar field and group electronegativity substituent constants(σ_F and σ_{γ} , respectively) and also the NBO derived molecular parameters(fluorine natural charges(Qn), electron occupancies on fluorine of lone pairs(n_F), and occupation number of the C-F antibonding orbital(σ_{CF}^*)). The key determining parameters appear to be n_F and $\sigma_{CF}^*(occup)$.

Keywords: Norbornane, adamantane, polar substituent effects, 19 F chemical shifts, electronegativity effects, σ -electron delocalization, DFT-GIAO, DFT-NBO

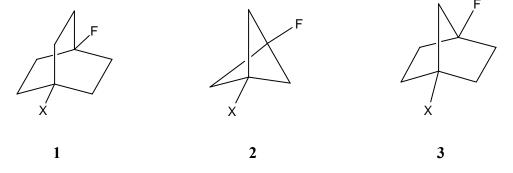
Introduction

Over the years we have reported systematic studies of polar substituent effects in several remotely substituted polycyclic alkanes utilizing ¹⁹F chemical shifts as sensitive electronic probes.¹ The perturbation of these shifts resides in the dominant paramagnetic term(σ_p) to the shielding constant² and is generally expressed in a simplified form as shown in the equation for an atom A [where r = mean orbital radius term(related to effective nuclear charge), ΔE = mean excitation energy and Q_{AB} = bond-order electron density term].

$$\sigma_{A}{}^{p} \alpha < r^{-3} >_{np} \Delta E^{-1} \Sigma Q_{AB}$$
⁽¹⁾

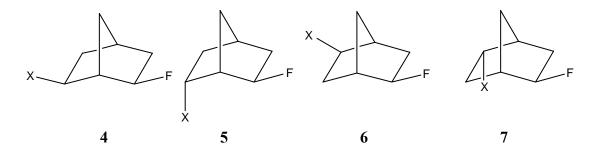
For a series of structurally similar compounds, it is generally assumed that ΔE remains constant and, therefore the charge dependence of the ¹⁹F chemical shifts resides either in the $<r^{-3}>_{np}$ or Σ Q_{AB} terms, or both. Consequently, approximations are unavoidable in order to analyse ¹⁹F SCS in terms that have proved useful in the case of chemical reactivity. Nevertheless, for remotely substituted aryl and vinyl fluorides, ¹⁹F SCS have been successfully correlated against field-inductive (σ_F) and resonance parameters (σ_R).³ Moreover, *ab initio* calculations of charge distributions in *meta-* and *para-* substituted fluorobenzenes suggest that the shifts reflect primarily changes in π -electron density.⁴ Thus, the latter parameter apparently dominates the decisive paramagnetic contribution to the shifts.

The relationship between the ¹⁹F SCS of stereochemically well-defined polycyclic alkyl fluorides¹ and polar substituent parameters have been explored and, in stark contrast to the results from chemical reactivity probes ($log_{10}K_X/K_0$ or $log_{10}k_X/k_0$; energy monitors), which generally can be satisfactorily described in terms of an electrostatic field model (σ_F effect),⁵ the SCS parameters (charge density monitors) appear to respond sensitively to electronegativity influences (σ_{χ} effect). Consequently, these studies provide a different perspective to reactivity investigations on the nature of transmission of polar substituent effects in saturated systems. Recently,⁶ we presented computational studies (DFT-GIAO calculations) coupled with natural bond orbital (NBO) analyses of 4-substituted (X)bicyclo[2.2.2]oct-1-yl fluorides(1) and 3-substituted(X)bicyclo[1.1.1]pent-1-yl fluorides(2) which confirmed deductions drawn from model system studies,^{1k} namely, that the ¹⁹F chemical shifts of alkyl fluorides respond sensitively to the extent of electron delocalization into the antibonding MO of the C-F bond (σ_{CF}^*).

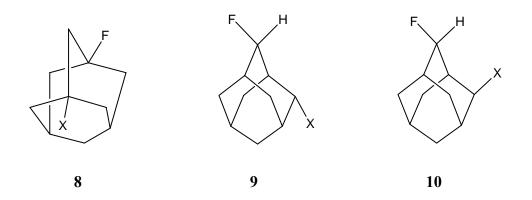


Consequently, shift trends are largely controlled by hyperconjugative (σ_{CF}^* - $\sigma_{C-C(X)}$) or extended hyperconjugative (σ_{CF}^* - σ_{C-C} - σ_{C-X} (or σ_{C-X} *)) orbital interactions which, in turn, are governed by the σ -inductive effect of the substituent (σ_{χ} effect). Furthermore, a decrease in the electron population of σ_{CF}^* by σ -electron-withdrawing substituents lead to *negative*¹⁹F SCS (*upfield* shifts). The converse holds for σ -electron-donor groups. Most importantly, the aforementioned computational study also suggested that the occupation number of the p-type fluorine lone pair (n_F) may also be pertinent. This is significant since in remotely substituted aryl fluorides where the ¹⁹F SCS are known to be governed by the perturbation of the π -electrons on fluorine,⁴ the shift trends are diametrically *opposite* to those encountered for the influence of substituents on the occupation number of σ_{CF}^* , namely, net electron-withdrawal leads to *positive* SCS and *vice-versa* for net electron-donation. Thus, the conundrum of the ¹⁹F SCS trends previously noted for 4-substituted(X)-bicyclo[2.2.1]hept-1-yl fluorides (3),^{1d} namely, *opposite* signs to those for the corresponding derivatives of 1, may be a special case where perturbation of the π -electrons of fluorine of an alkyl fluoride is the dominant influence.

The major impetus of this study was to attempt to shed further light on the origin and nature of the 1,3 or γ -interactions in the norbornyl system underlying the ¹⁹F SCS of **3**. Consequently, we extended our studies in this system to two other γ -disposed orientations, namely, *exo-* and *endo-*6-substituted(X)-*exo-*2-fluorobicyclo[2.2.1]heptanes (**4** and **5**, respectively) covering an extensive range of substituent electronic effects.



These two systems are of particular interest since although the number of intervening bonds between F and X are the same, their arrangements are quite different; W(4)- *versus* a sickle(5)arrangement. Hence, any stereoelectronic component to the polar effect underlying the ¹⁹F SCS in γ -dispositions should be exposed. As we shall see later, incidental to the synthesis and measurements of the ¹⁹F SCS of 4 and 5 we also obtained the corresponding shift data for *exo*and *endo*-5-substituted(X)-*exo*-2-fluorobicyclo[2.2.1]heptanes (6 and 7, respectively). We were hopeful that application of DFT-GIAO calculations coupled with NBO analyses to the γ disposed BCH systems (3, 4, and 5) as well as 3-substituted(X)adamant-1-yl fluorides(8)^{1e} and two other similarly disposed adamantane ring systems, 4^{eq}- and 4^{ax}-substituted (X) 2^{eq}fluoroadamantanes (9 and 10, respectively), might provide some insight into the aforementioned problem.



As stated previously⁶, the basic philosophy behind this approach is that if there is good agreement between the theoretical and experimental relative shielding effects, then confidence might be placed in an NBO analysis to provide molecular parameters which reveal the electronic interactions perturbing the local environment of the fluorine nucleus. With this in mind, in order to validate the calculated ¹⁹F SCS of **9** and **10** we also report the ¹⁹F SCS of a limited number of these larger systems (X=F, Cl, Br, I, OH, CH₃, and Sn(CH₃)₃). All these compounds were available from previous studies⁷ except for the methyl derivatives. A mixture of these (**9**/**10**, X=CH₃) was obtained specifically for this investigation.

Experimental Section

Synthesis of Compounds. Our synthetic strategy was similar to that previously employed for the preparation of most of the compounds of systems 1-3, $8^{1d,e,f,8}$ as well (E)/(Z)-5-substituted(X)adamant-2-yl fluorides^{1g,h} and (E)/(Z)-4-substituted(X) adamant-1-yl fluorides.^{1h} Consequently, we set out to prepare the fluoro-carboxylic acids of 4 and 5(X=COOH) for appropriate functionalisation. However, after considerable initial exploratory work it quickly became apparent that the preparation of sufficient amounts of the isomeric acids in a pure form would be a protracted and difficult exercise. Hence, we decided to solve the problem using various mixtures of the isomeric fluoro – acids which, by established methodology, provided most of the desired compounds as isomeric mixtures covering a wide range of substituent effects(X = H, NO₂, CN, COOH, COOCH₃, CONH₂, Cl, Br, I, NH₂, OH, OCH₃, OCOCH₃, CH₂, CH₂OH, and Sn(CH₃)₃). The remaining mixtures(X = F, OH, OCH₃, and OCOCH₃) were obtained as indicated in the supporting information.

All the fluoride mixtures were unambiguously characterized by ¹³C and ¹⁹F NMR in conjunction with GC-MS and VPC analyses. The ¹³C NMR spectral assignments followed unequivocally from the characteristic ¹³C - ¹⁹F coupling constants in the norbornane skeletal framework⁹ as well as chemical shift additivity and APT technology. Relevant details of the syntheses together with the ¹³C NMR data are available in the supporting information.

Most of the limited number of derivatives of 9 and 10 were available from other studies (X = F, Cl, Br, I, OH and $Sn(CH_3)_3$)⁷. The methyl derivatives of these adamantane systems(X =

CH₃)were obtained as a mixture(ca. 9:10 = 58:42) by catalytic hydrogenation of 4^{eq}- fluoro-2methyleneadamantane^{7b}(30mg, 0.2mmol and 10% Pd/C(200mg) in absolute ethanol(10ml) was agitated with hydrogen(30 psi) for 8 hrs)which was characterized readily by ¹³C NMR as described previously for the other aforementioned derivatives of 9 and 10⁷: ¹³C NMR(CDCl₃, relative to Me₄Si, J_{C}^{13} , ¹⁹F(Hz) in parenthesis), 9(X=CH₃), 96.38(178.84), 37.99(16.79), 36.46(8.24), 36.23(9.46), 32.12(17.70), 31.92, 31.77, 30.66, 26.97, 24.99, 17.21(2.44); 10(X=CH3), 92.59(175.48), 40.19(9.46), 38.48, 37.99(16.79), 32.89(18.00), 31.92, 31.77, 30.12(8.54), 26.59, 18.16. 9(X=CH₃, calcd.): 97.22, 38.05, 37.36, 36.96, 32.45, 32.19, 32.10, 30.65, 27.14, 24.89; 10(X=CH₃, calcd.): 89.02, 38.85, 38.05, 36.96, 33.09, 32.75, 32.19, 32.10, 29.16, 26.84.

Computational Methods. Full geometry optimizations of **3-10** were carried out at the B3LYP/6-31+G* level of theory utilizing the GAUSSIAN 98 program package. ¹⁰ The nuclear magnetic shielding constant calculations using GIAO and the NBO analyses were performed at the same level of theory. Initially, because of our previous success with calculations at a higher level (B3LYP/6-311+G (2d,p), we anticipated utilizing this level of theory in this investigation. However, trial calculations on **3**, **4**, and **5** (X=H, NO₂, and CN) at this level as well as at the lower level of theory(B3LYP/6-31+G*) revealed that the latter provided calculated ¹⁹F SCS(see Table 1) which are in as good as, or better, accord with the observed values(cyclohexane as solvent: **3**^{1d}, 8.63(NO₂) and 3.10(CN); **4**, -8.27(NO₂) and -2.95(CN); **5**, -11.28(NO₂) and -8.68(CN) than the latter.

Table 1. Trial GIAO calculations of 19 F substituent chemical shifts (SCS, ppm)^a of some norbornyl fluorides(3-5)

| | B3LYP/6-31+G* | | | B3LYP/6-311+G(2d, p) | | |
|--------|-------------------|---------------------|---------------------|----------------------|--------------|--------------|
| Х | 3 | 4 | 5 | 3 | 4 | 5 |
| Н | 0.00 ^b | 0.00 ^{c,d} | 0.00 ^{c,d} | 0.00 ^e | $0.00^{f,g}$ | $0.00^{f,g}$ |
| NO_2 | 8.46 | -8.36 | -12.64 | 8.91 | -9.18 | -12.70 |
| CN | 3.66 | -2.13 | -8.54 | 4.45 | -1.37 | -8.74 |

^aDefined as the difference (in ppm) between the ¹⁹F chemical shift of the substituted compound and that of the parent compound(X=H). A negative sign denotes shielding (upfield shift). ^bTheoretical chemical shift: -201.58 ppm relative to CFCl₃. ^cTheoretical chemical shift : -177.54 ppm relative to CFCl₃. ^dIsotropic shielding constant of CFCl₃: 173.46 ppm at the GIAO-B3LYP/6-31+G* level. ^eTheoretical chemical shift: -211.38 ppm relative to CFCl₃. ^fTheoretical chemical shift : -189.08ppm relative to CFCl₃.^gIsotropic shielding constant of CFCl₃: 156.69 ppm at the GIAO-B3LYP/6-311+G (2d,p) level. Consequently, we adopted the more economical level $(B3LYP/6-31+G^*)$ for all calculations reported in this study. The NBO approach is described in detail by Weinhold and co-workers¹¹ and no detailed account is necessary here. A brief account was given in our earlier studies.⁶

Results and Discussion

Empirical Analysis. The ¹⁹F SCS (ppm) of the norbornyl fluorides 4 and 5 are listed in Table 2 together with the corresponding data for the previously published bridgehead fluorides $(3)^{1d}$. The latter are listed in order to facilitate comparisons between these γ - disposed systems.

| 1 4010 21 | | | , ei nereeniji n | | |
|-----------------------------------|-----------------------|-----------------------|-----------------------|-----------------------|-----------------------|
| Χ | 3 ^d | 4 ^e | 5 ^e | 6 ^e | 7 ^e |
| NO ₂ | 8.63(7.91) | -8.27(-9.36) | -11.28(-11.53) | -3.49(-4.02) | -0.32(-0.63) |
| CN | 3.10(2.41) | -2.95(-3.42) | -8.68(-8.62) | -1.45(-1.83) | -0.25(-0.60) |
| СООН | 5.58(4.94) | -2.57(-3.00) | -7.01(-6.91) | -1.82(-2.10) | 0.15(0.16) |
| COOCH ₃ | 5.43(4.88) | -2.62(-3.03) | -7.21(-6.94) | -1.74(-2.13) | 0.11(0.05) |
| CONH ₂ | - ^f (5.50) | -2.58(-2.88) | -8.32(-7.63) | -1.84(-1.99) | - ^f (0.19) |
| F | 10.59(10.08) | -14.54(-14.79) | -16.05(-15.92) | -4.25(-4.91) | 1.46(1.20) |
| Cl | 7.48(6.84) | -7.18(-7.69) | -13.44(-13.40) | -4.35(-4.37) | 0.74(0.44) |
| Br | 5.73(5.08) | -5.10(-5.59) | -11.70(-11.65) | -4.03(-4.83) | 0.23(0.07) |
| Ι | 2.78(2.10) | -1.60(-2.12) | -8.72(-8.58) | -3.73(-4.03) | -0.61(-0.82) |
| NH_2 | 11.25(10.56) | -7.54(-7.34) | -15.37(-14.14) | -3.25(-3.42) | 1.81(2.09) |
| OH | 11.42(10.79) | -11.40(-11.40) | -16.18(-15.45) | -3.72(-4.11) | 1.69(1.80) |
| OCH ₃ | _ ^g | -11.16(-11.07) | -15.17(-14.6 8) | -3.31(-3.56) | 1.37(1.35) |
| OCOCH ₃ | 7.78(7.12) | -11.31(-11.60) | -13.73(-13.61) | -3.59(-3.92) | 1.19(0.97) |
| CH ₃ | 6.86(6.55) | -1.82(-1.67) | -10.28(-9.76) | -2.53(-2.37) | 2.02(2.11) |
| CH ₂ OH | 6.50(6.07) | -1.58(-1.83) | -8.25(-8.18) | -1.88(-1.91) | 1.75(1.61) |
| Sn(CH ₃) ₃ | -2.65(-2.67) | 6.45(6.72) | 2.41(2.82) | -1.12(-0.90) | -0.21(-0.01) |

 Table 2. ¹⁹F substituent chemical shifts (SCS)^{a-c} of norbornyl fluorides(3-7)

^aSee footnote a to Table 1. ^bCyclohexane as solvent. Results in parenthesis are forCDCl₃.^cAccurate to \pm 0.05 ppm. ^dTaken from Ref. 1d. ^eX=H [relative to internal 1,1,2,2-tetrachloro-3,3,4,4-tetrafluoro- cyclobutane(TCTFCB)]: -46.50ppm(cyclo-C₆H₁₂), -46.81ppm (CDCl₃). TCTFCB relative to internal CFCl₃: -114.25ppm(cyclo-C₆H₁₂), -113.78ppm(CDCl₃). ^fNot measured. ^gCompound not available.

For the sake of completion the results for the δ -disposed systems (6 and 7) are also listed, however, we do not wish to focus much attention on the latter data except to point out that they span a very narrow range. This was to be expected given that the alignment of the intervening bonds are well removed from the preferred stereoelectronic requirement (antiperiplanarity of the participating orbitals)¹² for through-three-bond transmission of the polar effect (extended hyperconjugation; $\sigma_{C-X} - \sigma_{C-F} + \gamma^{1k}$. Note that this is particularly the case for 7.

Scrutiny of the data for the γ -disposed systems reveals that the SCS of systems 4 and 5 are diametrically *opposite* in sign to those of 3. However, despite this contrast correlations of the SCS of 4 and 5 *versus* the corresponding results for 3 expose a rough linear trend (r = 0.87 and 0.92, respectively) between the data. Thus, based on the previous detailed regression analyses of the ¹⁹F SCS of 3^{1d}, an obvious corollary is that a σ_{χ} effect(s) is the dominant factor underlying the SCS of 4 and 5 as well. Most importantly, although the latter two systems have the same number of intervening bonds between the substituent and probe, there are significant differences in magnitude for most of the shifts. Note, that a similar pattern is revealed on comparison of the SCS for the similarly orientated adamantane systems (9 and 10; see Table 3).

Table 3. ¹⁹F Substituent Chemical Shifts (SCS, ppm)^{a,b} of 3-Substituted(X) Adamant-1-yl Fluorides($\mathbf{8}$)^c and (*anti* and *syn*)-4-Substituted(X) Adamant-2-yl Fluorides(9 and 10, respectively)

| Х | 8 ^c | 9 ^d | 10 ^d |
|-----------------------------------|-----------------------|-----------------------|------------------------|
| F | -4.49(-5.46) | -8.00 (-8.25) | -11.82(-11.75) |
| Cl | -2.79(-3.72) | -2.25(-2.85) | -11.94(-12.11) |
| Br | -1.11(-2.05) | 0.03(-0.56) | -10.94(-11.12 |
| Ι | 1.21(0.23) | 3.86(3.20) | -8.74(-8.89) |
| OH | -4.04(-4.82) | -6.45(-6.56) | -12.13(-11.78) |
| CH_3 | -2.77(-2.69) | -0.83(-0.80) | -7.99(-7.70) |
| Sn(CH ₃) ₃ | 2.36(2.51) | 6.17(6.10) | 1.48 (1.46) |

^aSee footnote a-c to Table 2. Solvent, cyclo-C₆H₁₂. Results in parenthesis are for CDCl₃. ^bX=H [relative to internal 1,1,2,2-tetrachloro-3,3,4,4-tetrafluorocyclobutane(TCTFCB)]: -60.59ppm (cyclo-C₆H₁₂), -60.74ppm (CDCl₃). TCTFCB relative to internal CFCl₃: -114.25ppm(cyclo-C₆H₁₂), -113.78ppm(CDCl₃). ^cTaken from ref. 1e. ^{d 119}Sn NMR(CDCl₃,relative to internal SnMe₄): δ -7.56ppm(**9**, J_{Sn-F} = 51.17Hz) -8.52ppm(**10**, J_{Sn-F} = 4.78Hz).

Given the W-*versus* sickle-arrangement of the bonds between F and X in 4/9 and 5/10, respectively, the results suggests that there is a stereoelectronic component to the polar effect underlying the ¹⁹F SCS of the former systems (orbital interactions optimally aligned) but not the latter. Because of the similar orientation between the fluorine probe and the substituent in **3** and **4**, the possible importance of extended hyperconjugation¹³ (coupling of the n-orbital of F and X with the σ^* -orbital of the C-X and C-F bond via the C₃-C₄ σ -bond; n_F - σ_{C-C} + σ_{C-X} * and n_X - σ_{C-C} - σ_{C-F} *, respectively) is implicated in the former system as well.

A result strongly signifying the operation of extended hyperconjugation ($n_F - \sigma_{C-C} - \sigma_{C-X}^*$) in **9** is the sign of the SCS for I. Note that it is *positive* (Table 3) implying that a typical electronegative substituent is a σ -electron-donor! This phenomenon was previously noted in another γ -disposed adamantane system (**8**; see Table 3) several years ago^{1e}. Confirmation of the origin of this apparent "anomaly" emerges from the relative $\Delta^1 J_{C-F}$ trends set out in Table 4 for the halogen series in **3**, **4**, **5**, **9** and **10**. Given that ¹J_{C-F} couplings are sensitive to changes in the

 π -bond order of the C-F bond¹⁴, the considerably larger $\Delta^1 J_{C-F}$ values for the halogens in 3/4, 8 and 9 compared to those in 5 and 10, respectively, strongly signifies the operation of extended hyperconjugation (n_F - σ_{C-C} - σ_{C-X} *) increasing the C-F π -bond order in the neutral ground state.

| Х | 3 ^b | 4 ^c | 5 ° | 8 ^d | 9 ^e | 10 ^e |
|----|-----------------------|-----------------------|-------|-----------------------|-----------------------|------------------------|
| F | 6.10 | 1.50 | -3.50 | 4.40 | 3.20 | -2.20 |
| Cl | 6.60 | 3.50 | -2.40 | 4.40 | 5.30 | -1.80 |
| Br | 7.00 | 4.90 | -1.70 | 5.40 | 6.10 | -1.50 |
| Ι | 7.40 | 5.50 | 2.20 | 6.35 | 7.30 | -0.40 |

Table 4. $\Delta^1 J_{C-F} (Hz)^a$ Values of 3, 4, 5, 8, 9 and 10

^aSolvent, CDCl₃. ^bRef. 1d. ¹J_{C-F} = 207.6Hz(**3**, X=H). ^cThis study ¹J_{C-F} = 181.5Hz(**4**/**5**, X=H). ^dRef. 1e. ¹J_{C-F} = 183.6Hz (**8**, X=H). ^eRef.1h. ¹J_{C-F} = 178.2Hz (**9**/10, X=H).

Interestingly, Duddeck et al¹⁵ has shown that the $\Delta^{1}J_{C-F}$ values of 9 (X=F, Cl, Br, OH and CH3) but not the corresponding derivatives of 10 reflect intramolecular interactions $n_{\sigma}\sigma^*$ of substituents in a W- arrangement. This effect on the ¹⁹F chemical shifts will be in the *opposite* direction to that of hyperconjugation involving σ_{CF}^* and the C3-C4(X) bonding orbital (σ_{CF}^* - σ_{C-} C(X)). Hence, unlike the SCS for 5 and 10, which are essentially controlled by the latter interaction, the SCS for 4, 8 and 9 are composite quantities determined by two different effects which are diametrically opposed; modulation of the donor ability of the C-C(X) bond by the σ inductive influence(σ_{χ} effect) of X(F>Cl>Br>I) and perturbation of the F π -electron population by extended hyperconjugation governed by the energy levels of σ_{C-X}^* (I>Br>Cl>F)¹⁶. A third factor to consider underlying the ¹⁹F SCS of π -electron donor substituents in 4, 8, and 9 is a n_X- $\sigma_{C-C}-\sigma_{C-F}^*$ interaction which acts to promote *downfield* shifts (X=NH2>HO>F>Cl>Br>I).¹⁷ The *positive* SCS for I in 8 and 9 is therefore a case where the $n_F - \sigma_{C-C} - \sigma_{C-X}$ * interaction dominates. If this argument is extended to **3** then all the 19 F SCS of this system reflect the dominance of the n_F- $\sigma_{C-C} - \sigma_{C-X}$ * and $n_X - \sigma_{C-C} - \sigma_{C-F}$ * interactions over the competing hyperconjugation (σ_{CF} *- $\sigma_{C-C(X)}$) and extended hyperconjugation (σ_{C-X} - σ_{C-C} - σ_{CF} *). The latter being less than optimal as a result of the intervening bond alignments.

Theoretical analysis. The DFT-GIAO calculated isotropic ¹⁹F SCS for **3** - **10** are given in Table 5. A common basic set of twelve substituents, which were previously employed for the study of **1** and **2**, were adopted so as to cover a wide range of electronic effects. An examination of the calculated shifts (Table 5) for the norbornyl fluorides (**3** – **7**) reveals that there is good agreement between these and the available observed ¹⁹F SCS (Table 2). This is exemplified by the very good to excellent linear correlations between them: r = 0.960, 0.994, 0.994, 0.998, and 0.947 for **3** – **7**, respectively. Although there are significantly greater deviations between the calculated and observed ¹⁹F SCS for the larger adamantane systems (**8** – **10**, Table 3), the parallel trends are unmistakeable. For **8**, the only one of these larger systems for which there are a sufficient number of observed SCS available (n = 8) to effect a sensible regression, a strong linear trend is

formally defined(r = 0.904). Thus, the level of theory employed in this study appears to define adequately the relative shielding trends (SCS). The calculated ¹⁹F SCS of **3**, **4**, **5**, **8**, **9**, and **10** (Table 5) were correlated against polar substituent parameters (σ_F and σ_χ) by means of regression analysis. A summary of the statistical analysis is set out in Table 6. It can be seen that except for the adamantane system **8** the electronegativity constant (σ_{χ}) is adequate in describing the ¹⁹F SCS of the norbornyl fluorides (**3** – **5**) as well as **9** and **10**. The dual dependency (σ_F and σ_χ) of the observed shifts for **8** was previously reported and independently verified by a non-correlative procedure^{1e}. The significant polar field contribution ($\rho_F \sigma_F$) has been ascribed to the marked longitudinal polarizability of the C-F bond in adamant-1-yl fluorides^{1e,h}. It should be emphasized that the incomplete disproportionality ($\mathbf{r} = 0.831$) between (σ_F and σ_χ) for the substituent set may be responsible for the lack of statistical definition of σ_F in the other systems. Nevertheless, it is clear that the correlations for **3-5** and **9-10** indicate that electrostatic effects play only a minor role at best.

Table 5. Calculated $(B3LYP/6-31+G^*)^{19}F$ substituent chemical shifts (SCS, ppm)^a for systems 3-7, 9 and 10

| Х | 3 ^b | 4 ^c | 5 ^c | 6 ^c | 7 ^c | 8 ^d | 9 ^e | 10 ^e |
|-----------------------------------|----------------|----------------|----------------|----------------|----------------|-----------------------|----------------|-----------------|
| Н | 0.00 | 0.00 | 0.00 | 0.00 | 0.00 | 0.00 | 0.00 | 0.00 |
| NO_2 | 8.46 | -8.36 | -12.64 | -3.43 | -0.85 | -4.46 | -4.11 | -6.91 |
| CN | 3.66 | -2.13 | -8.54 | -1.39 | -0.15 | -3.13 | 0.16 | -4.89 |
| NC | 6.59 | -7.40 | -13.62 | -2.90 | -0.07 | -4.42 | -3.10 | -10.25 |
| CF ₃ | 5.20 | -2.25 | -7.04 | -2.46 | 0.22 | -3.27 | -0.89 | -6.23 |
| COOH | 6.17 | -3.00 | -7.55 | -1.95 | -0.30 | -2.81 | -0.84 | -6.12 |
| F | 11.00 | -13.72 | -16.06 | -4.34 | 1.14 | -3.48 | -6.63 | -11.13 |
| Cl | 7.52 | -6.70 | -12.91 | -4.48 | 0.32 | -0.89 | -0.76 | -11.01 |
| НО | 12.12 | -10.89 | -16.01 | -3.95 | 1.36 | -2.81 | -4.00 | -11.16 |
| NH_2 | 8.66 | -6.08 | -15.04 | -3.44 | 2.54 | -3.78 | -2.72 | -9.66 |
| CH ₃ | 6.37 | -1.55 | -9.96 | -2.70 | 2.05 | -2.66 | -0.48 | -7.37 |
| Si(CH ₃) ₃ | -0.10 | 5.20 | -0.82 | -1.78 | 0.46 | 1.34 | 4.09 | -0.15 |
| Li | -11.21 | 18.34 | 15.11 | 0.98 | -0.81 | 11.69 | 17.38 | 12.40 |

^aSee footnote a to Table 1. ^bTheoretical chemical shift: -201.58 ppm relative to CFCl₃. ^cTheoretical chemical shift: -177.54 ppm relative to CFCl₃. Isotropic shielding constant of CFCl₃: 173.46 ppm at the GIAO-B3LYP/6-31+G* level. ^dTheoretical chemical shift : -153.07 ppm relative to CFCl₃. ^eTheoretical chemical shift : -192.43 ppm relative to CFCl₃.

The relative magnitude of the electronegativity susceptibility parameters (ρ_{χ}) indicate that the σ_{χ} effect is clearly more pronounced in the norbornyl (4 and 5) than the corresponding adamantane systems (9 and 10).

Evidently, the greater electron donor capacity of the strained C_1 - C_6 bond in norborn-2-yl fluoride is more responsive to σ -inductive effects than the unstrained C_3 - C_4 bond in adamant-2-

yl fluoride. Significantly, the ρ_{χ} values for **4** and **9** are less than those for **5** and **10**, respectively. This quantitates our empirical deductions above that there appears to be an *opposing* influence $(n_{F}-\sigma_{C-C}-\sigma_{C-X}^{*})$ to hyperconjugation involving $\sigma_{CF}^{*}(\sigma_{CF}^{*}-\sigma_{C-C(X)})$ underlying the ¹⁹F SCS of **4** and **9**, which is not operative in the respective γ -disposed systems (**5** and **10**). Most importantly, it can be seen (Table 6) that the ρ_{χ} value for **3**, as expected, has a sign *opposite* to the other γ -disposed systems which we have attributed (see above) to the possible dominance of the $n_{F}-\sigma_{C-C}-\sigma_{C-X}^{*}$ interaction.

| System | Dependent Variable | Independent Variable | $\rho_F{}^b$ | $\rho_{\chi}{}^{b}$ | c ^c | r ^{2d} |
|--------|-----------------------|-------------------------|--------------|---------------------|----------------|-----------------|
| 3 | ¹⁹ F SCS | $\sigma_{\rm F}$ | 11.563 | | 2.538 | 0.621 |
| | | σ_{χ} | | 16.808 | 2.28 | 0.927 |
| | | σ_F, σ_χ | -1.176 | 17.987 | 2.34 | 0.929 |
| 4 | ¹⁹ F SCS | σ_{F} | -16.233 | | 0.432 | 0.687 |
| | | σ_{χ} | | -22.914 | 0.684 | 0.967 |
| | | σ_F, σ_χ | -0.018 | -22.896 | 0.685 | 0.967 |
| 5 | ¹⁹ F SCS | σ_{F} | -17.334 | | 4.456 | 0.674 |
| | | σ_{χ} | | -24.602 | -4.166 | 0.959 |
| | | σ_F, σ_χ | 0.307 | -24.910 | -4.181 | 0.951 |
| 8 | ¹⁹ F SCS | σ_{F} | -9.435 | | 0.537 | 0.820 |
| | | σ_{χ} | | -11.464 | 0.389 | 0.856 |
| | | σ_F, σ_χ | -4.534 | -6.921 | 0.614 | 0.911 |
| 9 | ¹⁹ F SCS | $\sigma_{\rm F}$ | -12.241 | | 2.415 | 0.738 |
| | | σ_{χ} | | -16.425 | 2.469 | 0.938 |
| | | σ_F, σ_χ | -2.097 | -14.324 | 2.573 | 0.945 |
| 10 | ¹⁹ F SCS | σ_{F} | -13.051 | | -2.845 | 0.669 |
| | | σ_{χ} | | -18.310 | -2.659 | 0.931 |
| | | σ_F, σ_χ | -0.277 | -18.037 | -2.646 | 0.931 |

Table 6. Regression statistics^a for calculated ¹⁹F SCS versus polar substituent parameters for **3** - **5**, **8** - **10**

^aNumber of data points in all correlations, n = 13. ^bRegression coefficients for individual terms. ^cIntercept. ^dMultiple correlation coefficient squared.

By means of regression analysis we explored the relationship between the calculated ¹⁹F SCS of the γ -disposed systems (3-5 and 8-10) and the most pertinent NBO-derived molecular parameters (fluorine natural charge (Q_n) , occupation numbers of the fluorine lone pairs (n_F) , and occupancy of the C-F antibonding orbital ($\sigma_{C-F}^*(occup)$) (see Table 12 in the Supporting Information). The occupancy of the C-F bonding orbital (σ_{C-F} (occup)) is essentially invariant to changes of the substituent, hence, it was not included in the analysis. A summary of the regression parameters are presented in Table 7. Before interpreting these results it should be borne in mind that there is a degree of interdependence of the molecular parameters that makes outcomes somewhat inconclusive. Nevertheless, it can be seen that most of the fits are extremely poor. This should not be too surprising since none of these parameters corresponds exclusively to a particular transmission mechanism. Exceptions are the fits for the ¹⁹F SCS of 4, 5, 8, 9 and 10 *versus* $\sigma_{CF}^*(occup)$ which clearly indicate linear trends. Multiple regression analysis of these shifts against $\sigma_{CF}^*(\text{occup})$ and $n_F(\text{or } Q_n)$ did not improve the precision of fits(smaller F values). Most noticeably, the corresponding correlation for $3(SCS versus \sigma_{CF}^*(occup))$ indicates no sensible relationship at all. This was somewhat anticipated from the discussion above. The best of these very poor correlations is the regression of the ¹⁹F SCS versus n_F. However, if the strongest π -electron donors (F, HO, NH₂ and CH₃) are excluded from the data set for the correlation between the ¹⁹F SCS of **3** and n_F , the precision of fit dramatically improves ($r^2 = 0.925$) and F = 85.986). Clearly, this good linear relationship offers strong support for the idea expressed above that the ¹⁹F SCS for most of the substituents in **3** are largely manifestations of the coupling of n_F and σ_{C-X} * via the intervening σ_{C-C} ($n_F-\sigma_{C-C}-\sigma_{C-X}$ *), perturbation of n_F being dominant rather than the occupancy of σ_{CF}^* . The latter parameter is clearly important for π electron donors (F, HO, NH₂ and CH₃) in **3** which can engage in a dominant n_X - σ_{C-C} - σ_{C-F} * interaction. Strong support for this latter interaction in the γ -disposed systems with a W arrangement of the intervening bonds between F and X, comes from the calculated ¹⁹F SCS of O⁻ and NH⁻ in 3, 4, 8 and 9 compared to those of the appropriate neutral congeners, OH or NH₂ .These calculations are listed in Table 8 together with the values for the latter substituents (see Table 5) in order to facilitate comparison. Note the pronounced downfield shifts induced by these powerful π -electron donors compared to the neutral congeners. This signifies the expected response to enhanced electron delocalization into the antibonding MO of the C-F bond (σ_{CF}^*) due to the increased $n_X-\sigma_{C-C}-\sigma_{C-F}^*$ interaction (see $\sigma_{CF}^*(occup)$ values in Table 12 in the Supporting information).

Finally, it is of interest to note that the electronic effect of the carbonyl group as monitored by the fluorine probe indicates that this group is more electron-withdrawing in the 2,6-disposition(**11**, ¹⁹F SCS(ppm)= -14.45(cyclo-C₆H₁₂), -15.12(CDCl₃); calculated ¹⁹F SCS (ppm)= -12.34) compared to the 2,5-disposition(**12**, ¹⁹F SCS(ppm)= -2.29(cyclo-C₆H₁₂), -3.14(CDCl₃);

| System | Dependent | Independent | r ^{2d} | F ^e |
|--------|---------------------|--------------------------|-----------------|----------------|
| | variable | variable | | |
| 3 | ¹⁹ F SCS | n _F | 0.589 | 15.796 |
| | | Qn | 0.519 | 11.883 |
| | | $\sigma_{CF}^{*}(occup)$ | 0.282 | 4.324 |
| 4 | ¹⁹ F SCS | n _F | 0.386 | 6.924 |
| | | Qn | 0.726 | 29.093 |
| | | $\sigma_{CF}^{*}(occup)$ | 0.834 | 55.085 |
| 5 | ¹⁹ F SCS | n _F | 0.119 | 1.481 |
| | | Qn | 0.516 | 11.734 |
| | | $\sigma_{CF}^{*}(occup)$ | 0.795 | 42.781 |
| 8 | ¹⁹ F SCS | n _F | 0.050 | 0.522 |
| | | Qn | 0.792 | 38.039 |
| | | $\sigma_{CF}^{*}(occup)$ | 0.906 | 43.572 |
| 9 | ¹⁹ F SCS | n _F | 0.485 | 10.371 |
| | | Qn | 0.724 | 28.925 |
| | | $\sigma_{CF}^{*}(occup)$ | 0.842 | 58.574 |
| 10 | ¹⁹ F SCS | n _F | 0.011 | 0.121 |
| | | Qn | 0.476 | 10.006 |
| | | $\sigma_{CF}^{*}(occup)$ | 0.754 | 33.694 |

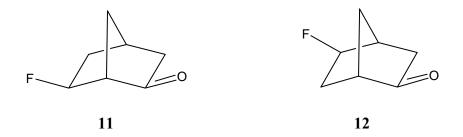
Table 7. Regression statistics^a for calculated ¹⁹F SCS *versus* calculated molecular parameters^{a-c} for 3, 4, 5, 8 - 10

 ${}^{a}n_{F}$ = average occupation numbers of the fluorine lone pairs. ${}^{b}Q_{n}$ = fluorine natural charge. ${}^{c}\sigma_{CF}^{*}$ = occupancy of the C-F antibonding orbital. d Multiplecorrelation coefficient squared. ${}^{e}F$ -test of variance for overall correlation.

| X | 3 | 4 | 8 | 9 |
|----------------------------|-------|--------|-------|-------|
| Н | 0.00 | 0.00 | 0.00 | 0.00 |
| HO ^a | 12.12 | -10.89 | -2.81 | -4.00 |
| 0- | 26.10 | -4.51 | 13.58 | 3.64 |
| $\mathrm{NH_2}^\mathrm{a}$ | 8.66 | -6.08 | -3.78 | -2.72 |
| NH | 14.35 | 4.59 | 12.47 | 1.38 |

Table 8. Calculated ¹⁹F SCS of O⁻ and NH⁻ for systems 3-4 and 8-9

^a Calculated SCS values taken from Table 5. calculated ¹⁹F SCS(ppm)= -2.28).¹⁸



This result reflects the dominant influence of hyperconjugation involving σ_{CF}^* and the C1-C2(C=O) bonding orbital ($\sigma_{CF}^*-\sigma_{C-C(C=O)}$) over the possible $n_O-\sigma_{C-C}-\sigma_{C-F}^*$ resonance interaction. By contrast, in substituted 2-norbornyl cations the carbonyl group appears to have an electron donor influence from the 6- position compared to the 5-position¹³. The result highlights that electron-donating resonance interactions are more pronounced in electron deficient species such as carbocations than in the neutral ground state as a result of high electron demand.

Conclusions

The results of this model system study coupled with a DFT-GIAO and DFT-NBO analysis reinforce the view that the dominant factor governing the electronic perturbation of the ¹⁹F chemical shifts of alkyl fluorides is the electron population of the C-F antibonding orbital $[\sigma_{CF}^*(\text{occup})]$. However, in an exceptional case, namely, 4-substituted(X)bicyclo[2.2.1]hept-1-yl fluorides(3), the electronically induced shift perturbations appear to reflect primarily changes in π -electron density(n_F). This insight provides an explanation for the diametrically *opposite* signs of the ¹⁹F SCS for the latter system compared to those for all other model alkyl fluorides.

Acknowledgments

We are grateful to the Australian Research Council for partial financial support of this work.

Supporting Information Available

General methods, instrumentation, and parameters for spectral measurements; details of the synthesis of mixtures of substituted norbornyl fluorides (4, 5, 6, and 7); ¹³C NMR chemical shifts(observed and calculated) for 3, 4, 5, 6, and 7 as well as the observed SCS of *exo-* and *endo-*2-substituted (X) norbornanes; NBO molecular parameters (fluorine natural charges(Q_n), electron occupancies on fluorine of lone pairs(n_F), and occupation number of the C-F antibonding orbital(σ_{CF}^*)) for 3, 4, 8, 9, and 10.

References and Notes

- (a) Adcock, W.; Abeywickrema, A. N. Tetrahedron Lett. 1979, 20, 1809. (b) Adcock, W.; Abeywickrema, A. N. J. Org. Chem. 1982, 47, 2945. (c) Adcock, W.; Abeywickrema, A. N. J. Org. Chem. 1982, 47, 2957. (d) Adcock, W.; Abeywickrema, A. N.; Kok G. B. J. Org. Chem. 1984, 49, 1387. (e) Adcock, W.; Kok, G. B. J. Org. Chem. 1987, 52, 356. (f) Adcock, W.; Iyer, V. S. J. Org. Chem. 1988, 53, 5259. (g) Adcock, W.; Trout, N. A. J. Org. Chem. 1991, 56, 3229. (h) Adcock, W.; Trout, N. A. Magn. Reson. Chem. 1998, 36, 181. (i) Della, E. W.; Head, N. J. J. Org. Chem. 1995, 60, 5303. (j) Adcock, W.; Krstic, A. R. Magn. Reson. Chem. 2000, 38,115. (k) Adcock, W.; Trout, N. A. Chem. Rev. 1999, 99, 1415 and references cited therein.
- (a) Saika, A.; Slichter, C. P. J. Chem. Phys. 1954, 22, 26. (b) Pople, J. A.; Schneider, W. G.; Bernstein, H. J. High-resolution Nuclear Magnetic Resonance; McGraw-Hill Book Company, Inc: New York, 1959; Ch. 7 and 12. (c) Emsley, J. W.; Feeney, J.; Sutcliffe, L. H. High-resolution Nuclear Magnetic Resonance Spectroscopy. Pergamon Press: Oxford, 1965; Ch. 4.
- (a) Reynolds, W. F.; *Prog. Phys. Org. Chem.* 1983, 14, 165 and references cited therein. (b) Craik, D. J. Annu. Rep. NMR Spectrosc 1983, 15, 1 and references cited therein. (c) Adcock, W.; Kok, G. B. J. Org. Chem. 1985, 50, 1079 and references cited therein. (d) Hansch, C.; Leo, A.; Taft, R. W. Prog. Phys. Org. Chem. 1991, 91, 165 and references cited therein.
- 4. Hehre, W. J.; Taft, R. W.; Topsom, R. D. Prog. Phys. Org. Chem. 1976, 12, 159.
- (a) Bowden, K.; Grubbs, E. J. *Chem. Soc. Rev.* 1996, 25, 171 and references cited therein. (b) Charton, M. *J.Phys.Org.Chem.* 1999, *12*, 275 and references cited therein. (c) Ponec, R.; Damme, S. V. *J.Phys.Org.Chem.* 2007, *20*, 662 and references cited therein.
- (a) Adcock, W.; Lunsmann, D.; Peralta, J. E.; Contreras, R. H. Magn. Reson. Chem. 1999, 37, 167.
 (b) Adcock, W.; Peralta, J. E.; Contreras, R. H. Magn. Reson. Chem. 2003, 41, 503.
- (a) Adcock, W.; Graton, J.; Laurence, C.; Luçon, M.; Trout, N. A. J. Phys. Org. Chem. 2005, 18, 227. (b) Adcock, W.; Trout, N. A. J. Phys. Org. Chem. 2007, 20, 791. (c) Adcock, W.; Trout, N. A. J. Phys. Org. Chem. 2008, 21, 68.
- 8. Adcock, W.; Abeywickrema, A. N. J. Org. Chem. 1982, 47, 2951.
- (a) Olah, G. A.; Nojima, M.; Kerekes, I. Synthesis 1973, 786. (b) Olah, G. A.; Welch, J. T.; Vankar, Y. D.; Nojima, M.; Kerekes, I.; Olah, J. A. J. Org. Chem. 1979, 44, 3872.
- Frisch, M. J.; Trucks, G. W.; Schlegel, H. B.; Scuseria, G. E.; Robb, M. A.; Cheeseman, J. R.; Zakrzewski, V. G.; Montgomery, Jr. J. A.; Stratmann, R. E.; Burant, J. C.; Dapprich, S.;

Millam, J. M.; Daniels, A. D.; Kudin, K. N.; Strain, M. C.; Farkas, O.; Tomasi, J.; Barone, V.; Cossi, M.; Cammi, R.; Mennucci, B.; Pomelli, C.; Adamo, C.; Clifford, S.; Ochterski, J.; Petersson, G. A.; Ayala, P. Y.; Cui, Q.; Morokuma, K.; Malick, D. K.; Rabuck, A. D.; Raghavachari, K.; Foresman, J. B.; Cioslowski, J.; Ortiz, J. V.; Baboul, A. G.; Stefanov, B. B.; Liu, G.; Liashenko, A.; Piskorz, P.; Komaromi, I.; Gomperts, R.; Martin, R. L.; Fox, D. J.; Keith, T.; Al-Laham, M. A.; Peng, C. Y.; Nanayakkara, A.; Challacombe, M.; Gill, P. M. W.; Johnson, B.; Chen, W.; Wong, M. W.; Andres, J. L.; Gonzalez, C.; Head-Gordon, M.; Replogle, E. S.; Pople, J. A. Gaussian 98, Revision A.9; Gaussian: Pittsburgh, PA, 1998.

- 11. (a) Reed, A. E.; Curtis, L. A.; Weinhold, F. *Chem. Rev.* 1988, 88, 899. (b) Weinhold, F. In *Encyclopedia of Computational Chemistry*, Vol. 3, Schleyer, P. v. R., Ed., Wiley: New York, 1998, 1792. (c) Glendening, E. D.; Reed, A. E.; Carpenter, J. E.; Weinhold, F. NBO Version 3.1.
- 12. Stohrer, W. D.; Hoffmann, R. J. J. Am. Chem. Soc. 1972, 94, 779 and references cited therein.
- 13. (a) This extended hyperconjugation is related to the homohyperconjugative interaction, $n_0-\sigma_{C1-C6} p_{C(2)}$, proposed by Vogel et al.^{13b} to account for the apparent electron donating influence of the carbonyl group in 6-oxo-substituted 2-norbornyl cations. (b) Carrupt, P-A.; Vogel, P. *Tetrahedron Lett.* **1984**, *25*, 2879. (c) Carrupt, P-A.; Vogel, P. *Helv. Chim. Acta.* **1989**, 72, 1008 and references cited therein.
- 14. Miyajima, G.; Akiyama, H.; Nishimoto, K. Org. Magn. Reson. 1972, 4, 811.
- 15. Duddeck, H.; Islam, Md. R. Tetrahedron 1981, 37, 1193 and references cited therein.
- 16. Alabugin, I. V.; Zeidan, T. A. J. Am. Chem. Soc. 2002, 124, 3175 and references cited therein.
- 17. (a) Such interactions are akin to the through-bond effects considered responsible for facile fragmentation in the solvolysis reactions of 2^{eq},4^{eq}-disubstituted adamantanes^b and exo-, exo-2,6- disubstituted norbornanes^c bearing strong π-electron donors. Furthermore, the latter systems react 1261 to 40 times faster than calculated on the basis of their σ_i^q values as a result of resonance effects, n_X- σ_{C1-C6} p_{C(2)}, stabilizing the transition state. (b) Sasaki, T.; Eguchi, S.; Toru, T. *J. Org. Chem.* 1971, *36*, 3460. (c) Fischer, W.; Grob, C.A.; Hanreich, R.; von Sprecher, G.; Waldner, A. *Helv. Chim. Acta.* 1981, *64*, 2298.
- 18. It is noteworthy that there is good agreement between the observed in cyclo-C₆H₁₂ and the calculated values. Thus, confidence can be placed in the optimized geometries of both **11** and **12** at the B3LYP/6-31+G* level of theory. Consequently, it is pertinent to note that the geometry at the carbon center bearing the fluorine probe is identical for both systems except for the C₁-C₆(1.545Å, **10**) and C₄-C₅(1.536Å, **11**) bonds. Further, the C₁- C₂O bond in **11**(1.530Å) is also significantly longer than the corresponding bond in **12**(1.520Å). These relative bond lengths suggest extended hyperconjugative interactions, n_O- σ_{C-C} - σ_{C-F} * and n_F- σ_{C-C} - σ_{C-O} *, in the former but not the latter system. However, the relative ¹⁹F SCS clearly indicate that these influences are swamped by hyperconjugation involving σ_{CF} * and the C1-C2(C=O) bonding orbital, σ_{CF} *- $\sigma_{C-C(C=O)}$.