Application of dry-state adsorption condition (DSAC) Pauson-Khand cyclization for the synthesis of perhydrocyclopenta[c]pyrroles

Marko D. Mihovilovic*, Christian Adelwöhrer, and Peter Stanetty

Institute of Organic Chemistry, Vienna University of Technology, Getreidemarkt 9/154, A-1060 Vienna, Austria E-mail: <u>mmihovil@pop.tuwien.ac.at</u>

> Dedicated to Prof. Fritz Sauter on the occasion of his 70th birthday (received 15 Nov 00; accepted 28 Oct 01; published on the web 05 Nov 01)

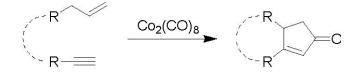
Abstract

A simplified protocol of dry-state adsorption condition (DSAC) Pauson-Khand cyclizations for the preparation of the title compounds and the synthesis of a variety of perhydro-cyclopenta[c]pyrrolones, are reported. In one case the formation of a monocyclic compound was observed in varying amounts depending on the reaction atmosphere.

Keywords: Pauson-Khand cyclization, dry state adsorption conditions, solid phase; perhydrocyclopenta[*c*]pyrroles, dicobalt octacarbonyl

Introduction

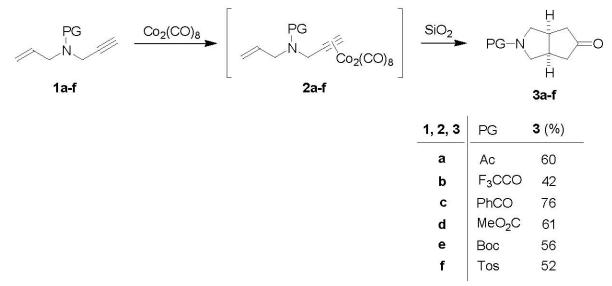
The Pauson-Khand reaction represents one of the most important methods for the formation of five-membered ring systems. In a formal [2+2+1] cycloaddition a transition metal – in most cases $Co_2(CO)_8$ – forms a complex with an alkyne which subsequently reacts with an alkene component with concomitant CO insertion (Scheme 1). The final reductive elimination of the metal results in an enone moiety. Though direct mechanistic evidence is lacking beyond the alkyne-complexation a hypothesis has been inferred from observations of the regio- and stereochemistry in a large number of examples.¹



Scheme 1

From the synthetic point of view it is relevant that generally the intramolecular version of the Pauson-Khand cyclization gives better results than the intermolecular. However, in the case of an intramolecular reaction it is necessary to use equimolar amounts of the metal carbonyl while for an intermolecular cyclization catalytic quantities are sufficient.

In the course of our investigations in the field of whole-cell mediated Baeyer-Villiger oxidation² we became interested in bicyclic structures of type 3 (Scheme 2).



Scheme 2

An interesting approach to this class of compounds was initially reported by Pauson *et al.*³ and later by Becker and coworkers⁴ applying dry-state adsorption conditions (DSAC). In the case of *N*-protected nitrogen precursors DSAC Pauson-Khand cyclization gives predominately saturated bicyclic products. This modified DSAC protocol for the cobalt catalyzed reaction was first investigated in detailed studies by Smit *et al.*⁵ and the outcome of the cyclization is highly dependent on the reaction atmosphere applied. DSAC offers in some cases the advantage to decrease reaction times and/or induction temperatures compared to standard thermal Pauson-Khand reactions.⁶

Results and Discussion

In order to simplify the protocol for DSAC Pauson-Khand transformation we optimized the route to a number of novel as well as known cyclopenta[c]pyrrol-5-ones **3a-f**. The starting materials for the cyclization were prepared according to standard literature procedures³ utilizing *N*-allyl-*N*-(2-propynyl)amine⁷ and the corresponding acid halide or anhydride.

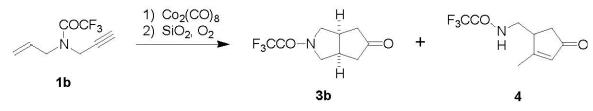
The metal complex **2a-f** was formed in ethereal solution with evolution of CO. In contrast to earlier reports we did not find it necessary to isolate the cobalt complex *via* chromatography but

rather used the crude material for the cyclization. This reduces the handling of highly toxic cobalt compounds to a minimum, thus improving laboratory safety significantly, and in addition, the time efficiency of the process is increased. We used the ethereal solution of the complex formation directly and adsorbed it onto the surface of a solid phase (silica gel). Sufficient homogeneous distribution of the complex **2a-f** on the solid phase was achieved by rotation of a baffled flask with the suspension on a rotary evaporator while stripping off the solvent.

Subsequently, raising the water bath temperature to 70 °C induced the cyclization. A change of color from rusty-red to deep blue can be used to monitor the reaction progress.

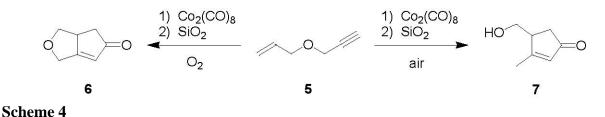
The isolated yields of products **3a-f** (Scheme 2) obtained *via* this simplified one-pot procedure are in the range of 42-76% and slightly exceeding or at least comparable to those reported in the literature (41-66% overall for two steps).^{3,4} In this procedure the cobalt-complex intermediate was not purified prior to the cyclization posing no problem for the isolation of products **3a-f**. When the reaction was carried out in a nitrogen atmosphere exclusive formation of the perhydro compounds **3** was observed consistent with previous results.^{3,4} Efficient work-up of the solid phase reaction included elution of the crude material followed by chromatographic purification. Dilute conditions have to be maintained to ensure optimized conversion and yield for the cyclization step. Best results were obtained with approximately 10 g of commercially available silica gel per mmol of substrate.

In the case of trifluoroacetamide **1b** strict exclusion of oxygen was crucial for a successful cyclization. Otherwise the monocyclic ketone **4** was obtained as a by-product. The amount of **4** isolated increased with higher concentrations of oxygen.



Scheme 3

Such an influence of the hetero atom on the reaction pathway of nitrogen precursors in a DSAC Pauson-Khand cyclization has not been reported before. However, Smit and coworkers observed a reversed behavior of the precursors to the corresponding cyclopenta[c]furanone system:⁵ Enyne ethers of type **5** formed bicyclic compounds **6** when the reaction was carried out in oxygen atmosphere while conversion in air gave monocyclic products **7**.



Additional studies to further elucidate the profound influence of the atmosphere on the reaction pathway as well as the mechanism for the formation of perhydro nitrogen heterocycles of type 3 under DSAC are presently under way in this laboratory.

Experimental Section

General Procedures. Unless otherwise noted, chemicals were purchased from commercial suppliers and used without further purification. All solvents were distilled prior to use. Petroleum ether (PE) refers to the fraction of boiling range 40–60 °C. Elemental analyses of novel compounds were carried out in the Microanalytical Laboratory, University of Vienna. The NMR-spectra were recorded in CDCl₃ solutions on a Bruker AC 200 (200 MHz) spectrometer, chemical shifts are reported in ppm using TMS as internal standard.

One-pot DSAC Pauson-Khand cyclization of amides 1 and formation of ketones 3. General procedure

A 10% solution of precursor 1 (1 equiv.) in dry diethyl ether was added drop-wise to a stirred solution of $Co_2(CO)_8$ (1 equiv.) in dry diethyl ether in a nitrogen atmosphere over a period of 20 min. Stirring was continued for 2 h, then the brown complex 2 was diluted with dry diethyl ether and transferred to a baffled round bottom flask. To this solution silica gel (approx. 10 g per mmol of 1) was added, and the solvent was stripped off *in vacuo* on a rotary evaporator. After a nitrogen atmosphere had been established in the evaporator the water bath temperature was raised to 70 °C to induce cyclization, and the color of the reaction mixture slowly turned blue. The rotation of the flask was continued at this temperature for 3 h, and subsequently, the product adsorbed on the silica gel was eluted on a chromatography column followed by purification *via* flash chromatography.

cis-2-Acetylperhydrocyclopenta[*c*]pyrrol-5-one (3a). Compound 3a was prepared according to the general procedure starting from *N*-allyl-*N*-(2-propynyl)acetamide (1a) (544 mg, 4.08 mmol). The cobalt residue was removed by flash chromatography (MeOH/PE/CH₂Cl₂ 1:5:4). The crude product was purified by flash column chromatography (PE/EtOAc 1:1) to yield $3a^{3,4a}$ (410 mg, 60%) as orange oil. ¹H NMR (CDCl₃): δ 2.05 (s, 3H), 2.18 (dd, *J* = 6.5 Hz, *J* = 20Hz, 1H), 2.54 (dd, *J* = 6.5Hz, *J* = 20Hz, 1H), 2.92–3.20 (m, 2H), 3.30-3.46 (m, 2H), 3.73–3.89 (m, 2H). ¹³C NMR (CDCl₃): δ 22.1 (q), 37.7 (d), 39.4 (d), 41.8 (t), 41.9 (t), 50.0 (t) 51.7 (t), 169.1 (s), 216.7 (s).

cis-2-Trifluoroacetylperhydrocyclopenta[*c*]pyrrol-5-one (3b). Conversion according to the general procedure with *N*-allyl-*N*-(2-propynyl)trifluoroacetamide (1b) (760 mg, 3.98 mmol) followed by removal of the cobalt-residue *via* chromatography (MeOH/PE/CH₂Cl₂ 1:5:4). Subsequent purification by flash chromatography (PE/EtOAc 1:1) gave 3b (400 mg, 42%) as yellow oil. ¹H NMR (CDCl₃): δ 1.94–2.30 (m, 1H), 2.53 (dd, *J* = 6.5 Hz, *J* = 20 Hz, 1H), 2.86-3.20 (m, 2H), 3.41–3.61 (m, 2H), 3.77–4.08 (m, 2H). ¹³C NMR(CDCl₃): δ 36.9 (d), 39.9 (d),

41.5 (t), 42.0 (t), 50.8 (t), 52.0 (t), 116.1 (q, $J_{C,F} = 288$ Hz), 155.8 (q, $J_{C,F} = 37$ Hz), 215.8 (s). Anal. calcd. for C₉H₁₀NO₂F₃ (221.2): C, 48.87; H, 4.56; N 6.33. Found: C, 48.51; H, 4.33; N, 6.10.

cis-2-Benzoylperhydrocyclopenta[*c*]pyrrol-5-one (3c). *N*-Allyl-*N*-(2-propynyl) benzamide (1c) (1.08 g, 5.42 mmol) was reacted with Co₂(CO)₈ as described above. The cobalt-residue was removed by chromatography (MeOH/PE/CH₂Cl₂ 1:5:4), and the crude product was purified by flash chromatography (PE/EtOAc 1:1) to give $3c^{3,4a}$ (0.95 g, 76%) as beige oil. ¹H NMR (CDCl₃): δ 2.20 (dd, J = 6.5 Hz, J = 20 Hz, 1H), 2.43 (dd, J = 6.5 Hz, J = 20Hz, 1H), 2.89 (m, 2H), 3.41 (dd, J = 6.5 Hz, J = 20Hz, 2H), 3.80 (dd, J = 6.5Hz, J = 20Hz, 2H), 7.36 (m, 5H). ¹³C NMR (CDCl₃): δ 37.8 (d), 39.8 (d), 41.6 (t), 42.3 (t), 50.9 (t), 53.8 (t), 126.9 (d), 128.2 (d), 130.0 (d), 136.3 (s), 169.9 (s), 216.9 (s).

cis-Methyl perhydro-5-oxocyclopenta[*c*]pyrrole-2-carboxylate (3d). Methyl *N*-allyl-*N*-(2-propynyl)carbamate (1d) (1.36 g, 8.88 mmol) was converted according to the above procedure. The cobalt residue was removed by flash chromatography (MeOH/PE/CH₂Cl₂ 1:5:4). The crude product was purified by flash column chromatography (PE/EtOAc 1:1) to obtain 3d (1.00 g, 60%) as orange oil. ¹H NMR (CDCl₃): δ 2.15 (dd, *J* = 3.5 Hz, *J* = 20 Hz, 1H) 2.52 (dd, *J* = 3.5 Hz, *J* = 20Hz, 1H), 2.84–3.05 (m, 2H), 3.19–3.30 (m, 2H), 3.61-3.83 (m, 2H), 3.61–3.83 (s, 3H). ¹³C NMR (CDCl₃): δ 38.0 (d), 38.9 (d), 41.7 (t), 50.1 (t), 50.5 (t), 51.8 (q), 154.8 (s), 216.9 (s). Anal. calcd. for C₉H₁₃NO₃ (183.2): C, 59.00; H, 7.15; N 7.65. Found: C, 58.85; H, 6.99; N, 7.49. *cis*-1,1-Dimethylethyl perhydro-5-oxocyclopenta[*c*]pyrrole-2-carboxylate (3e). Conversion of *tert*-butyl *N*-allyl-*N*-(2-propynyl)carbamate (1e) (1.20 g, 6.14 mmol) followed by separation

of cobalt residues by chromatography (MeOH/PE/CH₂Cl₂ 1:5:4) and purification *via* chromatography (PE/EtOAc 1:1) gave $3e^{4b}$ (0.78 g, 56%) as pink crystals, mp: 69–70 °C (lit.⁴ mp 68-70.5 °C).

cis-Perhydro-2-[(4-methylphenyl)sulfonyl)]cyclopenta[*c*]pyrrol-5-one (3f). Starting material *N*-allyl-*N*-(2-propynyl)-4-methyl-1-benzenesulfonamide (1f) (500 mg, 2.05 mmol) was treated as described above. Cobalt residues were removed by chromatography with methanol followed by purification *via* flash chromatography (PE/EtOAc 1:2) to obtain 3f^{4a} (290 mg, 52%) as beige crystals, mp: 91-93 °C. ¹H NMR (CDCl₃): δ 2.01 (dd, *J* = 6.5Hz, *J* = 20 Hz, 1H), 2.40 (dd, *J* = 6.5 Hz, *J* = 20 Hz, 1H), 2.43 (s, 3H), 2.80-2.95 (m, 2H), 3.10 (dd, *J* = 6.5 Hz, *J* = 20 Hz, 1H), 3.48 (dd, *J* = 6.5 Hz, *J* = 20 Hz, 1H), 7.36 (d, *J* = 9.4 Hz, 2H), 7.70 (d, *J* = 9.4Hz, 2H). ¹³C NMR (CDCl₃): δ 21.5 (q), 38.7 (d), 42.3 (t), 53.2 (t), 127.5 (d), 129.7 (d), 132.8 (s), 143.8 (s), 216.9 (s).

N-(2-Methyl-4-oxo-2-cyclopentenyl)methyltrifluoroacetamide (4). Product 4 was prepared according to the general procedure from *N*-allyl-*N*-(2-propynyl)trifluoroacetamide (1b) (500 mg, 2.38 mmol) in an oxygen atmosphere. Separation of the two compounds formed was performed by application of the chromatographic work-up as described for **3b** to give beside the bicyclic product **3b** (150 mg, 30%) also **4** (30 mg, 5%) as a colorless oil. ¹H NMR (CDCl₃): δ 2.10-2.29 (m, 4H), 2.61 (dd, *J* = 5Hz, *J* = 19.5Hz, 1H), 3.02–3.22 (m, 1H), 3.47–4.08 (m, 2H), 6.02 (s, 1H), 7.18 (broad s, 1H). ¹³C NMR (CDCl₃): δ 17.5 (q), 40.0 (t), 41.2 (t), 43.9 (d), 116.0 (q, *J*_{C,F} =

287Hz), 132.8 (d) 155.4 (q, $J_{C,F} = 37$ Hz), 176.5 (s), 216.3 (s). Anal. calcd. for C₉H₁₀NO₂F₃ (221.2): C, 48.87; H, 4.56; N 6.33. Found: C, 48.60; H, 4.39; N, 6.26.

Acknowledgements

Funding by the *Oesterreichische Nationalbank* (grant no. JF-7619) is gratefully acknowledged. We would like to thank Baxter Immuno Austria for supporting the project.

References

- For comprehensive reviews see: (a) Schore, N.E. *Chem. Rev.* **1988**, 88, 1081. (b) Schore, N. E. *Comprehensive Organic Synthesis* **1991**, Vol.5, p. 1037. (c) Fletcher, A. J.; Christie, S. D. R. *J. Chem. Soc Perkin Trans. I* **2000**, 1657.
- (a) Chen, G.; Kayser, M. M.; Mihovilovic, M. D.; Mrstik, M. E.; Martinez, C. A.; Stewart, J. D. New J. Chem. 1999, 8, 827. (b) Mihovilovic, M. D.; Müller, B.; Kayser, M. M.; Stewart, J. D.; Fröhlich, J.; Stanetty, P.; Spreitzer, H. J. Mol. Catal. B: Enzym. 2001, 11, 349.
- 3. Pauson, P.L.; Brown, S.W. J. Chem. Soc., Perkin Trans 1 1990, 1205.
- (a) Becker, D. P.; Flynn, D. L. *Tetrahedron Lett.* 1993, *34*, 2087. (b) Becker, D. P.; Daniel, P. *Tetrahedron* 1993, *49*, 5047.
- (a) Smit, W. A.; Simonyan, S. O.; Tarasov, V. A.; Mikaelyan, G. S.; Gybin, A. S.; Ibragimov, I. I.; Caple, R.; Froen, D.; Kreager, A. Synthesis 1989, 472. (b) Smit, A; Simonyan, S. O. Tetrahedron Lett. 1986, 27, 1245.
- 6. Belanger, D. B.; O'Mahony, D. J. R.; Livinghouse, T. Tetrahedron Lett. 1998, 39, 7637.
- (a) Vilenchik, Y. M.; Grunina, V. P.; Perova, N. M.; Zayakina, L. P. *Khim. Prom-st., Ser.: Reakt. Osobo Chist. Veshchestva* 1979, 1; *Chem. Abstr.* 1980, 93, 94744. (b) Boger, D. L.; Tarby, C. M.; Myers, P. C. J. Am. Chem. Soc. 1996, 118, 2109.